



Registration for Companies:



1. Click Register from the Login > Select Company > Fill up the Form

REGISTRATION



Company Owner

 Enter your name 



Company name

 Name of your Company 



Domain Email

 Company's Email 



Admin Code

 Code for Admins 

Employee Code

 Code for employees 

Authentication Code

 Code from subscription 

REGISTER

CANCEL

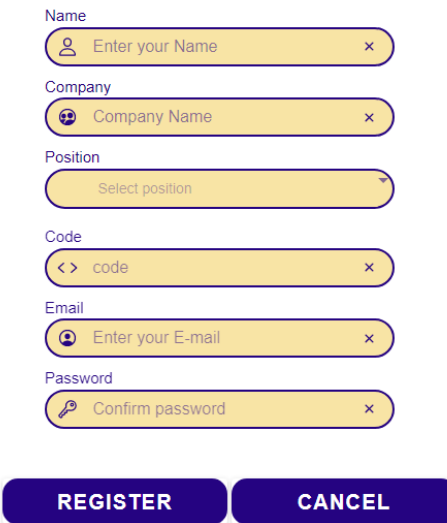
2. Cross Icon and Search Icon can be a guide for proper data input
3. Click Register if you want to confirm

Registration for Users:

1. Click Register from the Login > Select User > Fill up the Form
2. Data validation is strictly implemented. Cross Icon and Search Icon can be a guide for proper data input.

NOTE: For Company Name, the only available are bsu, lipa and mapua.

REGISTRATION



Name

Company

Position

Code

Email

Password

REGISTER **CANCEL**

3. Click Register if you want to confirm.

Logging in as Admin:

1. Input the registered email for admin with its password



E - MOODY

WELCOME!

Please enter your credentials below.

[FORGOT PASSWORD?](#)

[REGISTER](#)

LOGIN

2. Click Login

E-MOODY

ADMINISTRATIVE
VERSION



VIEW USERS DATA

SOCIO-ECONOMICAL

VIEW OTHER
SIGNIFICANT DATA

3. Then admin can freely browse the data that is being stored from the recent and past date

Logging in as Employee:

1. Input the registered email for admin with its password



E - MOODY

WELCOME!

Please enter your credentials below.

[FORGOT PASSWORD?](#)

[REGISTER](#)

LOGIN

2. Users may answer the questionnaires depends on what is being required.

- Begin Mood Tracking – Daily
- Socio Economical Survey – Monthly
- Health Index – Monthly

Date May 24, 2023

May 2023 ▼

< >

S	M	T	W	T	F	S
	1	2	3	4	5	6
7	8	9	10	11	12	13
14	15	16	17	18	19	20
21	22	23	24	25	26	27
28	29	30	31			

SOCIO-ECONOMICAL SURVEY

BEGIN MOOD TRACKING

HEALTH INDEX

3. The survey will not proceed if the system detected that you have already answered the questionnaire. Users may reset their previous answers by holding the button.

4. After resetting the button/After logging in, users may now answer our survey. Note that the questions also has validation wherein it must not be left empty space

5. For Side Menu,

Menu Content

MAIN MENU

ACHIEVEMENTS

ABOUT US

a. Achievements

ACHIEVEMENTS!



FIRST TIMER

REGISTER YOUR FIRST EVER E-MOODY PROGRESS.



I NEED AID

SEEK THROUGH THE SUGGESTIONS TAB FOR THE FIRST TIME.



HEALTHY LIVING

FULFILL A TOTAL OF AT LEAST 60% OF HAPPY CHOICES.



LOYALTY

USE E-MOODY FOR 30 CONSECUTIVE DAYS.



RESPONDENT

SUCCESSFULLY FILL OUT A SOCIO-ECONOMICAL SURVEY.

b. About Us

About Us

emotINC.on IS AN SOFTWARE DEVELOPMENT COMPANY THAT FOCUSES ON PSYCHOLOGICAL AND EMOTIONAL TRACKING APPLICATIONS WITH THE INTENTION OF CORPORATE TRACKING OF EMPLOYEES' PERFORMANCE, AND OTHER BENEFICIAL APP USES SUCH AS MONITORING OF EMOTIONS, ACTIVITIES AND DAILY STATUSES FOR REGULATION, FULFILLMENT, AND PROGRESSION PURPOSES.

FOUNDING MEMBERS



HANNAH

ProjectManager



RON

Programmer



GIOREVH

Designer



DANIELA

Documentation



BRYAN

Documentation



DIANNE

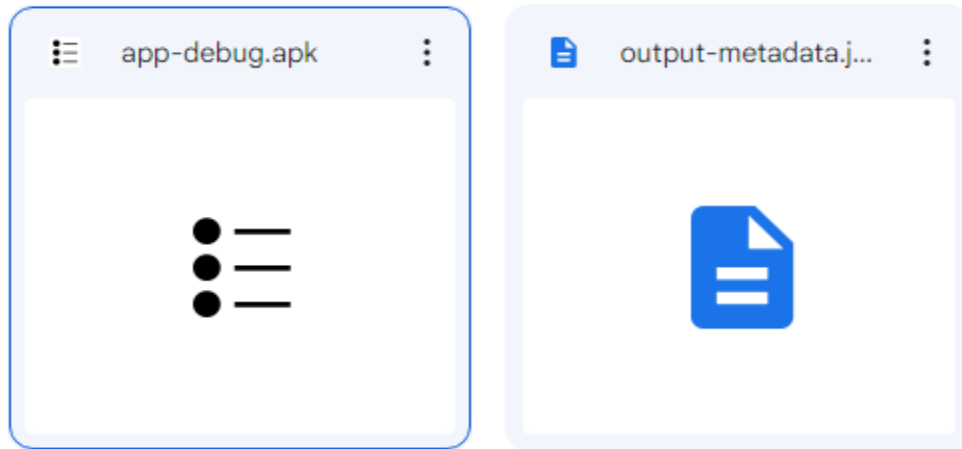
Analyst

MAIN MENU

Installing APK/Accessing Website

For APK:

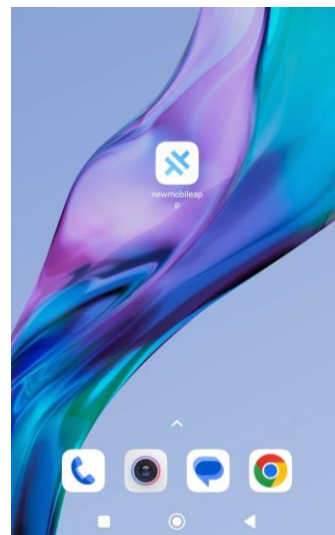
https://drive.google.com/drive/folders/1nWShO6IH4Wf18hI4Y55jwKMH3sVrHEP6?usp=share_link



1. Download Emoodly APK by clicking the app-debug.apk to proceed the installation
2. Result:

WELCOME!
Please enter your credentials below.

[FORGOT PASSWORD?](#) [REGISTER](#)



For Website:

1. Users may access our Website through any browsers by searching in the site 'Emoody.online'

