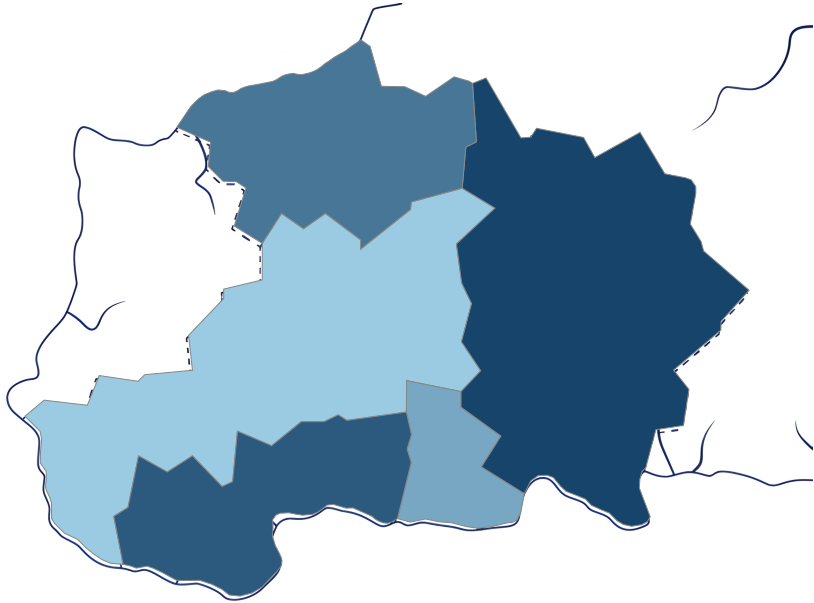
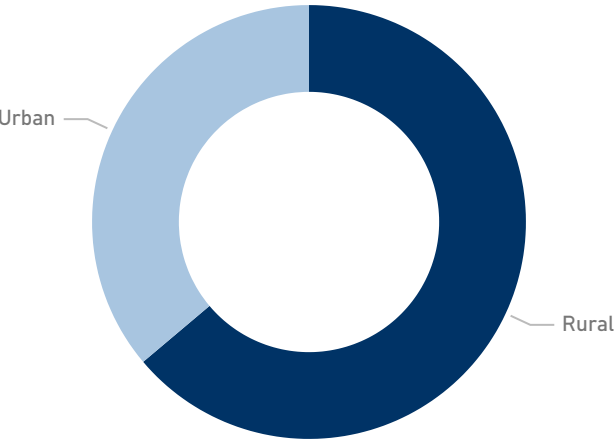


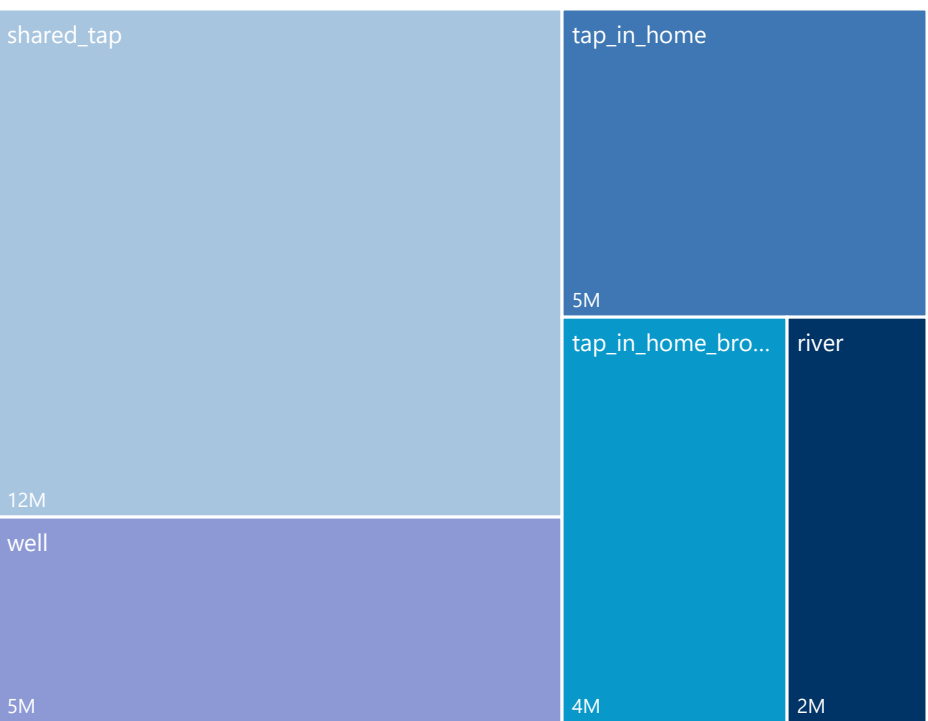
Count of province_name by province_name



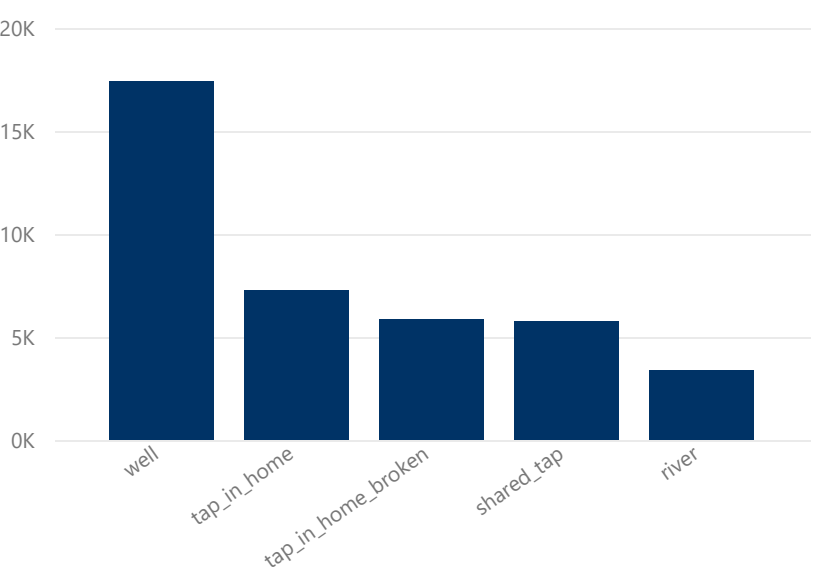
Sum of number_of_people_served by location_type



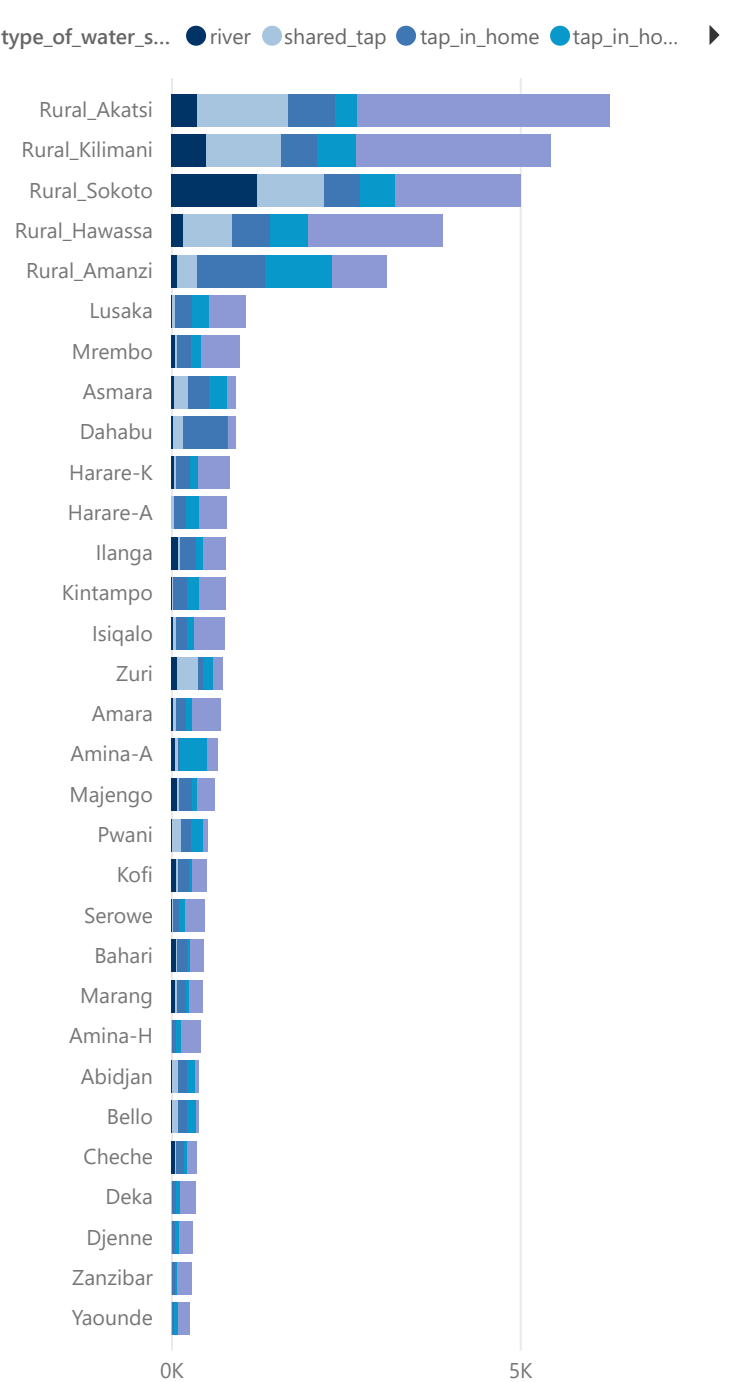
Sum of number_of_people_served by type_of_water_source



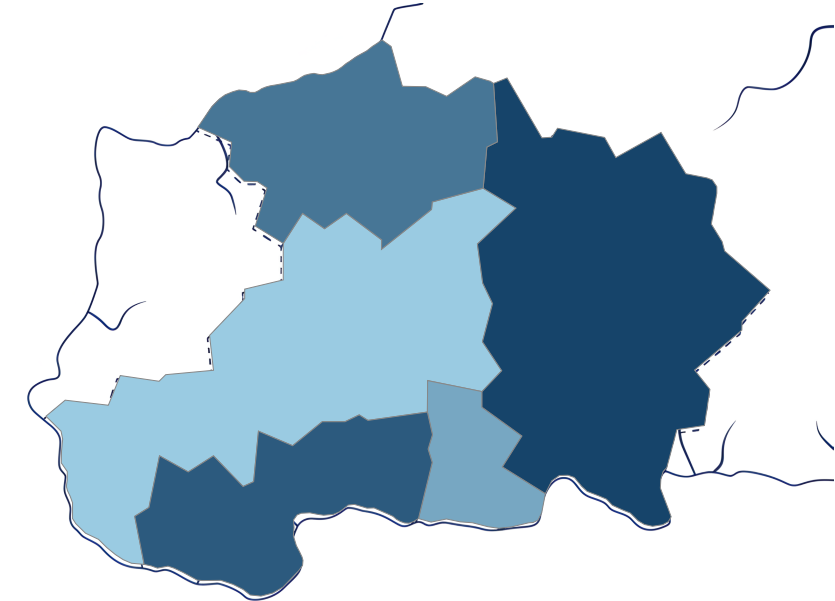
Count of source_id by type_of_water_source



Count of type_of_water_source by town_name and type_of_water_source



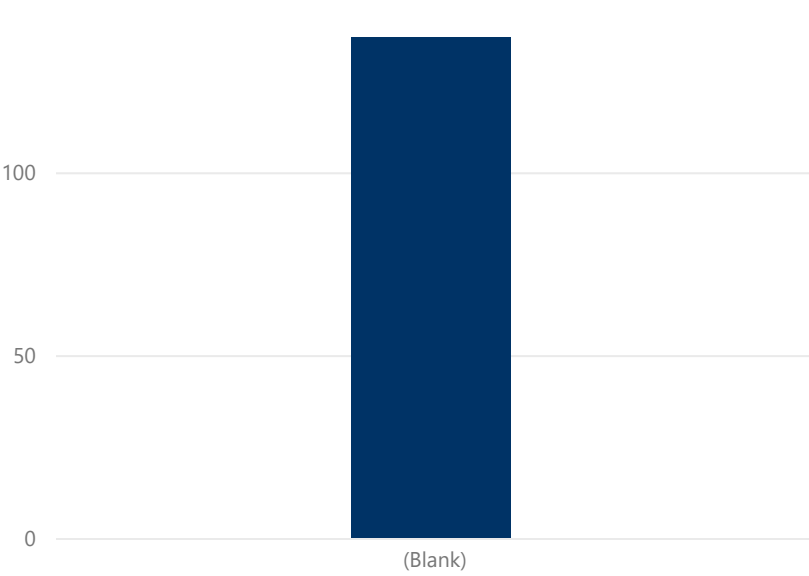
Count of province_name by province_name



Average of time_in_queue by hour_of_day and day_name



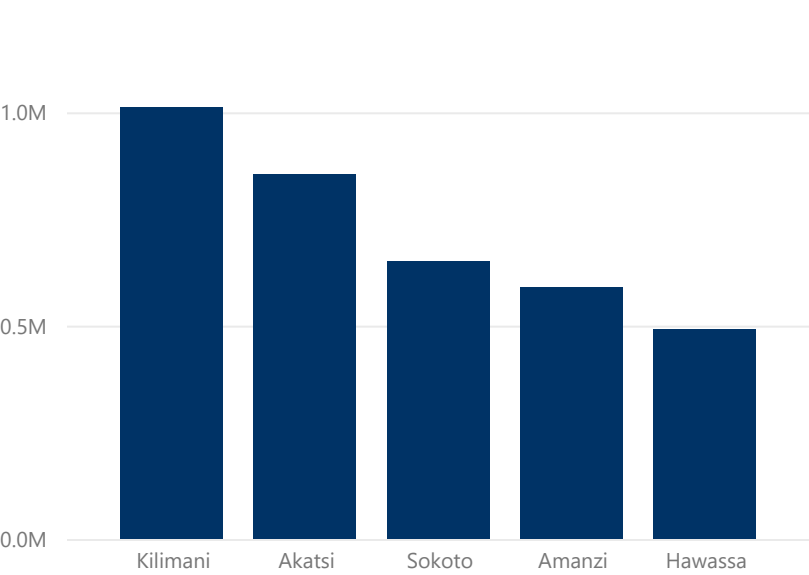
Average of time_in_queue by day_name



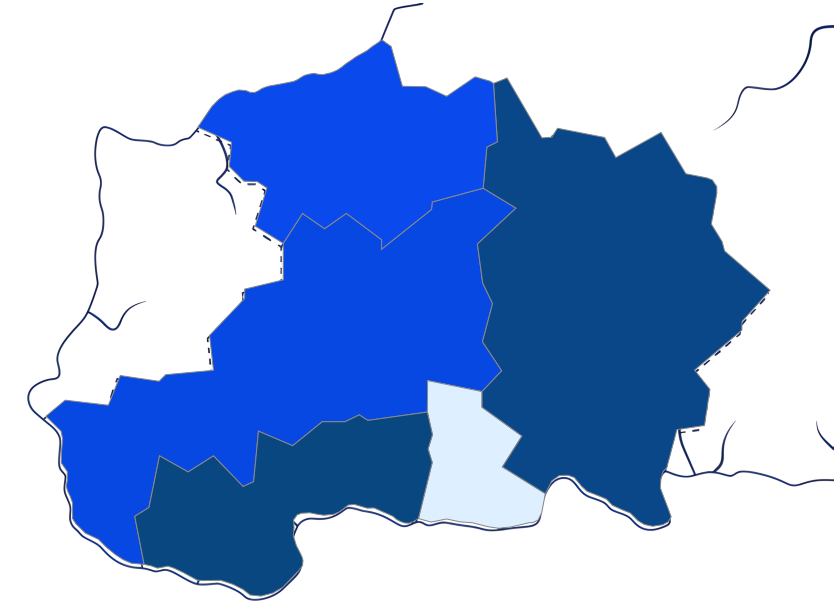
Child, Female and Male



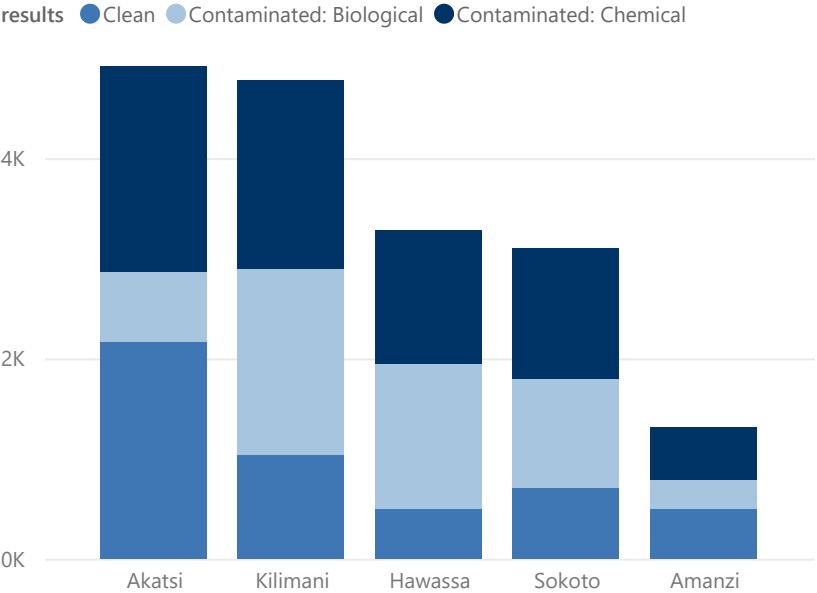
Sum of time_in_queue by province_name



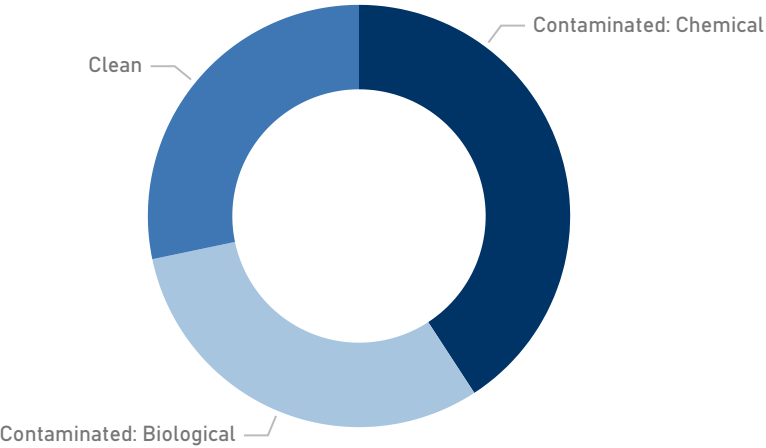
Count of results by province_name



Count of results by province_name and results



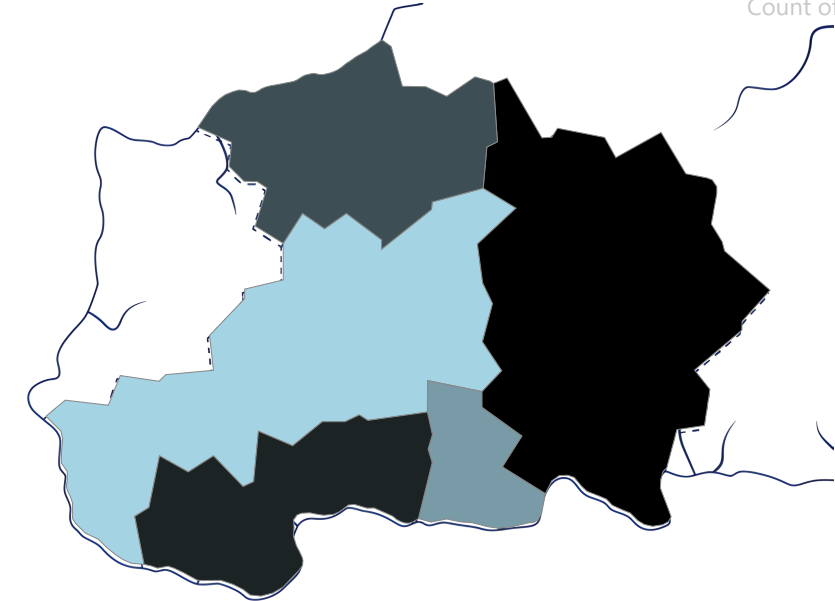
Count of results by results



Count of province_name by province_name

Count of crime_type by crime_type and victim_gender

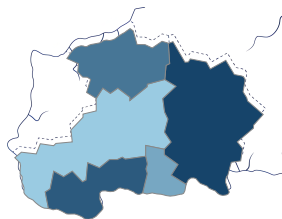
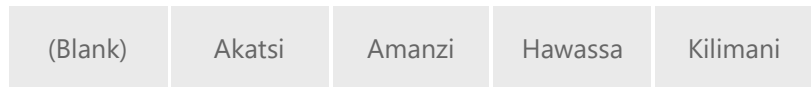
Count of crime_type by province_name and victim_gender



Count of crime_type by victim_gender

Count of crime_type by hour and victim_gender

Count of crime_type by day_name and victim_gender



34%

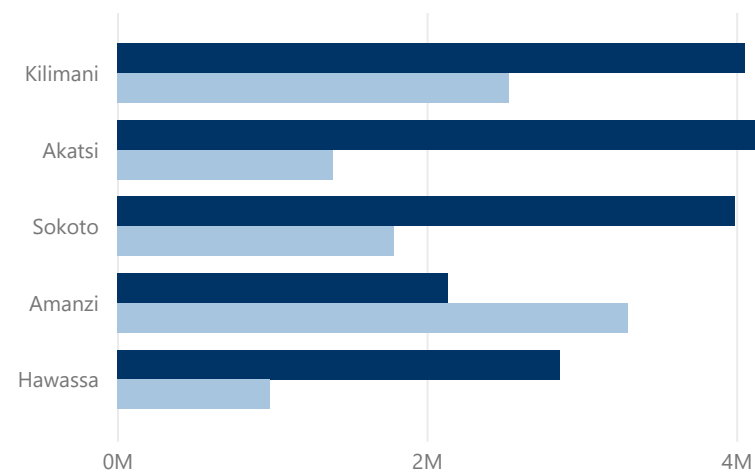
basic_water_level_per...

\$147M

total_improvement_c...

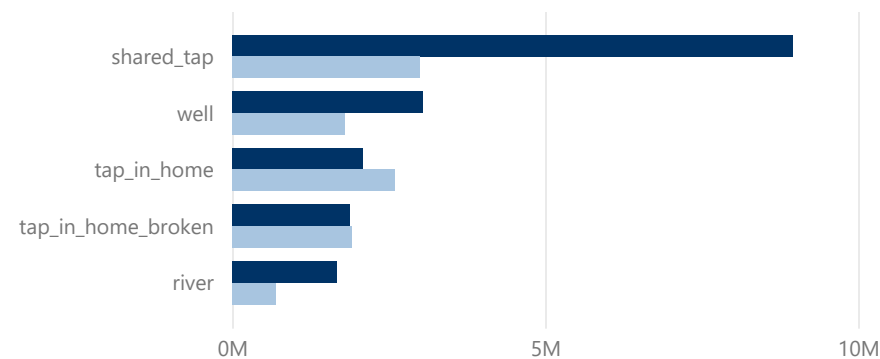
Sum of number_of_people_served by province_name and location_type

location_type Rural Urban

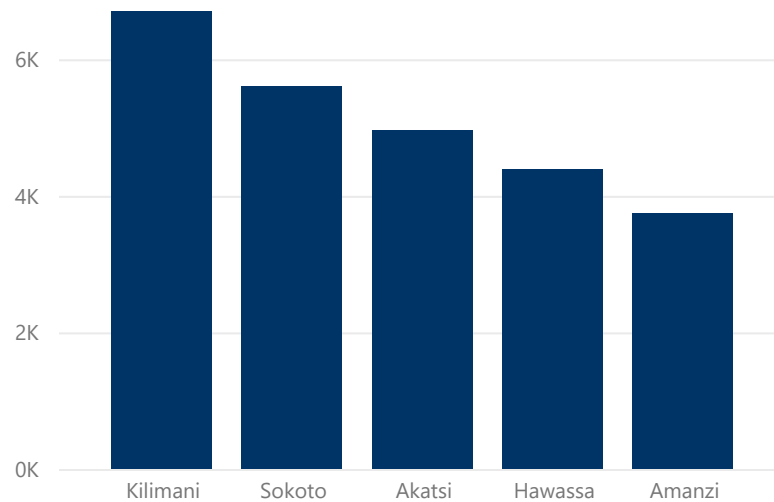


Sum of number_of_people_served by type_of_water_source and location_type

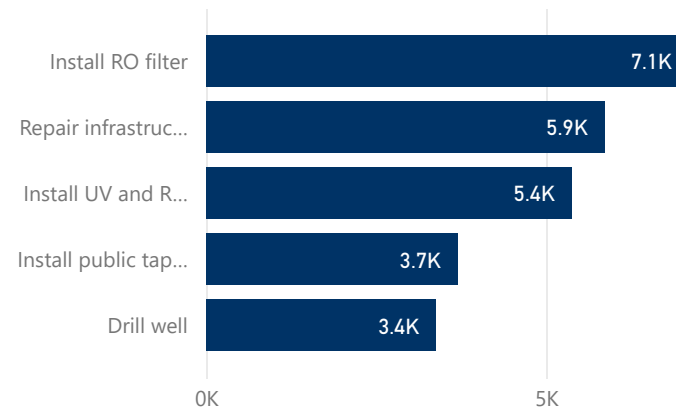
location_type Rural Urban



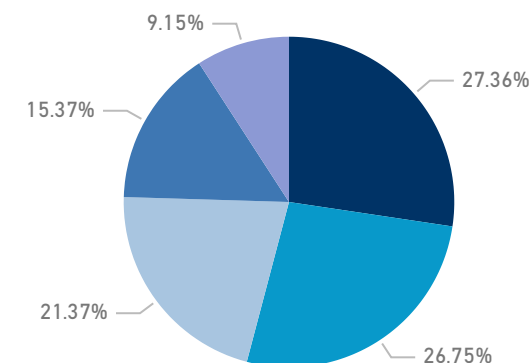
Count of improvement by province_name



Count of aggregated_improvements by aggregated_improvements

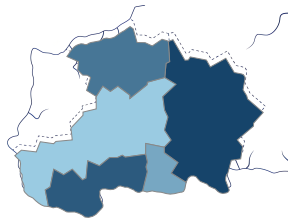
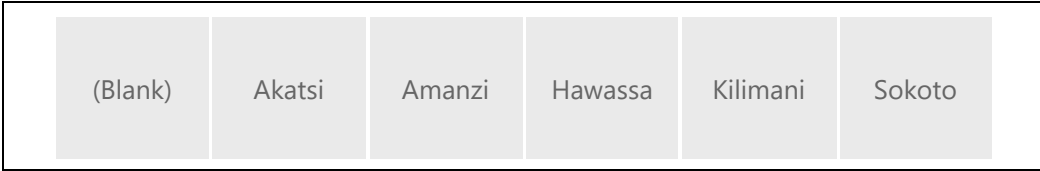


Sum of improvement_cost by province_name



Province Improvement

Province	Qty	Budget
Akatsi	4963	\$31,355,075
Amanzi	3748	\$13,428,275
Hawassa	4384	\$22,553,325
Kilimani	6700	\$39,249,225
Sokoto	5603	\$40,151,475
Total	25398	\$146,737,375

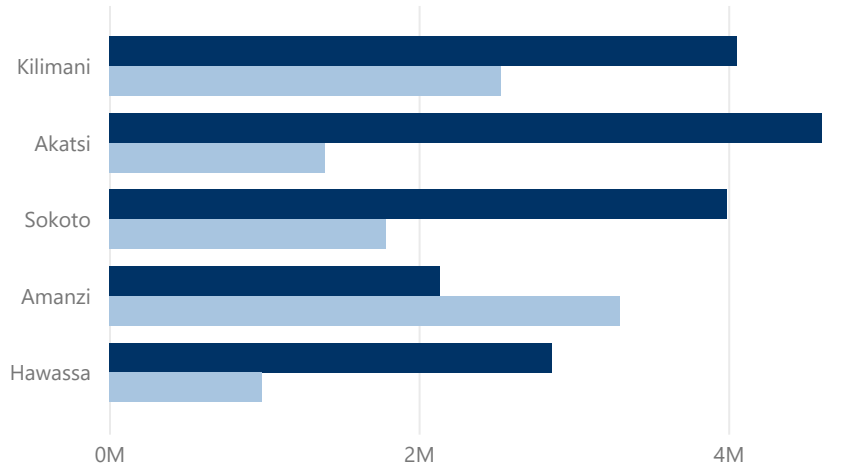


34%
basic_water_level_per...

\$147M
total_improvement_c...

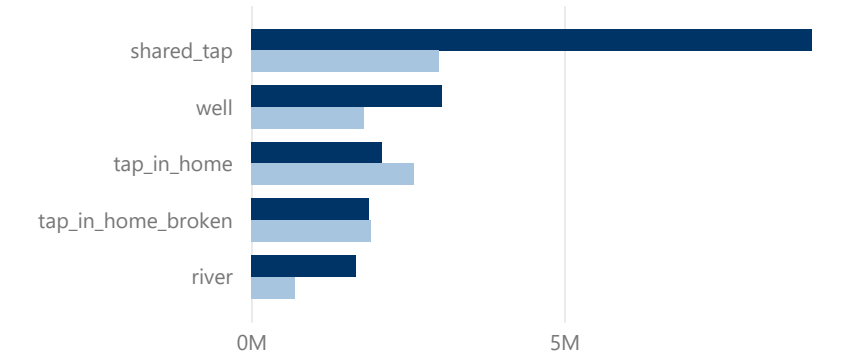
Sum of number_of_people_served by province_name and location_type

location_type Rural Urban

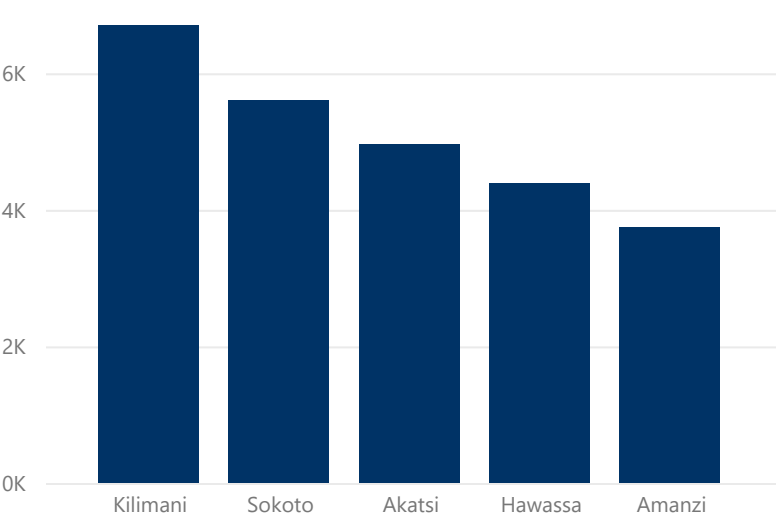


Sum of number_of_people_served by type_of_water_source and location_type

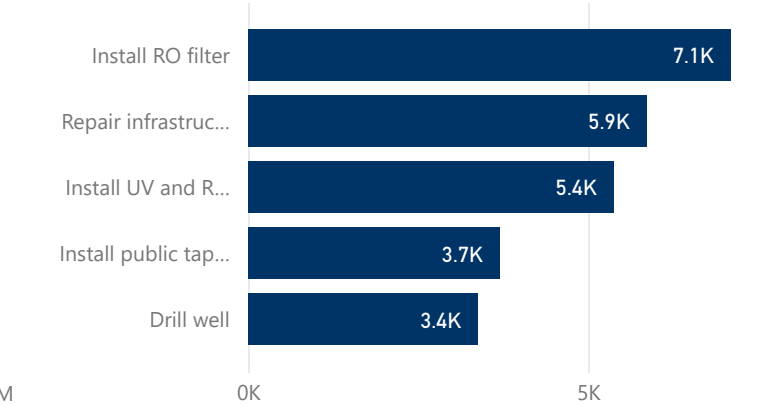
location_type Rural Urban



Count of improvement by province_name



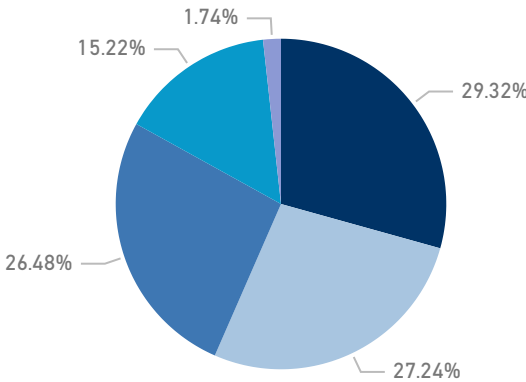
Count of aggregated_improvements by aggregated_improvements



Province Improvement

Improvement Type	Qty	Budget
Drill well	3379	\$38,862,000
Install public tap(s)*	3696	\$43,023,000
Install RO filter	7093	\$39,965,100
Install UV and RO filter	5374	\$22,332,800
Repair infrastructure	5856	\$2,554,475
Total	25398	\$146,737,375


Sum of improvement_cost by aggregated_improvements



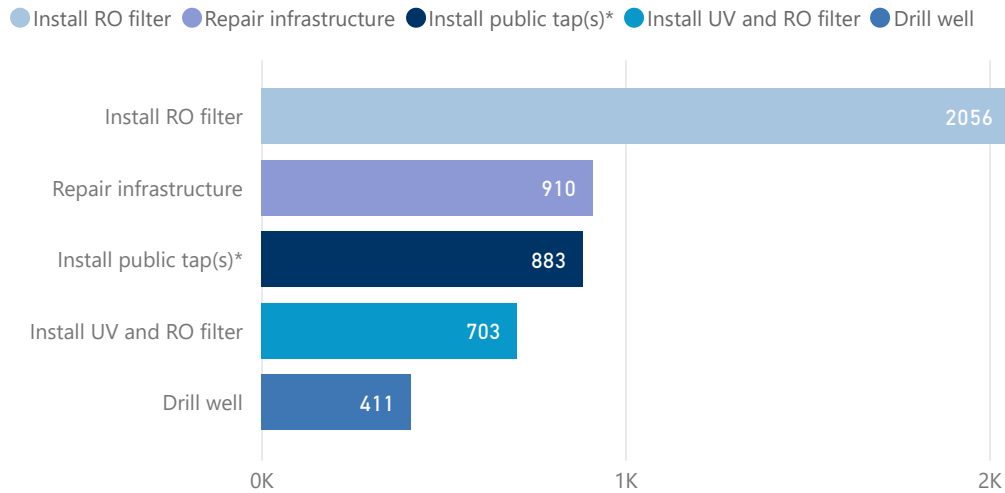


Akatsi

town_name	total_population	Qty	Budget
Harare-A	419920	422	\$1,121,200
Kintampo	403222	421	\$1,188,800
Lusaka	568068	575	\$1,540,250
Rural_Akatsi	4602096	3545	\$27,504,825
Total	5993306	4963	\$31,355,075



Improvement Type	Qty	Budget
Drill well	411	\$5,070,250
Install public tap(s)*	883	\$10,916,000
Install RO filter	2056	\$12,173,700
Install UV and RO filter	703	\$2,820,800
Repair infrastructure	910	\$374,325
Total	4963	\$31,355,075



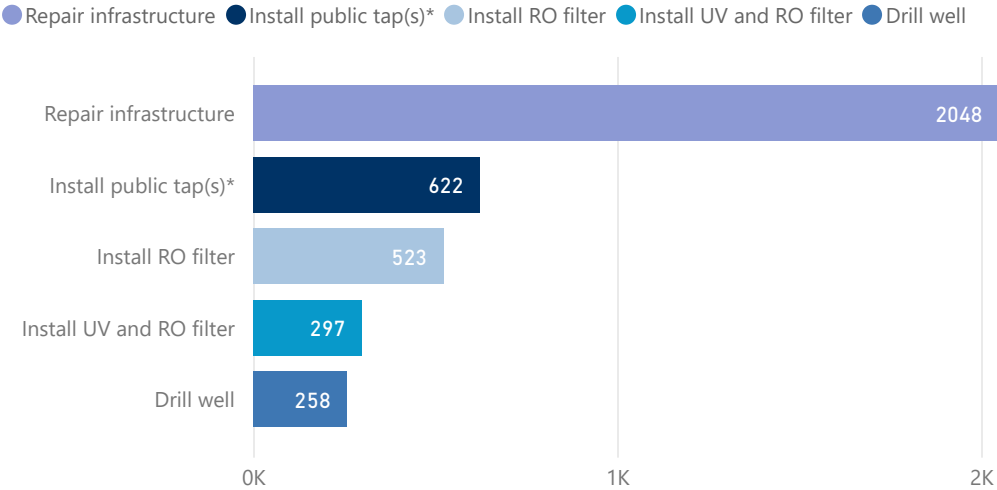

37%

\$31M

basic_water_level_perce... long_total_improvement_c...



Amanzi



town_name	total_population	Qty	Budget
Abidjan	373650	212	\$691,300
Amina-A	458596	589	\$1,286,100
Asmara	834026	503	\$1,722,900
Bello	385324	246	\$960,300
Dahabu	747662	200	\$1,251,750
Pwani	497522	296	\$905,500
Rural_Amanzi	2135046	1702	\$6,610,425
Total	5431826	3748	\$13,428,275

Improvement Type	Qty	Budget
Drill well	258	\$2,592,500
Install public tap(s)*	622	\$5,900,000
Install RO filter	523	\$2,946,300
Install UV and RO filter	297	\$1,102,400
Repair infrastructure	2048	\$887,075
Total	3748	\$13,428,275

41%

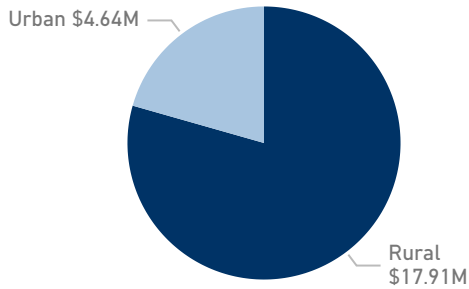
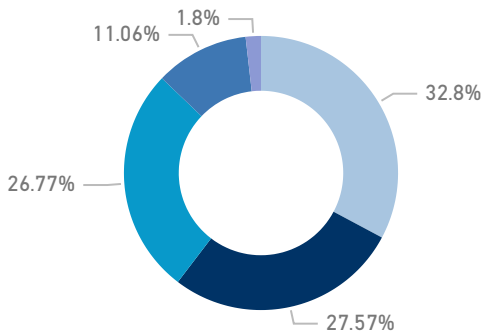
basic_water_level_perce...

\$13M

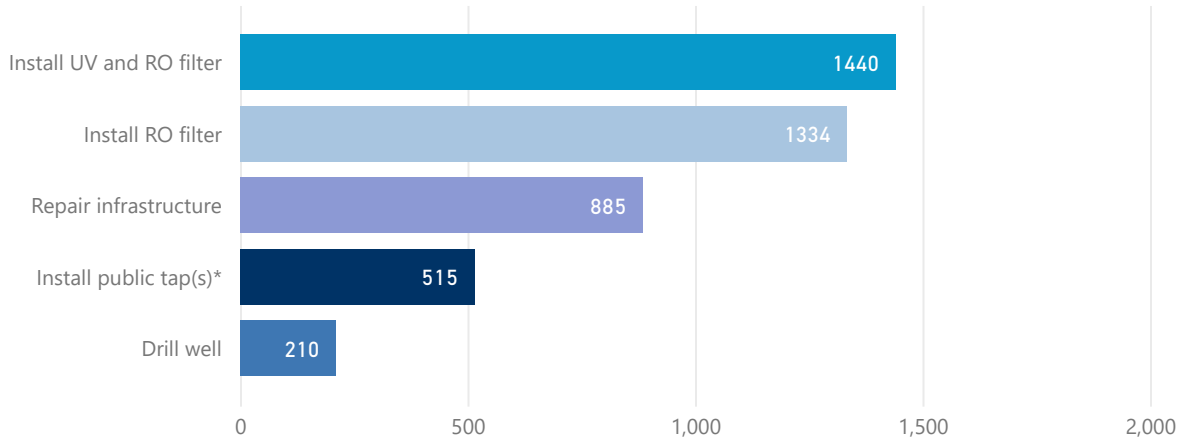
long_total_improvement_c...



Hawassa



Install UV and RO filter Install RO filter Repair infrastructure Install public tap(s)* Drill well



town_name	total_population	Qty	Budget
Amina-H	179894	342	\$1,100,050
Deka	163128	277	\$827,350
Djenne	145316	256	\$863,200
Rural_Hawassa	2859154	2928	\$17,909,325
Serowe	235050	129	\$329,350
Yaounde	123312	217	\$750,350
Zanzibar	137956	235	\$773,700
Total	3843810	4384	\$22,553,325

Improvement Type	Qty	Budget
Drill well	210	\$2,494,750
Install public tap(s)*	515	\$6,218,000
Install RO filter	1334	\$7,398,300
Install UV and RO filter	1440	\$6,036,800
Repair infrastructure	885	\$405,475
Total	4384	\$22,553,325

30%

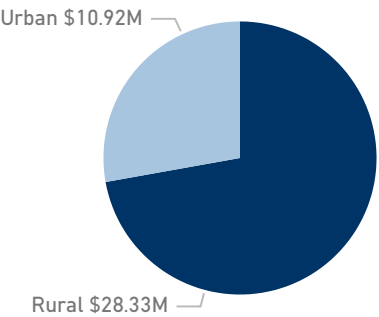
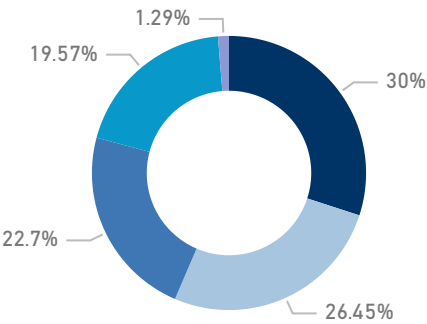
basic_water_level_perce...

\$23M

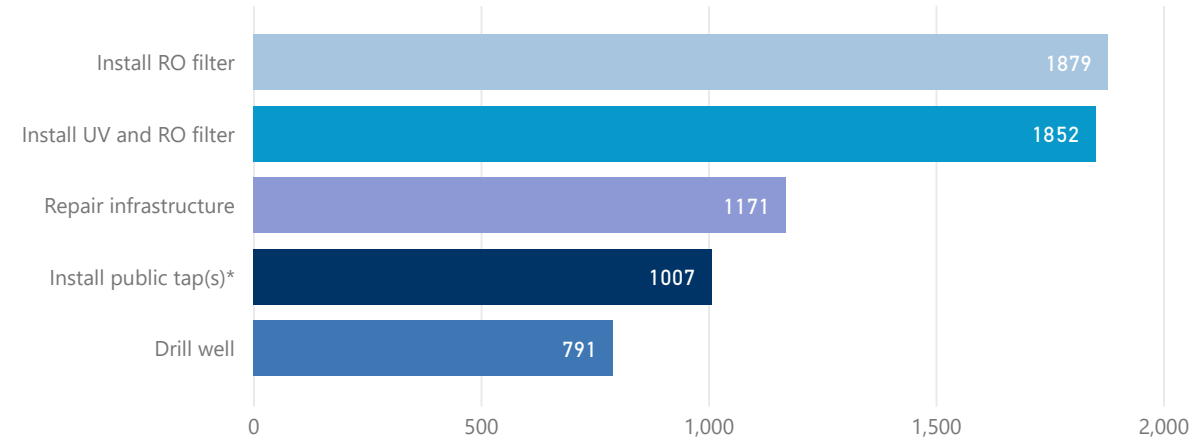
long_total_improvement_c...



Kilimani



● Install RO filter ● Install UV and RO filter ● Repair infrastructure ● Install public tap(s)* ● Drill well



town_name	total_population	Qty	Budget
Amara	370258	440	\$1,607,850
Harare-K	416282	533	\$1,834,050
Isiqalo	392316	499	\$1,786,250
Mrembo	494438	655	\$2,332,650
Rural_Kilimani	4054284	4033	\$28,331,025
Zuri	857186	540	\$3,357,400
Total	6584764	6700	\$39,249,225

Improvement Type	Qty	Budget
Drill well	791	\$8,908,000
Install public tap(s)*	1007	\$11,775,000
Install RO filter	1879	\$10,380,300
Install UV and RO filter	1852	\$7,680,000
Repair infrastructure	1171	\$505,925
Total	6700	\$39,249,225

28%

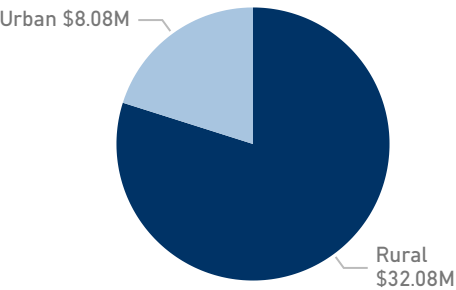
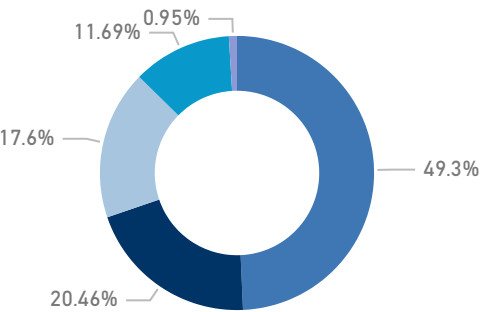
basic_water_level_perce...

\$39M

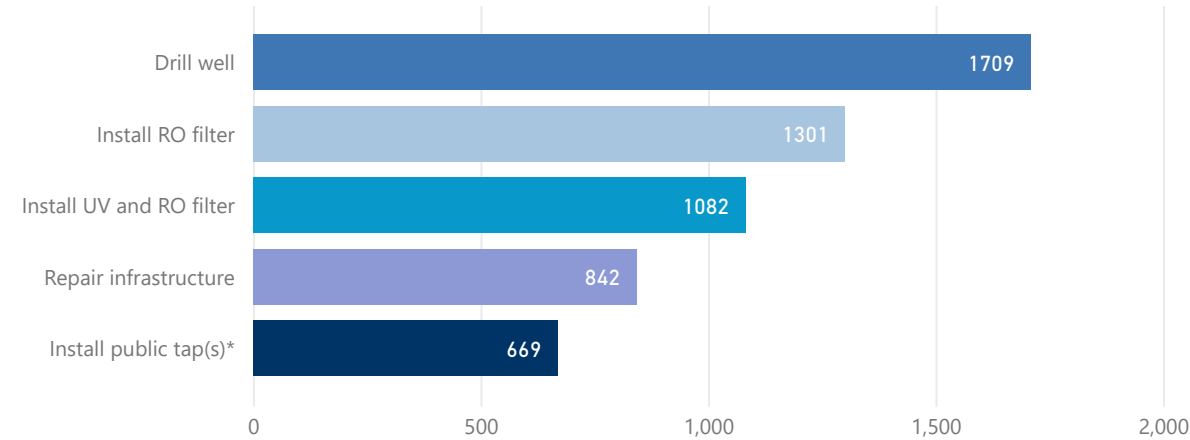
long_total_improvement_c...



Sokoto



● Drill well ● Install RO filter ● Install UV and RO filter ● Repair infrastructure ● Install public tap(s)*



town_name	total_population	Qty	Budget
Bahari	259578	254	\$1,204,700
Cheche	213922	207	\$969,000
Ilanga	420790	415	\$1,768,950
Kofi	295438	278	\$1,394,350
Majengo	338162	332	\$1,555,550
Marang	256826	265	\$1,183,900
Rural_Sokoto	3989718	3852	\$32,075,025
Total	5774434	5603	\$40,151,475

Improvement Type	Qty	Budget
Drill well	1709	\$19,796,500
Install public tap(s)*	669	\$8,214,000
Install RO filter	1301	\$7,066,500
Install UV and RO filter	1082	\$4,692,800
Repair infrastructure	842	\$381,675
Total	5603	\$40,151,475

31%

basic_water_level_perce...

\$40M

long_total_improvement_c...



Maji Ndogo Water

National water improvement

Total People With Basic Water Access

33.59%

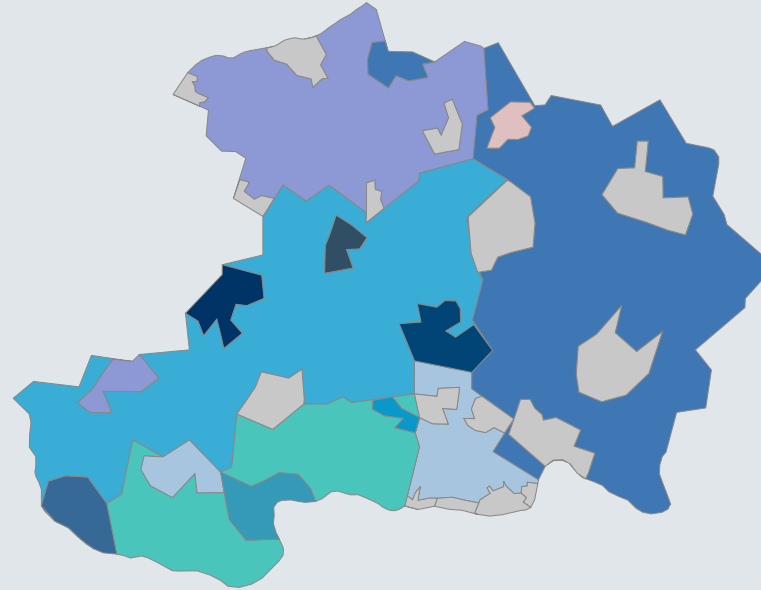
New People With Basic Water Access

10760

Town

- Serowe
- Lusaka
- Cheche
- Harare-A
- Yaounde
- Zanzibar
- Djenne
- Amina-H
- Kintampo
- Amara
- Rural_Akatsi
- Rural_Sokoto
- Rural_Amanzi
- Rural_Kilimani
- Rural_Hawassa

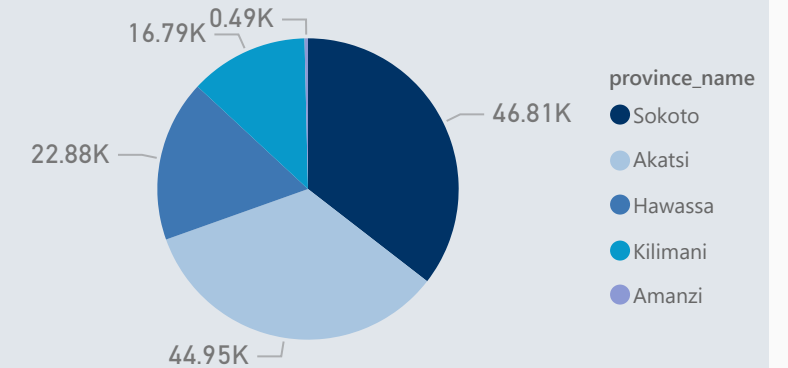
Maji Ndogo



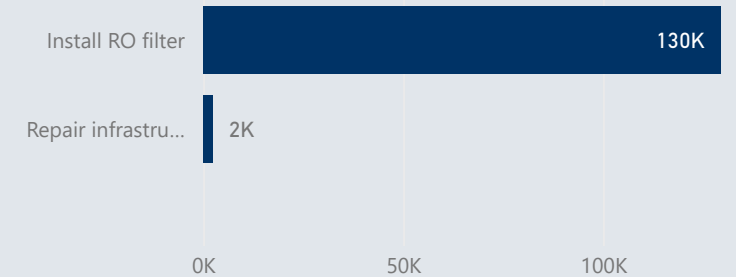
12/31/2022

1/1/2023

Cost for Each Province



Improvement Type



Total Cost

\$131,915!

Goal: \$128,450 (-2.7%)

Completed Projects

0%

Unimproved Sources

25369

Akatsi

Amanzi

Hawassa

Kilimani

Sokoto