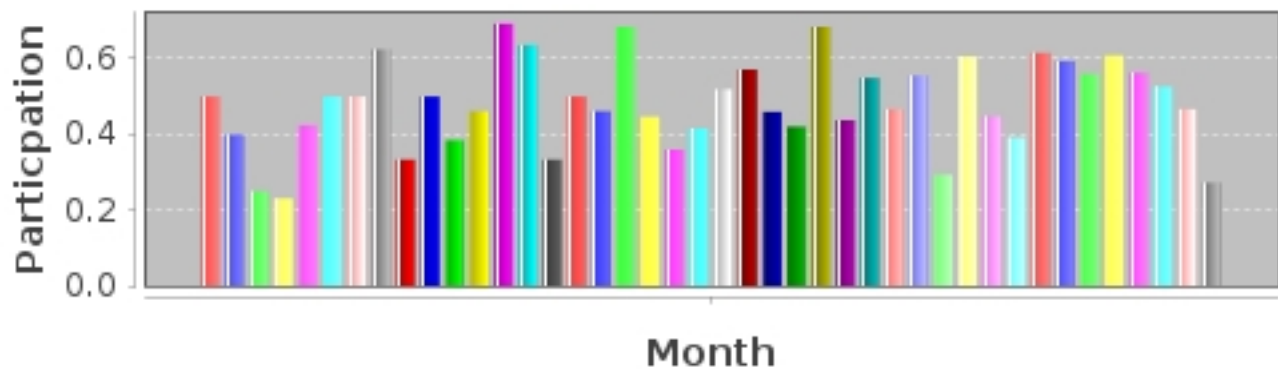


## Subscription Chart

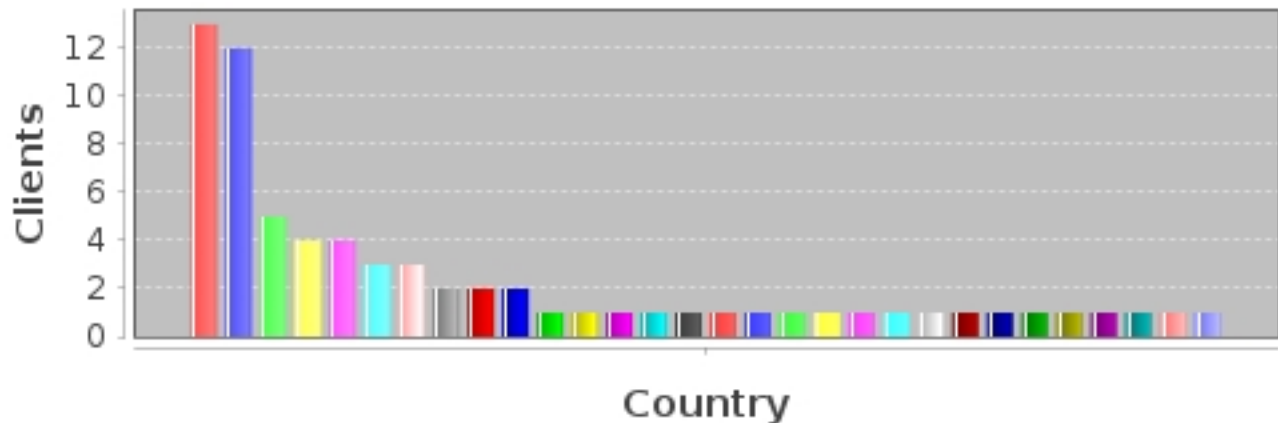


## Average Client Participation By Month


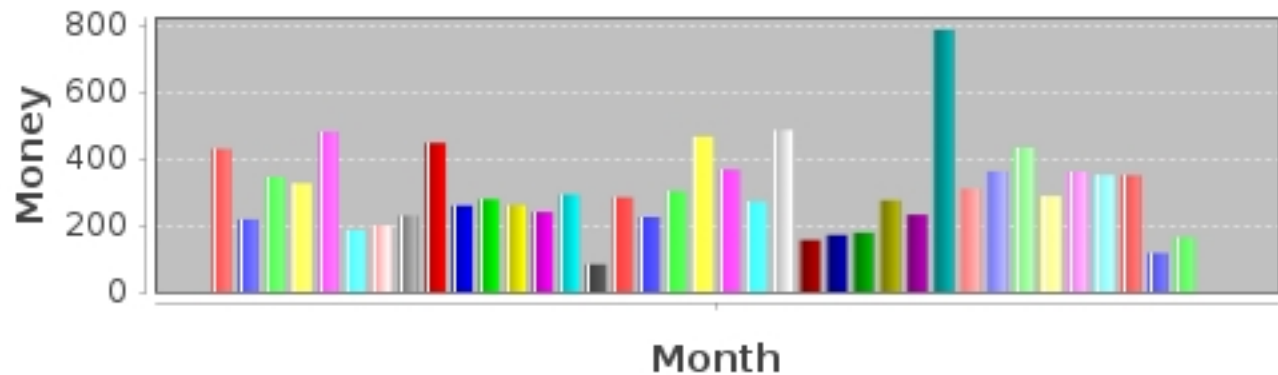


|         |         |         |         |         |         |         |
|---------|---------|---------|---------|---------|---------|---------|
| 2020-01 | 2020-02 | 2020-03 | 2020-04 | 2020-05 | 2020-06 | 2020-07 |
| 2020-08 | 2020-09 | 2020-10 | 2020-11 | 2020-12 | 2021-01 | 2021-02 |
| 2021-03 | 2021-04 | 2021-05 | 2021-06 | 2021-07 | 2021-08 | 2021-09 |
| 2021-10 | 2021-11 | 2021-12 | 2022-01 | 2022-02 | 2022-03 | 2022-04 |
| 2022-05 | 2022-06 | 2022-07 | 2022-08 | 2022-09 | 2022-10 | 2022-11 |
| 2022-12 | 2023-01 | 2023-02 | 2023-03 | 2023-04 | 2023-05 | 2023-06 |

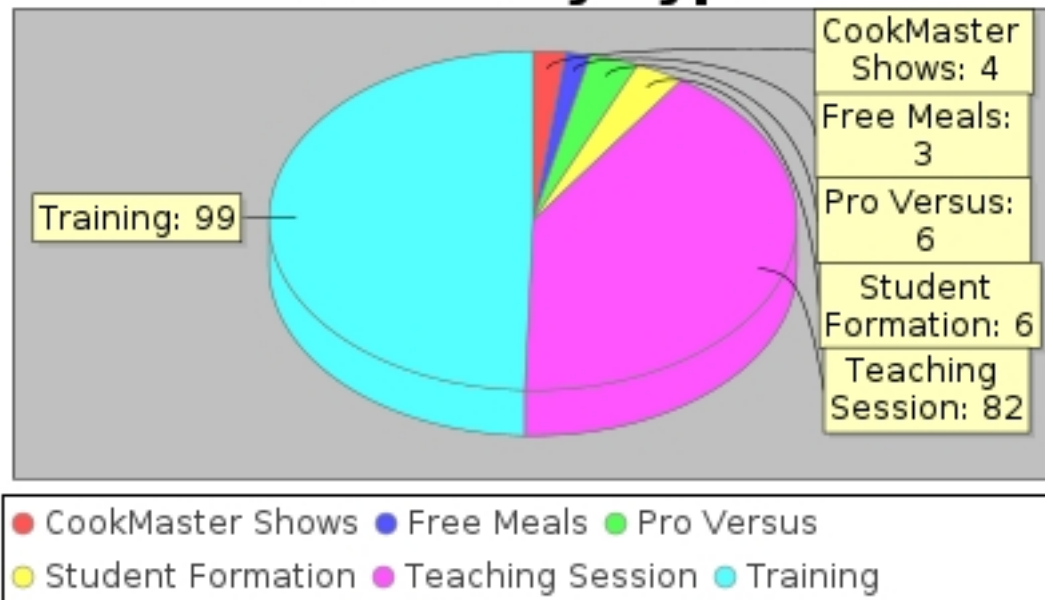
## Clients By Country




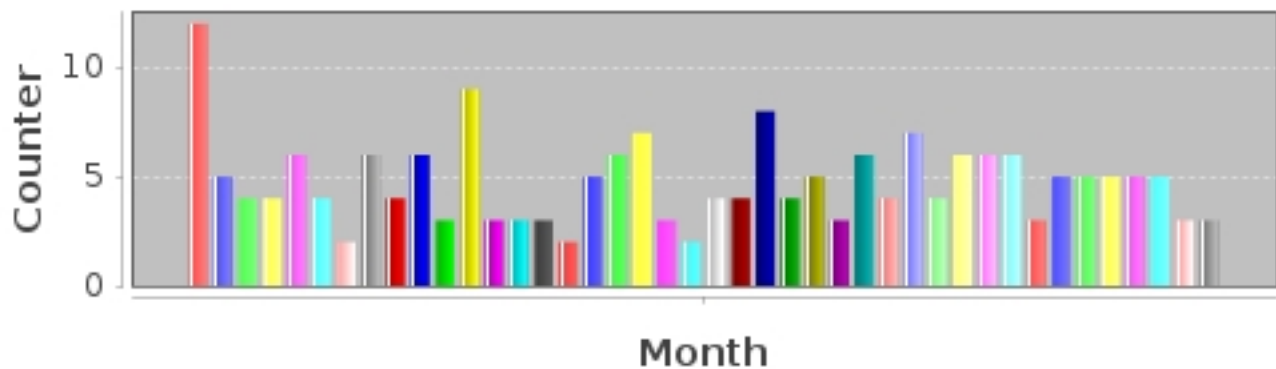
## Average Client Money Spent By Month



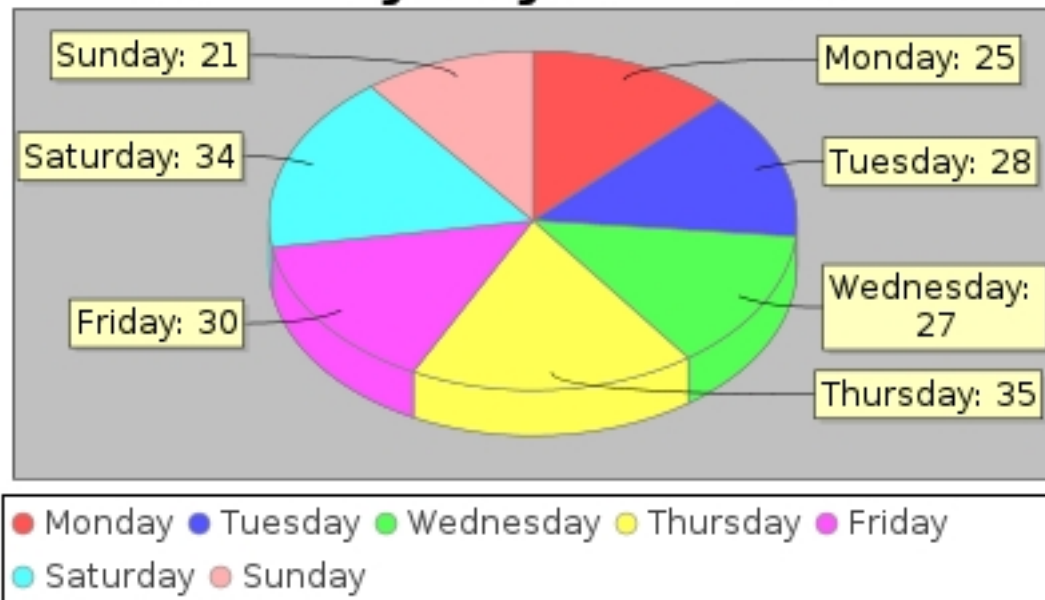
## Events By Type



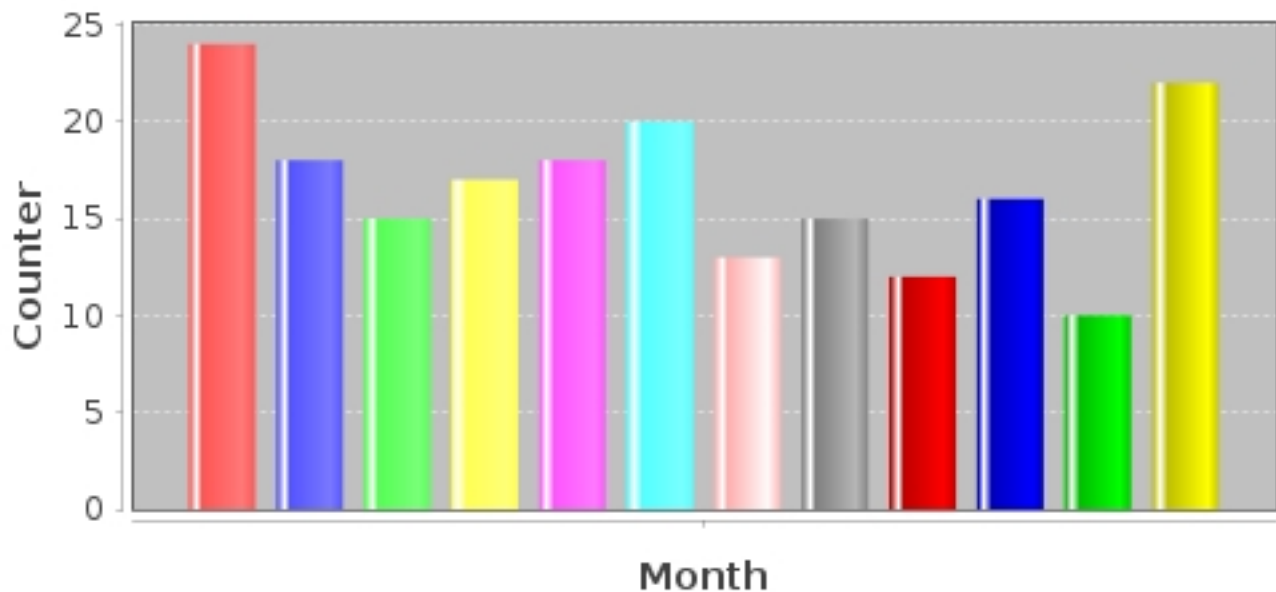
## Events For Each Month



## Events By Day Of The Week

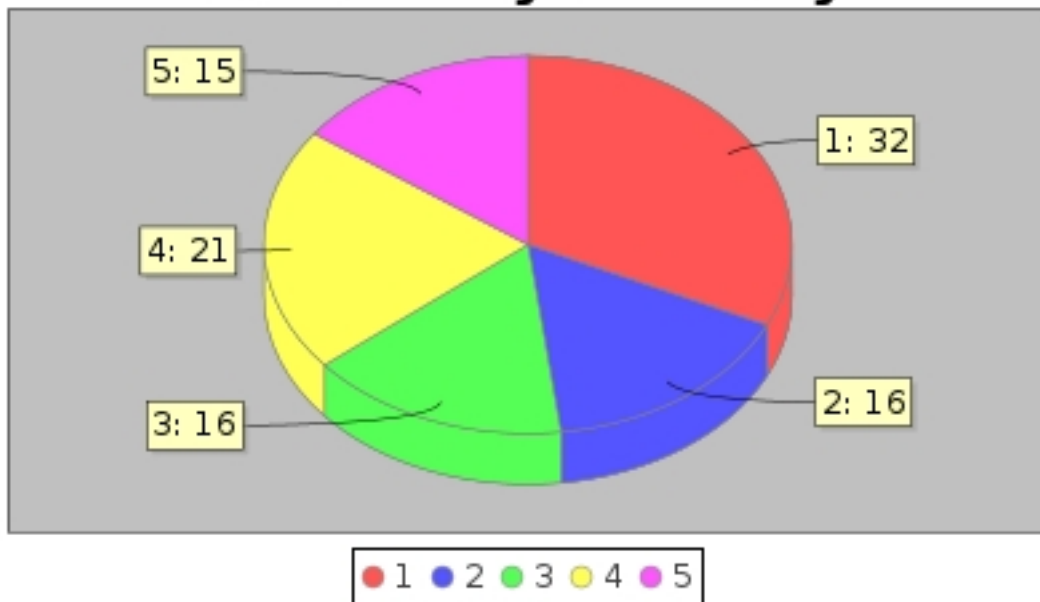


## Events For Each Month In a Year

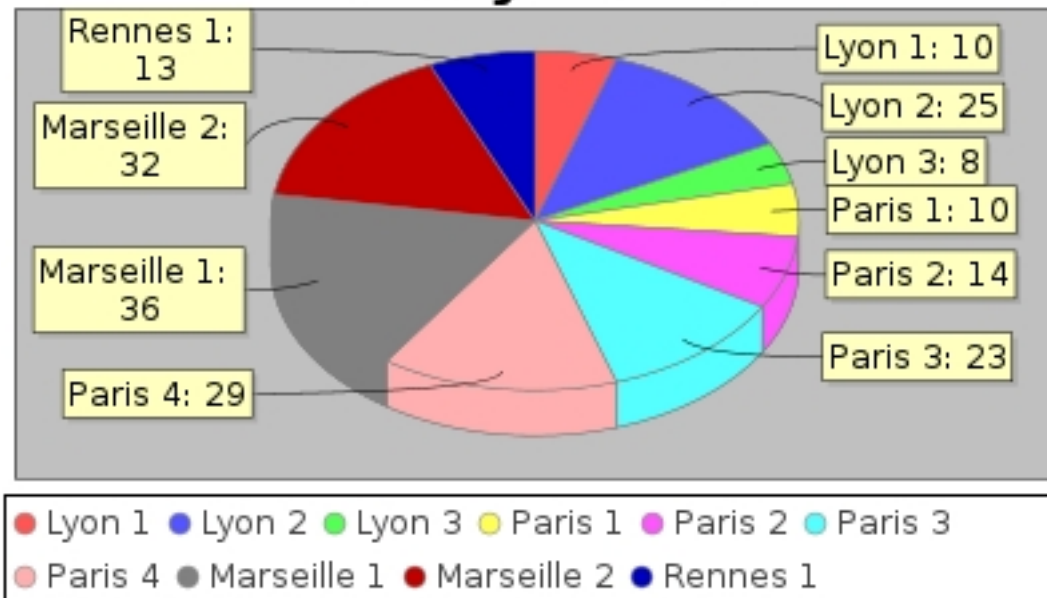


January February March April May June July August  
September October November December


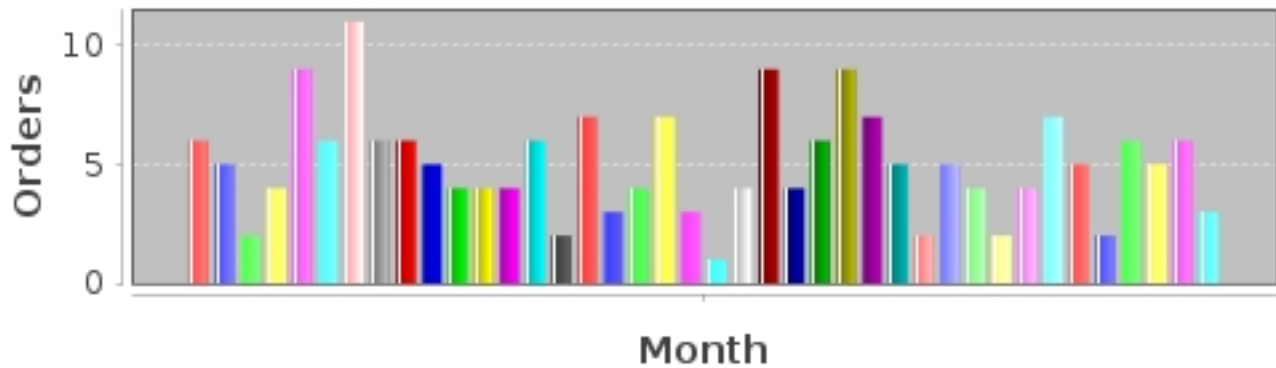
## Lessons By Difficulty



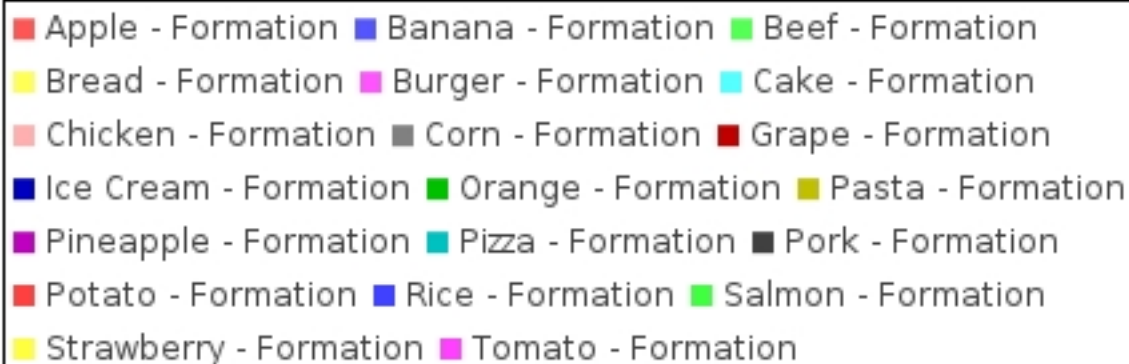
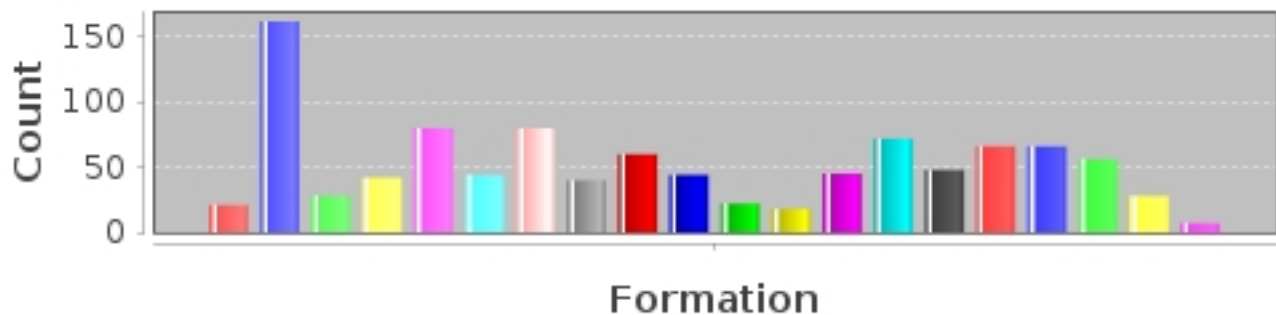
## Books By Premises



## Orders By Month



## Formations Finished



## CookMaster - Top 5 Charts

### TOP 5 EVENTS

| Id  | Name                     | Participation |
|-----|--------------------------|---------------|
| 8   | Galette Saucisse Tasting | 9             |
| 48  | Banana Masters #4        | 6             |
| 39  | Honey Lover Reunion      | 6             |
| 165 | Fish Training #2         | 6             |
| 166 | Pig Party                | 6             |

### TOP 5 COOKING SPACE

| Id | Name                | Books |
|----|---------------------|-------|
| 21 | The Nest            | 8     |
| 40 | The Pigeon Corner   | 8     |
| 17 | Heisenberg Kitchen  | 8     |
| 29 | Etchebest Room      | 7     |
| 4  | Lion, steller's sea | 6     |

### TOP 5 ITEMS

| Id | Name            | Times ordered |
|----|-----------------|---------------|
| 26 | Chefs Hat       | 10            |
| 43 | Spatula         | 9             |
| 20 | Cooking Pot     | 8             |
| 47 | American Fridge | 7             |
| 12 | Oven            | 7             |

### TOP 5 FOODS

| Id | Name                      | Times ordered |
|----|---------------------------|---------------|
| 26 | Peperonni Pizza           | 10            |
| 29 | Bread Foccacia Whole      | 9             |
| 43 | Green Apple Pie           | 8             |
| 32 | Salmon Salad              | 8             |
| 23 | Baked Potatoes With Sauce | 7             |

## CookMaster - Top 30 Chart

### TOP 30 CLIENTS

| Id | Name       | Points |
|----|------------|--------|
| 41 | Gunar      | 9000   |
| 9  | Marshal    | 6336   |
| 1  | Philippa   | 6048   |
| 15 | Duky       | 5967   |
| 67 | Westbrooke | 4560   |
| 26 | Lora       | 4536   |
| 36 | Gannon     | 4158   |
| 39 | Bartolomeo | 3840   |
| 63 | Jessa      | 3640   |
| 65 | Percy      | 3375   |
| 46 | Tish       | 3360   |
| 31 | Hugh       | 3360   |
| 53 | Cathi      | 2688   |
| 8  | Fidelio    | 2688   |
| 44 | Cortie     | 2574   |
| 2  | Angus      | 2376   |
| 48 | Giustino   | 2112   |
| 11 | Hynda      | 2052   |
| 28 | Olivero    | 1890   |
| 27 | Lonnie     | 1728   |
| 23 | Electra    | 1680   |
| 57 | Rem        | 1360   |
| 62 | Ronnie     | 1320   |
| 47 | Glyn       | 1260   |
| 30 | Matthus    | 1260   |
| 56 | Jasen      | 1254   |
| 37 | Kenny      | 1200   |
| 49 | Alex       | 1176   |
| 19 | Chlo       | 1152   |
| 16 | Olivie     | 1120   |