

MTD Report

Mobile Sales Dashboard



Mobile Model

All

Payment Method

All

Brand

All

Same Period
last year


Total_sales

769M



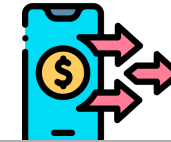
Sum of Total_quantity

19K



Transction

4K



Average_price

40.11K



January

February

March

April

May

June

July

August

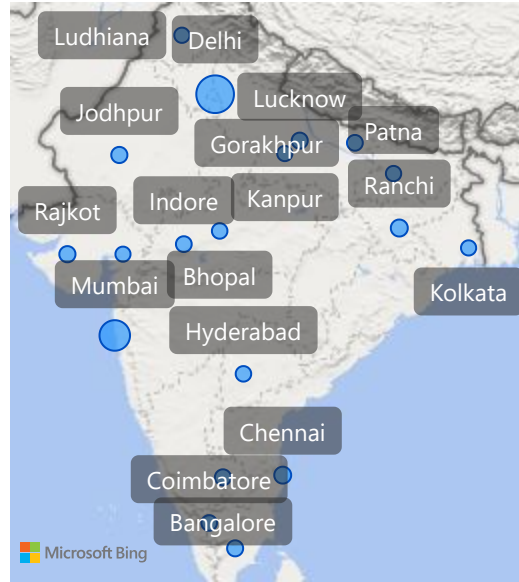
September

October

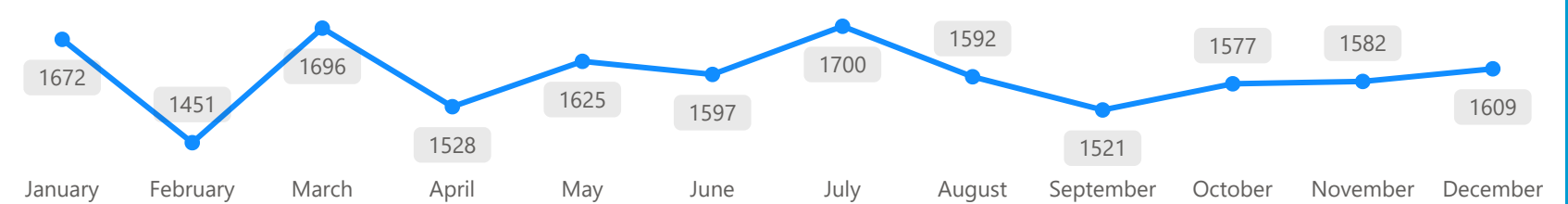
November

December

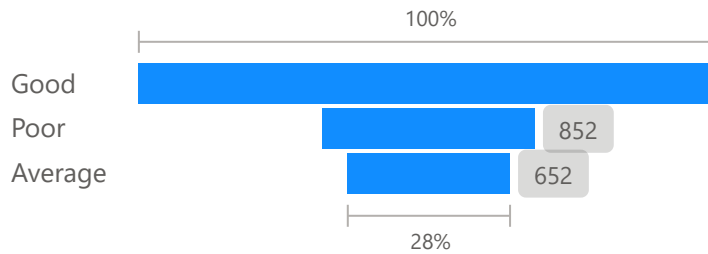
Total_sales by City



Sum of Total_quantity by Month

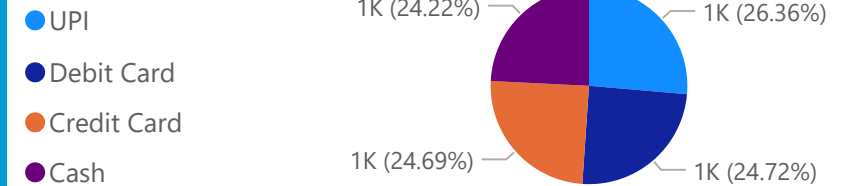


Customer Age by Rating_Status



Transction by Payment Method

Payment Method

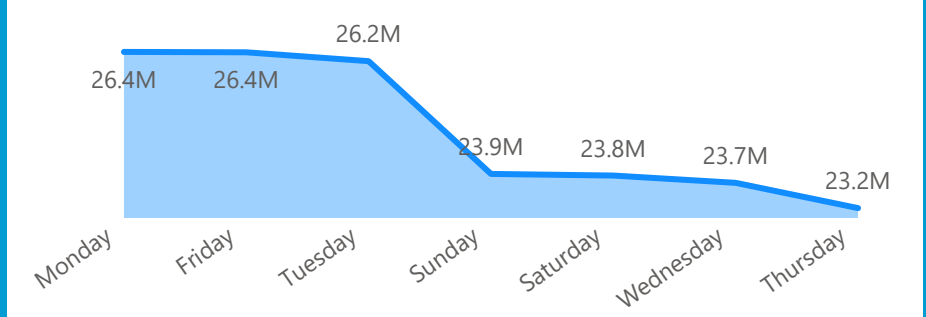


Brand	Total_sales	Transction
Apple	161615730	783
OnePlus	153719439	768
Samsung	160038055	775
Vivo	150078428	766
Xiaomi	143753337	743
Total	769204988	3835

Total_sales by Mobile Model



Total_sales by Day Name



Dashboard

Mobile Sales Dashboard



Mobile Model

All

Payment Method

All

Year, Quarter, Month, Day

All

Same Period
last year

Total_sales

769M



Sum of Total_quantity

19K



Transction

4K



Average_price

40.11K



January

February

March

April

May

June

July

August

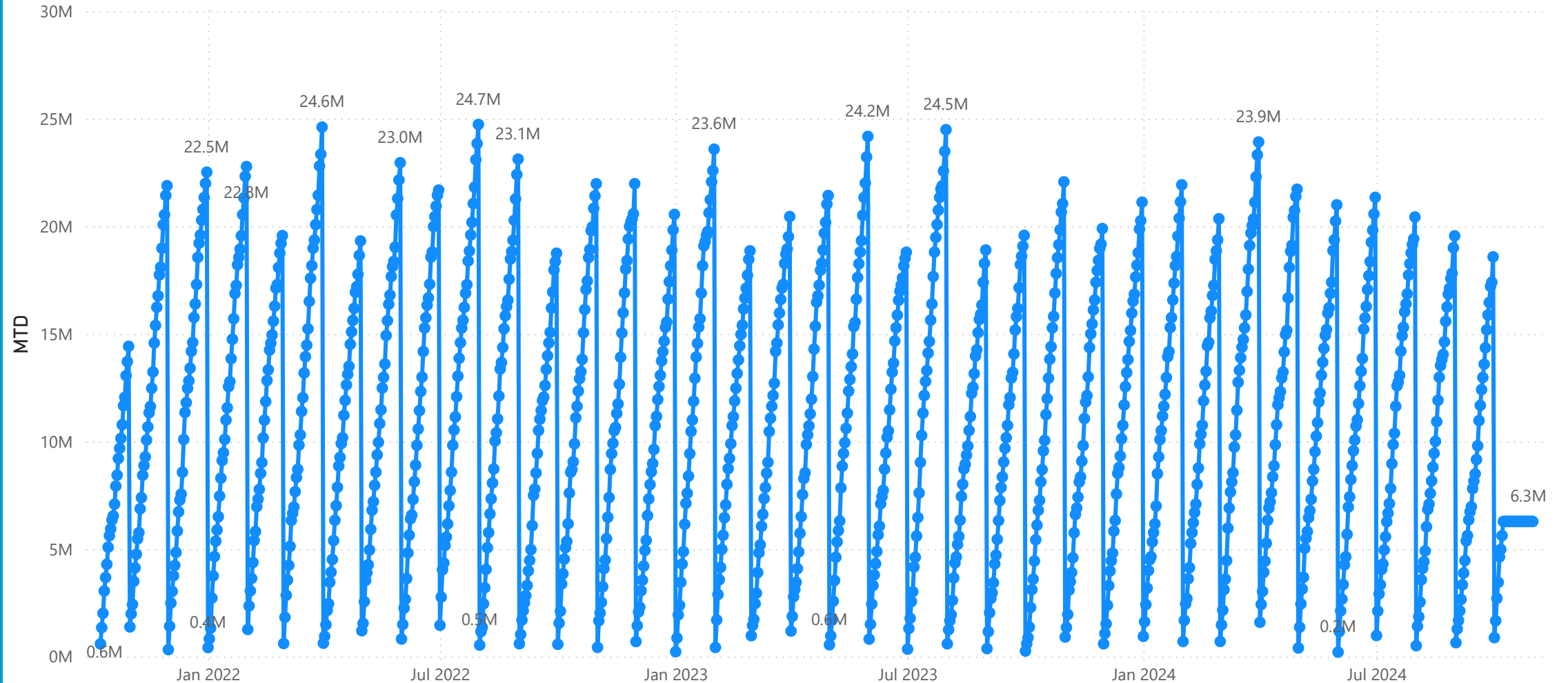
September

October

November

December

MTD by Year, Quarter, Month and Day



Dashboard

MTD Report

January

February

March

April

May

June

July

August

September

October

November

December

Mobile Sales Dashboard



Mobile Model

All

Payment Method

All

Year, Quarter, Month, Day

All

Total_sales

769M



Sum of Total_quantity

19K



Transction

4K



Average_price

40.11K



Year	Quarter	Total_sales	Same period last year
------	---------	-------------	-----------------------

2021	Qtr 4	58815520	
------	-------	----------	--

2022	Qtr 1	66946186	
------	-------	----------	--

2022	Qtr 2	63949060	
------	-------	----------	--

2022	Qtr 3	66594369	
------	-------	----------	--

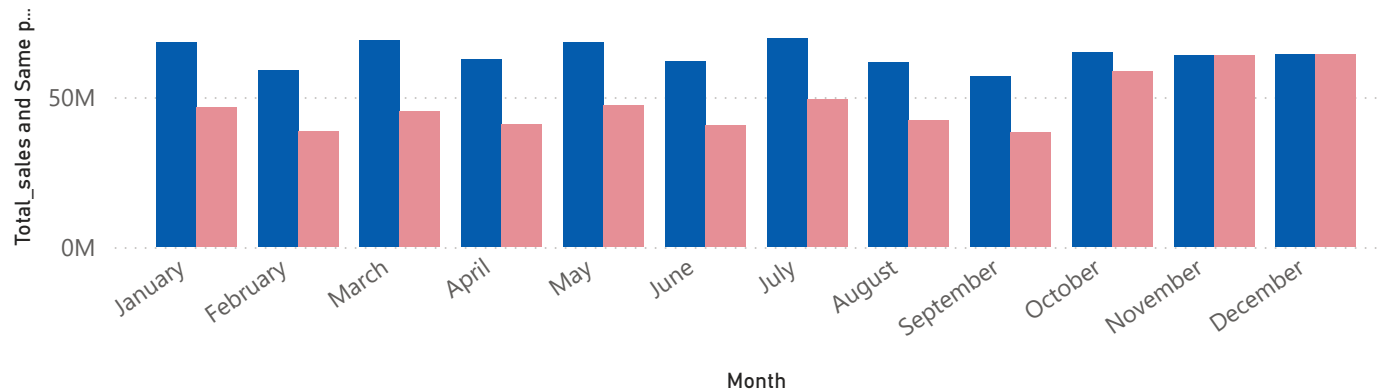
2022	Qtr 4	64500226	5,88,15,520.38
------	-------	----------	----------------

2023	Qtr 1	62889301	6,69,46,186.07
------	-------	----------	----------------

Total		769204988	57,41,19,579.67
--------------	--	------------------	------------------------

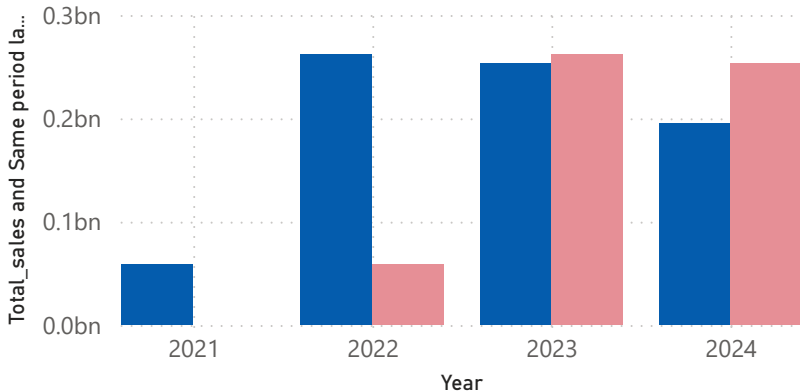
Total_sales and Same period last year by Month

● Total_sales ● Same period last year



Total_sales and Same period last year by Year

● Total_sales ● Same period last year



Total_sales and Same period last year by Year and Quarter

● Total_sales ● Same period last year

