

Executive Dashboard

Select year

2016 2017 2018

Summary Of All

\$8,578,989

Revenue

7,078

Total Units

1,615

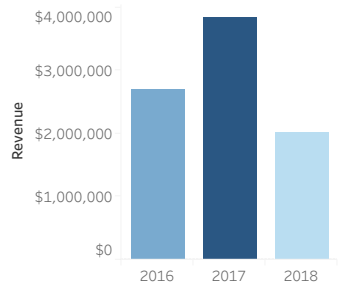
Distinct count of Order Id

1,444

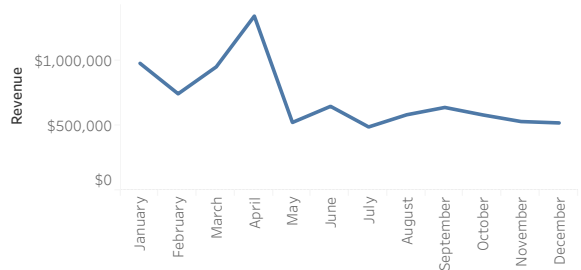
Distinct count of customers

Profitability at a glance by All Regions

Revenue/year



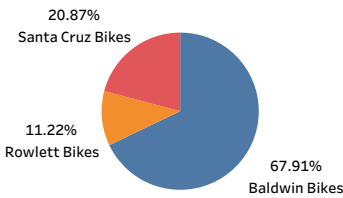
Revenue/month



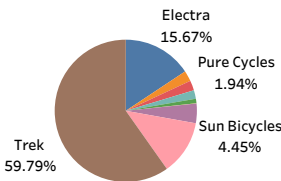
Revenue/state



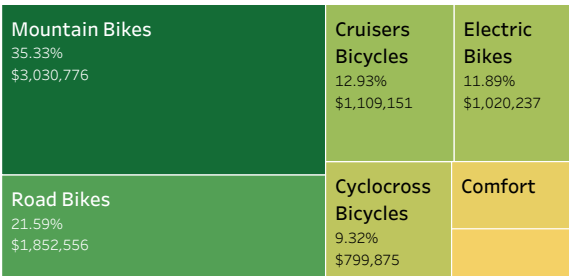
Revenue/store



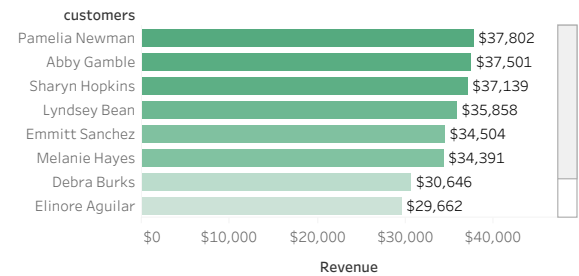
Revenue/Brand



Revenue/category



Top Customers



Revenue/sales rep

