



₹ 29M
Sales

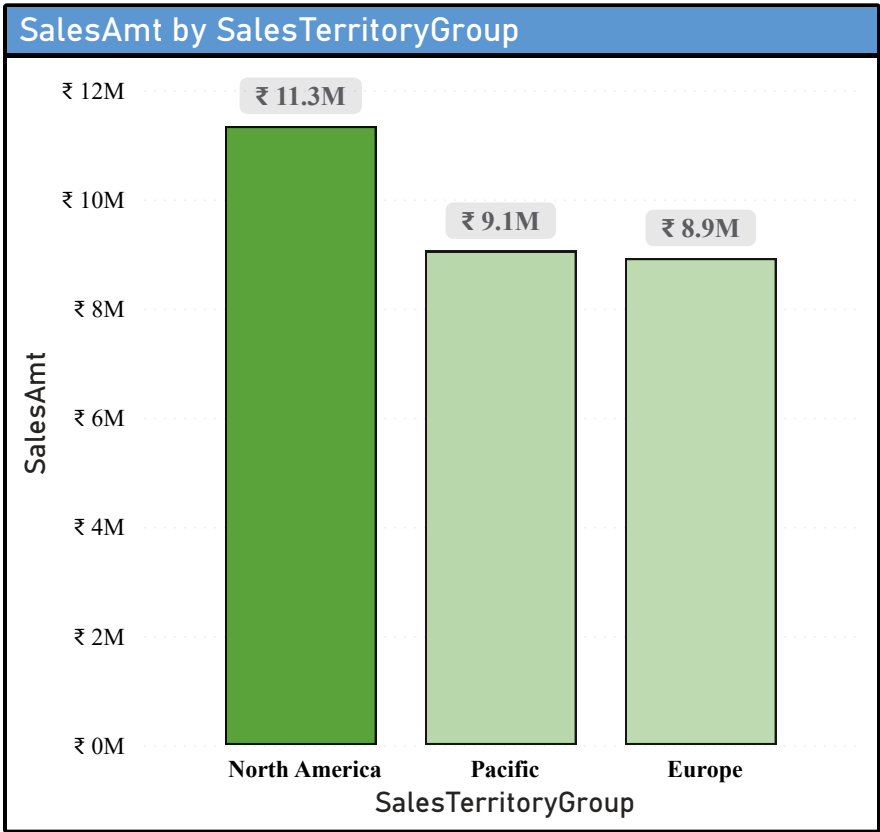
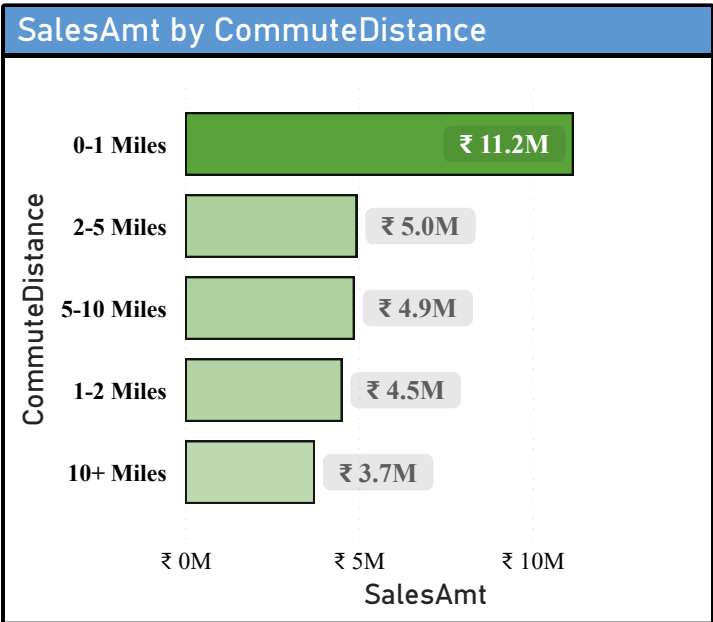
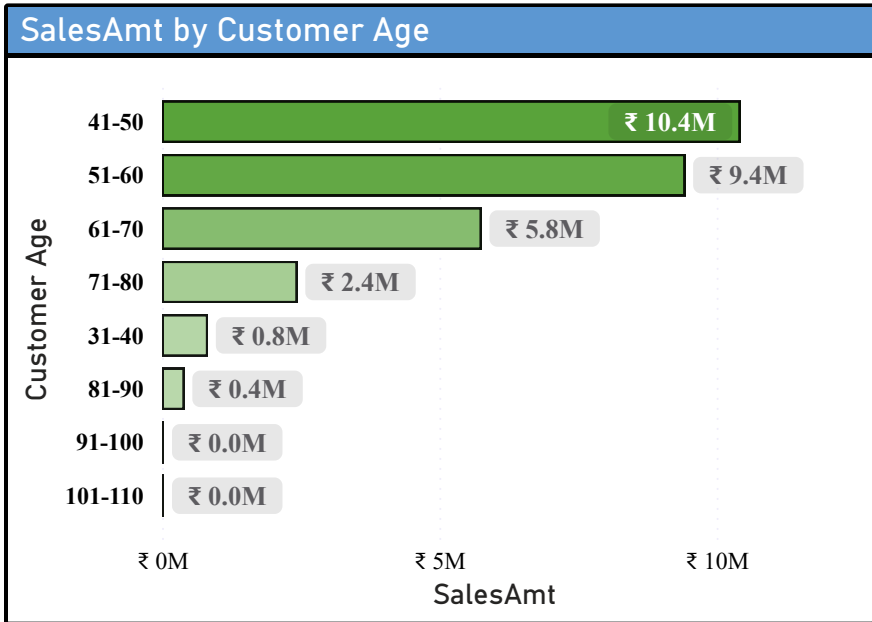



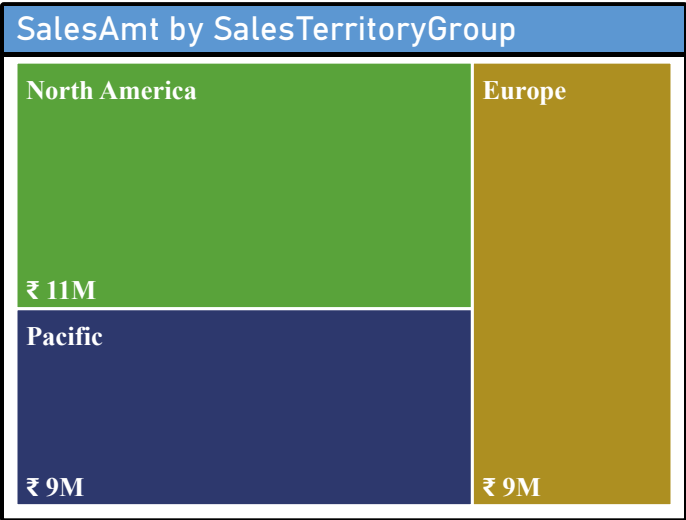
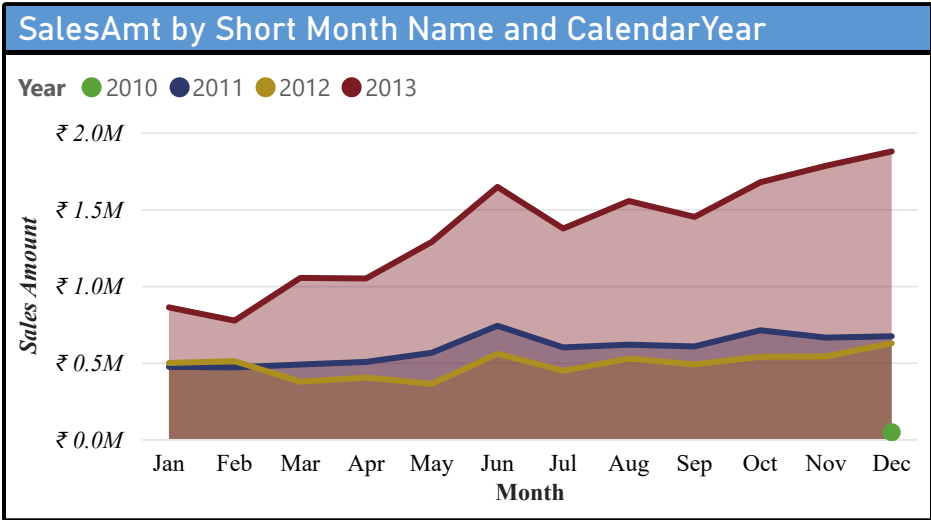
26.79K
Sales Order

115
Products

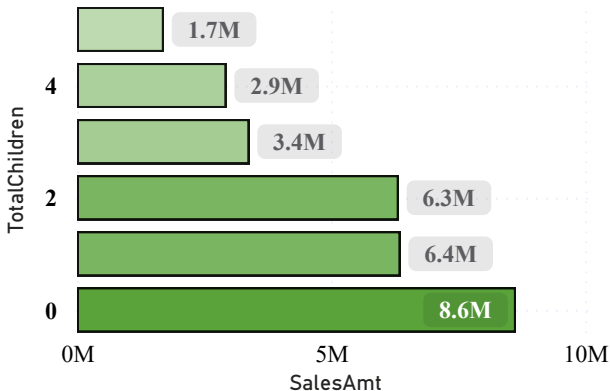
18.48K
Customers

7
Countries

CalendarYear



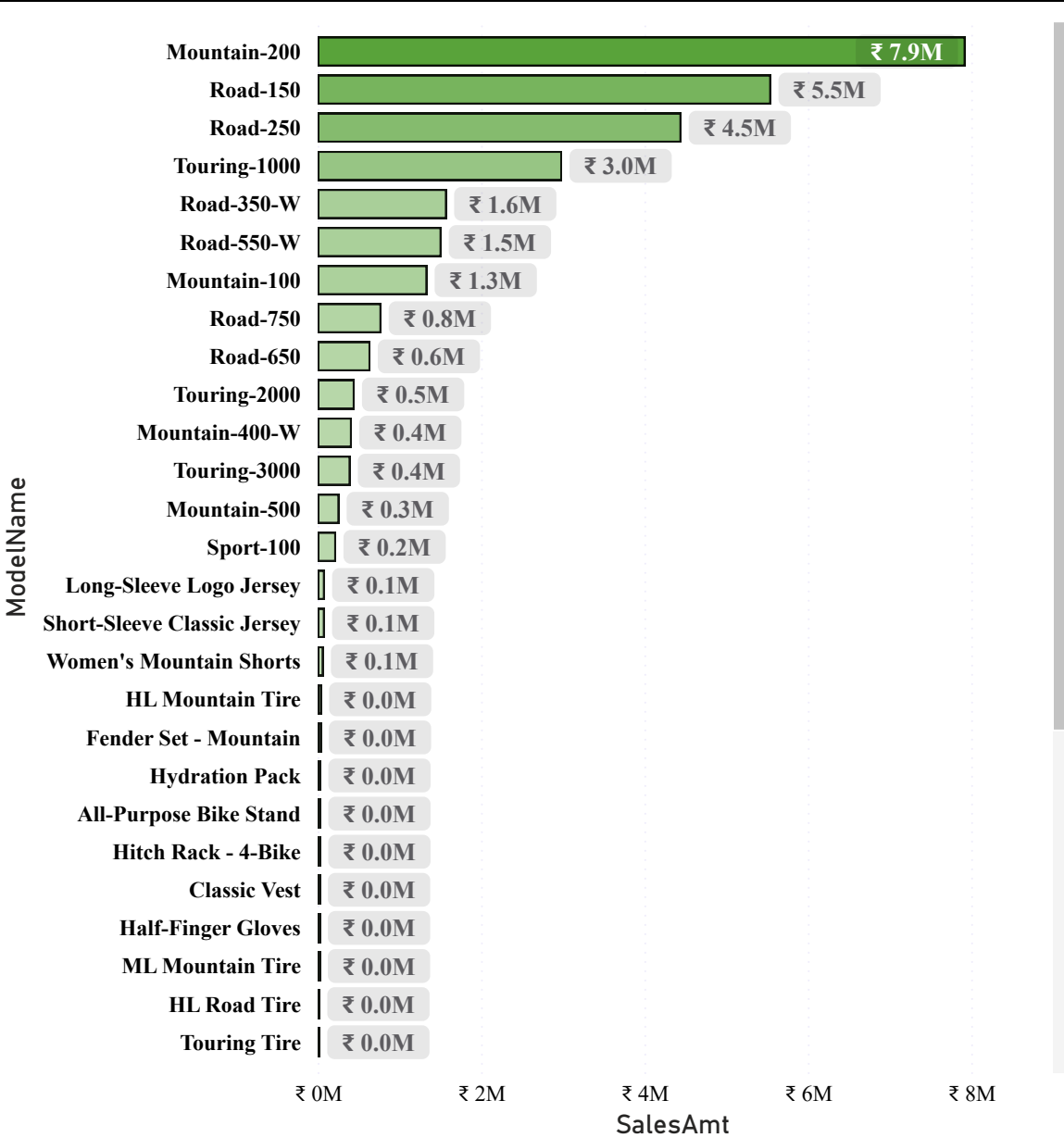
SalesAmt by TotalChildren






SalesTerritoryGroup	Accessories	Bikes	Clothing	Total
Europe	₹ 2,02,269	₹ 86,44,933	₹ 82,840	₹ 89,29,942
North America	₹ 3,59,800	₹ 1,08,21,162	₹ 1,86,673	₹ 1,13,67,635
Pacific	₹ 1,38,691	₹ 88,52,050	₹ 70,260	₹ 90,60,991
Total	₹ 7,00,760	₹ 2,83,18,145	₹ 3,39,773	₹ 2,93,58,678

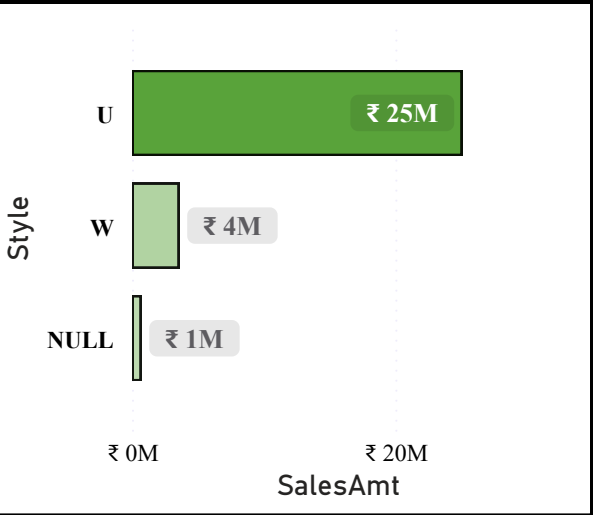
SalesAmt by ModelName



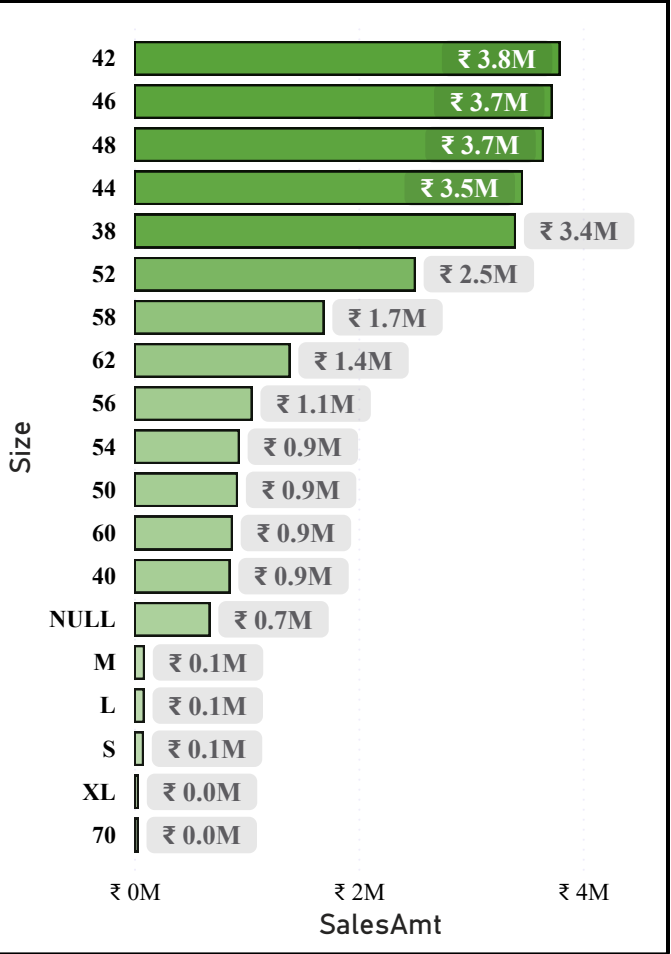
SalesAmt by Color



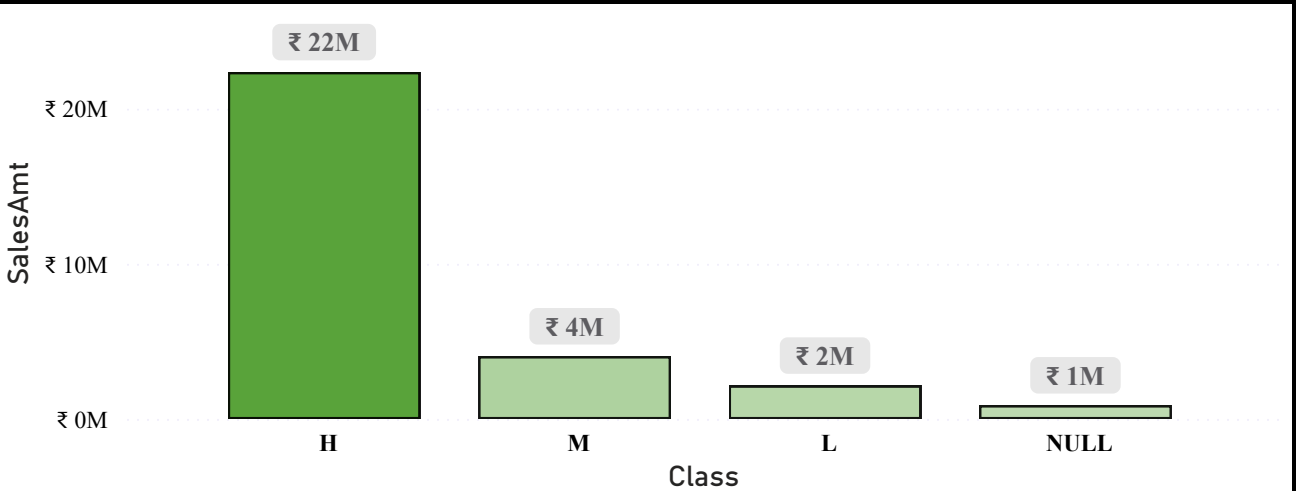
SalesAmt by Style



SalesAmt by Size



SalesAmt by Class





₹ 29M

Sales

26.79K

Sales Order

115

Products

18.48K

Customers

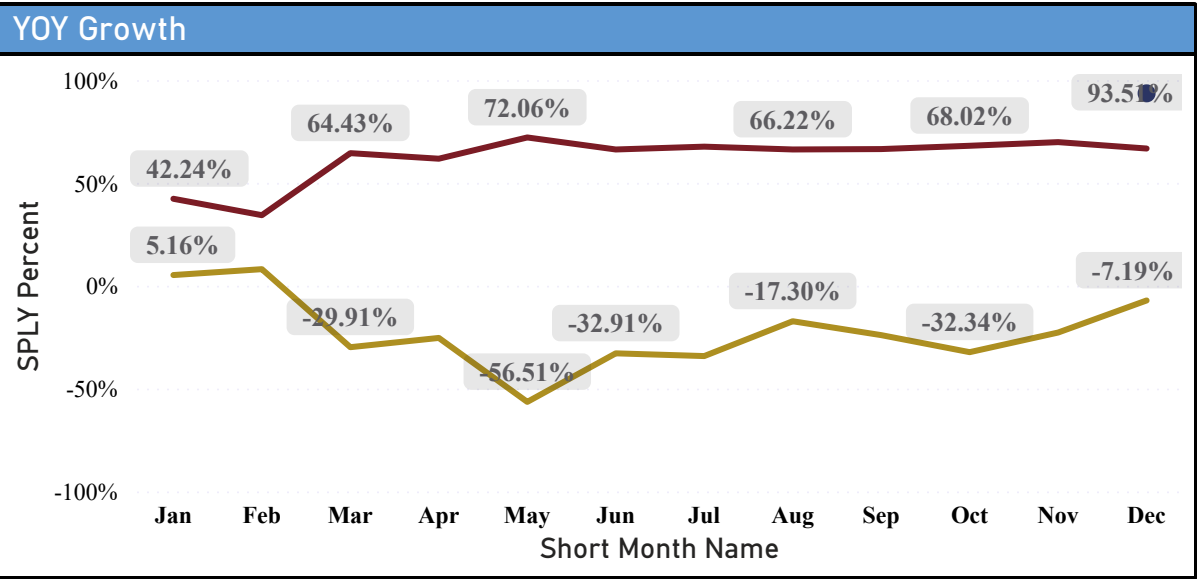
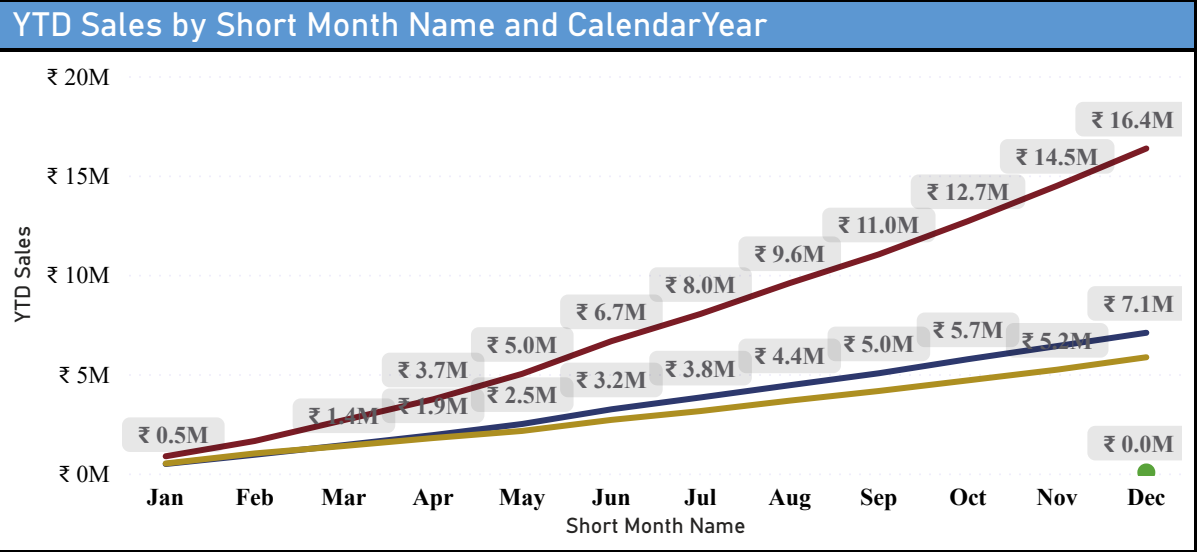
7

Countries

CalendarYear

2010

2013



Accessories Bikes Clothing Components

Calendar Year	Short Month Name	SalesAmt	SPLY	YTD Sales	SPLY Percent
2010	Dec	₹ 43,421		₹ 43,421.04	
2011	Jan	₹ 4,69,824		₹ 4,69,823.91	
2011	Feb	₹ 4,66,335		₹ 9,36,158.82	
2011	Mar	₹ 4,85,199		₹ 14,21,357.48	
2011	Apr	₹ 5,02,074		₹ 19,23,431.32	
2011	May	₹ 5,61,681		₹ 24,85,112.80	
2011	Jun	₹ 7,37,840		₹ 32,22,952.62	
2011	Jul	₹ 5,96,747		₹ 38,19,699.18	
2011	Aug	₹ 6,14,558		₹ 44,34,257.11	
2011	Sep	₹ 6,03,083		₹ 50,37,340.61	
2011	Oct	₹ 7,08,208		₹ 57,45,548.61	
2011	Nov	₹ 6,60,546		₹ 64,06,094.43	
2011	Dec	₹ 6,69,432	₹ 43,421	₹ 70,75,525.93	93.51%
2012	Jan	₹ 4,95,364	₹ 4,69,824	₹ 4,95,364.13	5.16%
2012	Feb	₹ 5,06,994	₹ 4,66,335	₹ 10,02,358.31	8.02%
2012	Mar	₹ 3,73,483	₹ 4,85,199	₹ 13,75,841.32	-29.91%
2012	Apr	₹ 4,00,336	₹ 5,02,074	₹ 17,76,176.93	-25.41%
2012	May	₹ 3,58,878	₹ 5,61,681	₹ 21,35,054.82	-56.51%
2012	Jun	₹ 5,55,160	₹ 7,37,840	₹ 26,90,214.97	-32.91%
2012	Jul	₹ 4,44,558	₹ 5,96,747	₹ 31,34,773.20	-34.23%
Total		₹ 2,93,12,983	₹ 1,29,61,432	₹ 1,63,51,550.34	55.78%