



HEALTHCARE DASHBOARD

Monthly View

YEAR & MONTH

All

PATIENTS NAME

All

PATIENTS AGE

All



No of Patients

2328

Total Charges

31M

Total Surgeries

1577

Avg Body Mass

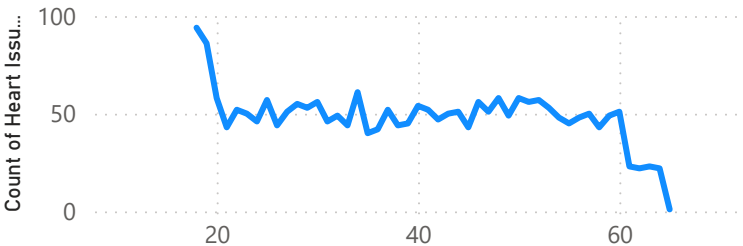
30.96

Avg Hemoglobin

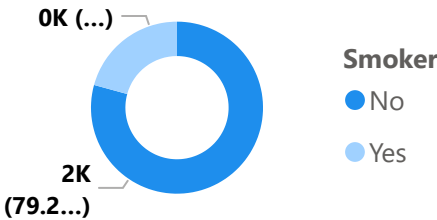
6.58

| BMI Weight STATUS | Diabetes | Normal | Pre-diabetes | Total |
|-------------------|----------|--------|--------------|-------|
| Normalweight | 139 | 216 | 82 | 437 |
| Obesity | 420 | 560 | 234 | 1214 |
| Overweight | 157 | 236 | 108 | 501 |
| Underweight | 65 | 82 | 29 | 176 |
| Total | 781 | 1094 | 453 | 2328 |

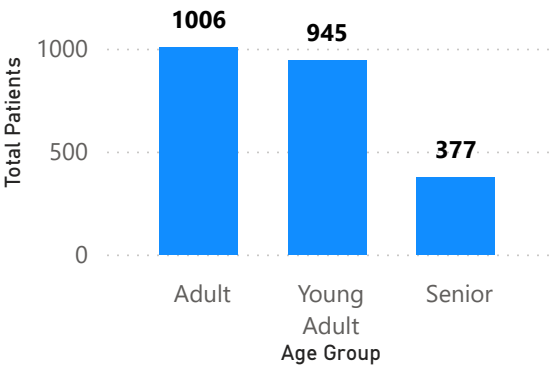
Heart Issues by Age



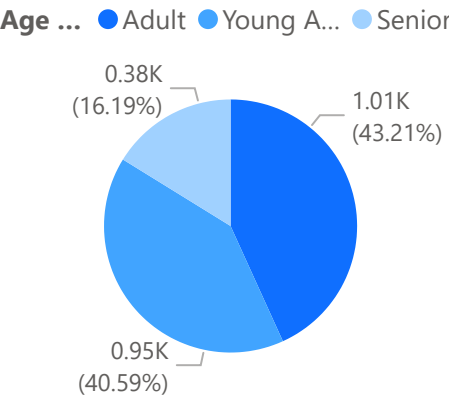
Total Patients by Smoker



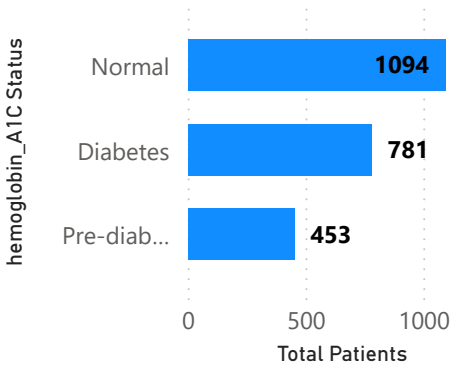
Total Patients by Age Group



Cancer history by Age Group



Total Patients by hemoglobin_A1C Status



Heart Issues by Any Transplants

