

COFFEE SHOP SALES ANALYSIS

MANOJKUMAR J

SALES REPORT

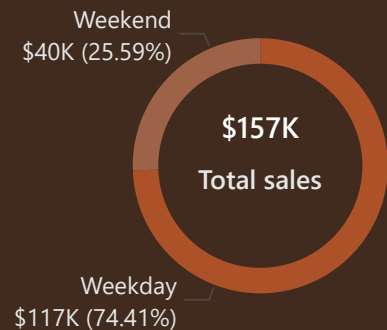
May 2023

May 2023

	Mon	Tue	Wed	Thu	Fri	Sat	Sun
1	2	3	4	5	6	7	
8	9	10	11	12	13	14	
15	16	17	18	19	20	21	
22	23	24	25	26	27	28	
29	30	31					

Visual to see details

sales by Weekday /Weekend



Sales by Store Location

Hell's Kitchen | \$52.60k

▲ +30.5% | +12.3k vs LM

Astoria | \$52.43K

▲ +32.8% | +13.1k vs LM

Lower Manhattan | \$51.70K

▲ +32.0% | +12.5k vs LM

Total sales

\$157K



Total order

33527



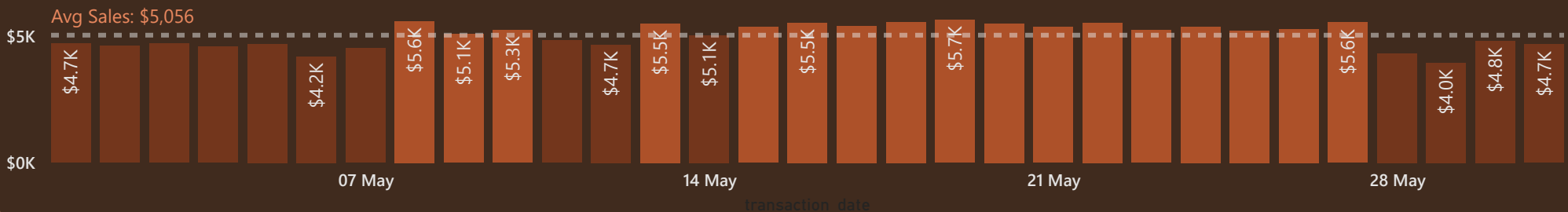
Total Quantity Sold

48233

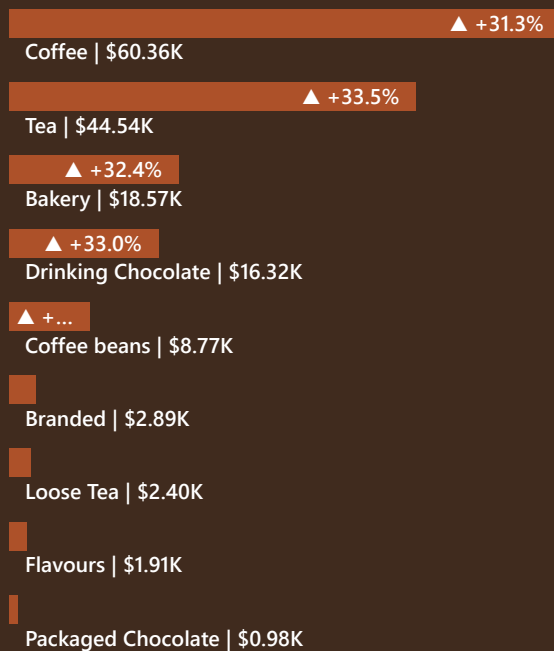
▲ +32.3% | +11.8k vs LM



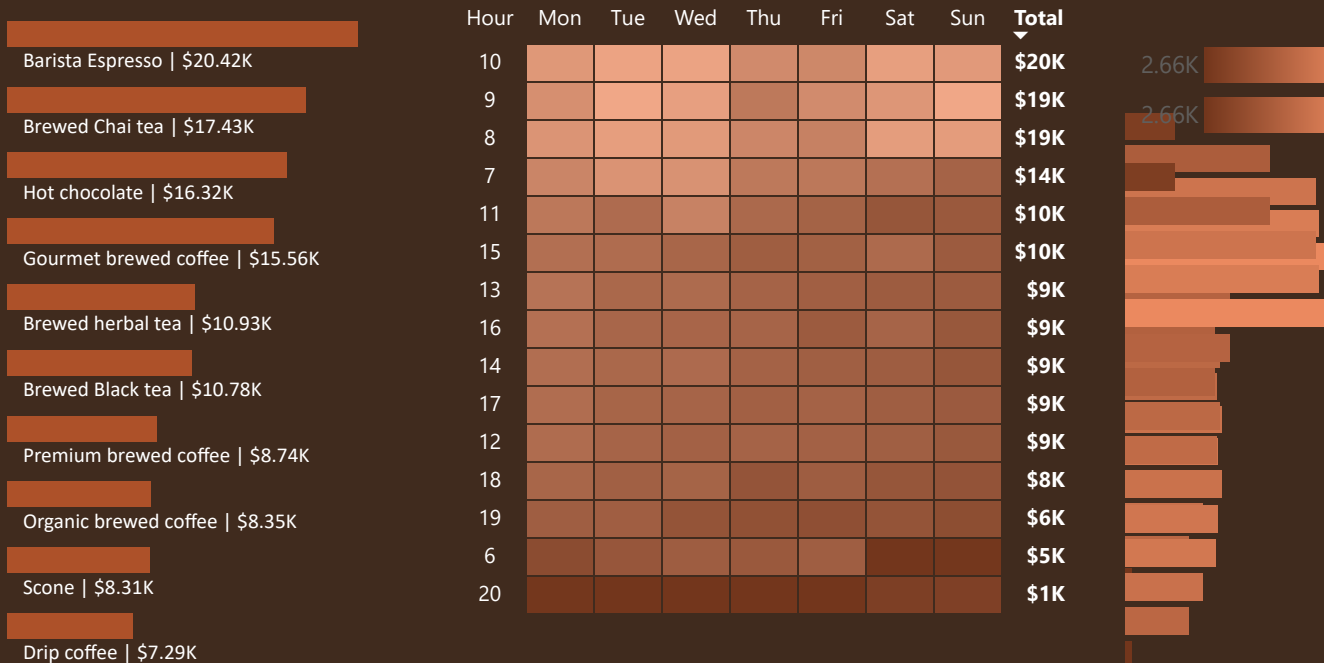
Sales Trend Over Period



Sales by Product Category



Sales by Product Category



01 January 2023

Total sales

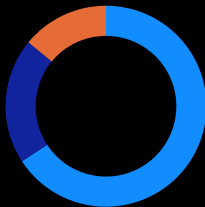
\$6,98,812

Total order

149116

Total Quantity Sold

214470



● Sales

● Qty

● Orders

▼ vs LM

Total sales

Fri

Hour No:12

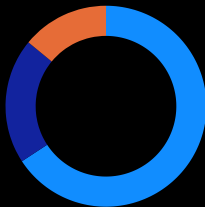
\$6,98,812

Total order

149116

Total Quantity Sold

214470



● Sales

● Qty

● Orders

▼ vs LM