

WALMART SALES DASHBOARD

Total Sales

\$6.7bn

Average Sales

\$1.0M

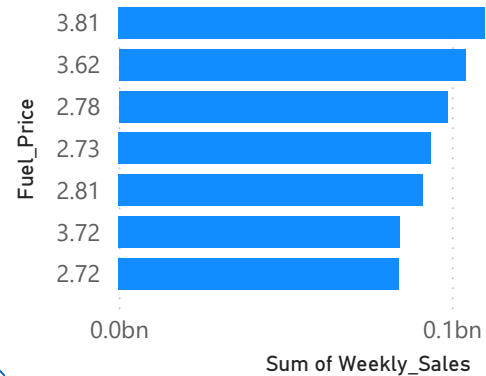
Total Stores

45

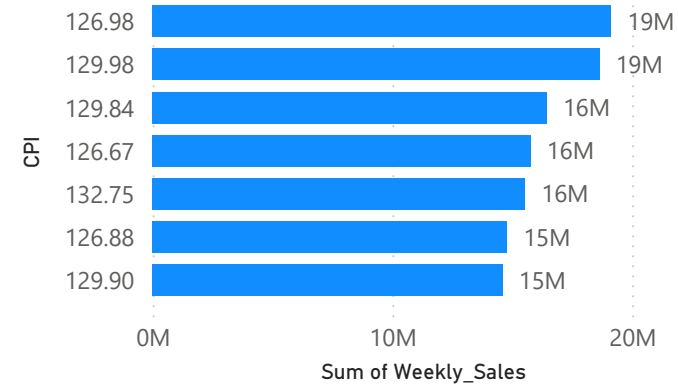
Sales Growth Rate

-18.3...

Effect of fuel price on weekly_sales



Effect Of CPI On Weekly Sales



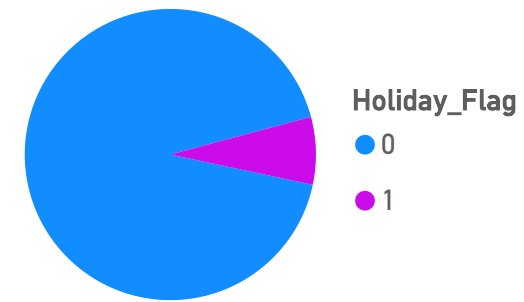
Monthly_Sales



Sales Trend Over Time



Effect of holiday on weekly_sales



Store

- ☐ 1
- ☐ 2
- ☐ 3
- ☐ 4
- ☐ 5
- ☐ 6
- ☐ 7
- ☐ 8