

ANALYSIS OF LOKSABHA ELECTION IN 2019

Gender



☒ Null

☐ FEMALE

Education

- Null
- 5th Pass

Measure Names

	Total Electors
	Winner

TOP 15
15

Winner



7 78

Party

■ AAM

■ AAP

TOP 5
10

Sheet 1

Sheet 2

Sheet 3

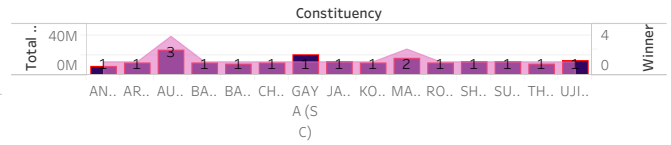
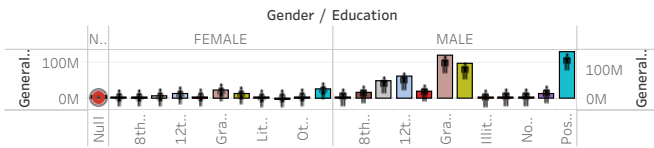
TOTAL WINNERS
539

TOTAL CRIMINAL CASES OF CANDIDATES 2018

TOTAL VOTES
59,42,40,703

CLASSIFYING GENERAL VOTES BY GENDER AND EDUCATIONAL QUALIFICATION

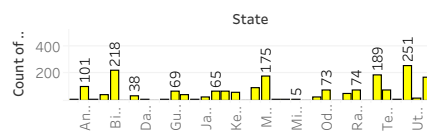
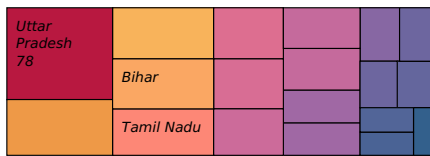
TOTAL ELECTORS AND WINNERS OF EACH CONSTITUENCY



STATE WISE WINNERS

STATE WISE
CANDIDATES
CRIMINAL CASES

SEPERATING STATE WISE GENERAL VOTES AND POSTAL VOTES

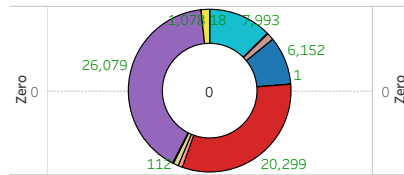
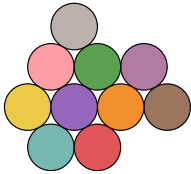


S...	General Votes	Postal Votes
A...	199,675	200
A...	30,748,327	220,376
A...	621,383	24,952
A...	17,391,216	50,318
B...	38,621,504	134,091
C...	436,212	241

TOP WINNERS IN EACH PARTY

POSTAL VOTES OF EACH PARTY

EDUCATIONAL QUALIFICATIONS AND CATEGORY OF WINNERS



Category	Education												
	Null	5t..	8t..	10..	12..	Do..	Gr..	Gr..	Ill..	Lit..	No..	Ot..	Po..
Null	0												
GENERAL		2	8	35	49	17	103	73	1	1	0	14	96
SC		1	1	8	10	6	18	12	0	0	0	1	25
ST				2	10	0	11	14	0	0		2	14