

Supply Chain Report

Overview

Overview

Product

Supplier

SKU

All

Supplier name

All

Total Revenue

\$578K

Total Product Sold

46,099

Total Cost

\$58K

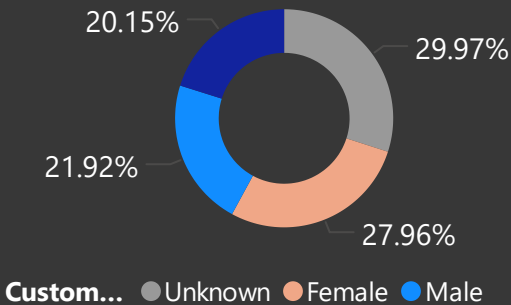
Stock Level

4,777

Order Qty

5K

Total Revenue by Customer demographics

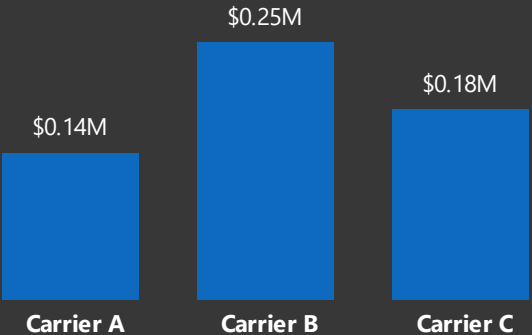


Custom... Unknown Female Male

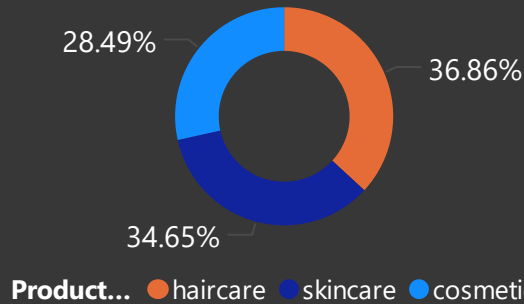
Total Revenue by Product type



Total Revenue by Shipping carriers



Avg Defect Rate% by Product type



Product... haircare skincare cosmetics

Top 5 SKU by Total Revenue



Supplier name	Avg Profit Margin%
Supplier 3	91.07
Supplier 2	87.23
Supplier 5	85.33
Supplier 1	84.11
Supplier 4	84.11

Supply Chain  
Report

Product Insight

Overview

Product

Supplier


SKU

All

Supplier name

All

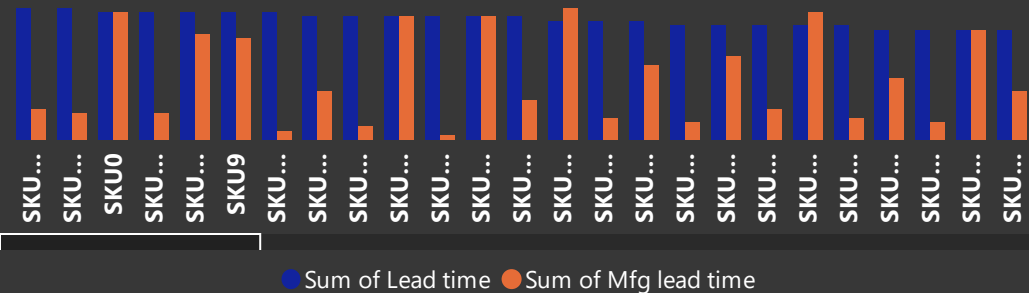
Order Quantities



Stock Level



Lead time



Total Revenue

\$578K

Total Product...

46,099

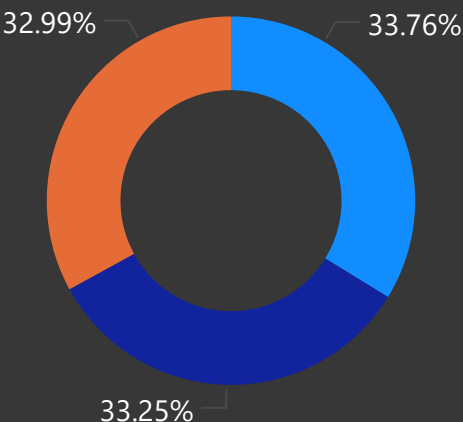
Stock Level

4,777

Order Qty

4,922

Avg Profit Margin% by Product type



Product ... cosmetics skincare haircare

Price and Total Product Sold by SKU and Product type



Supply Chain  
Report

Supplier Insight

Overview

Product

Supplier

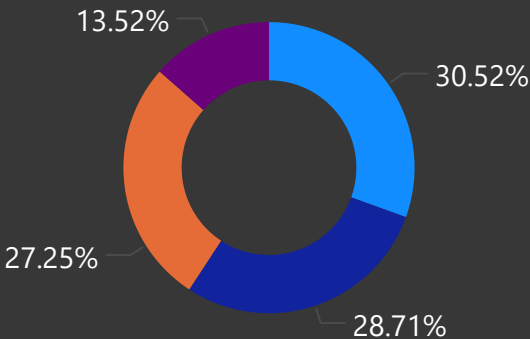
SKU

All

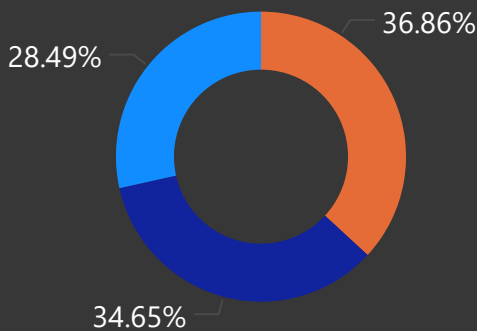
Supplier name

All

Total Cost by Transportation modes



Avg Defect Rate% by Product type



Supplier analysis

Sum of Costs Sum of Mfg costs Sum of Shippi...

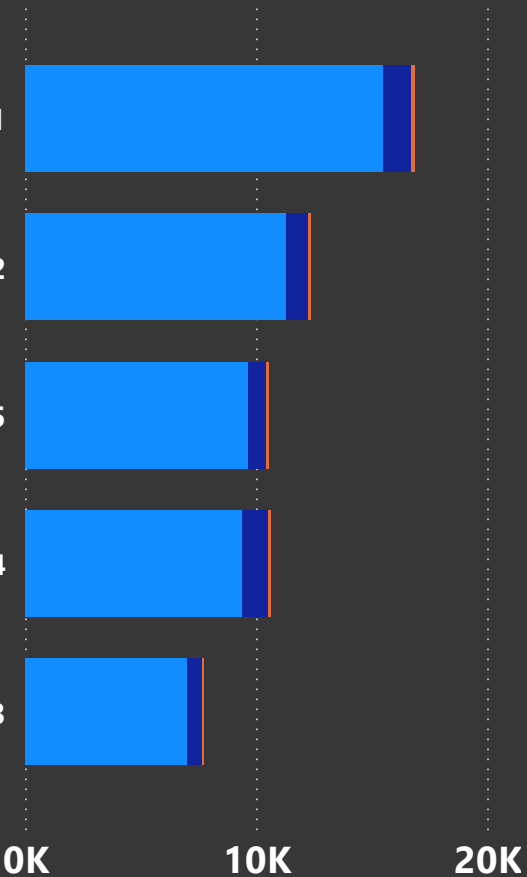
Supplier 1

Supplier 2

Supplier 5

Supplier 4

Supplier 3



Supplier name

Stock Level

Supplier 3	654
Supplier 5	898
Supplier 2	1,022
Supplier 4	1,061
Supplier 1	1,142

Profit Margin by Defect rate

