

Total Employees

1470

Attrition

237

Attrition Percentage

16.1%

Average Age


36.92

Average year in company

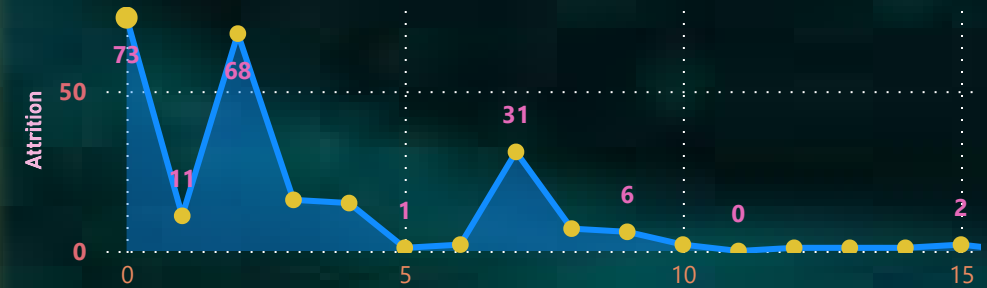
7.01

HR-EMPLOYEE ATTRITION DASHBOARD

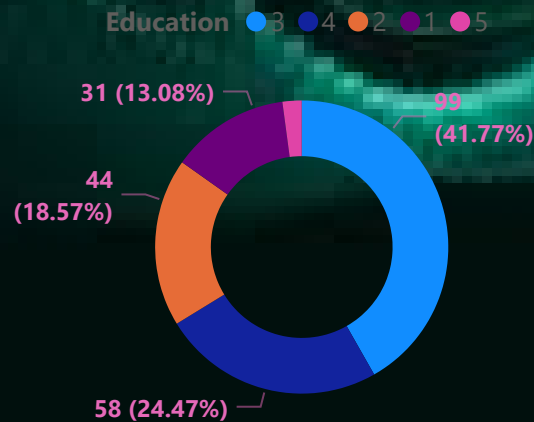
Sum of Attrition by JobLevel and JobRole_Human Resources



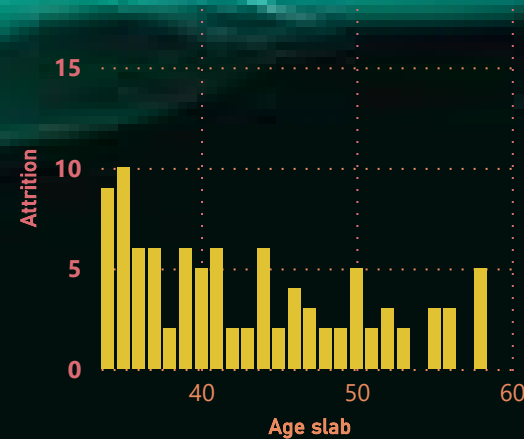
Sum of Attrition by YearsInCurrentRole



Sum of Attrition by Education



Sum of Attrition by Age group



Sum of Attrition by PercentSalaryHike

