

MESS & HOSTEL ALLOTMENT



Developed by:-



M.B.SAI AIDTYA

INSTALLATION INSTRUCTIONS TO SET UP THE PROJECT FROM SCRATCH


- Python Must be installed on your computer.
- All the packages mentioned in **requirements.txt(github repo)** must be installed in your local to run the project locally.
- --> Simply Run "**pip install -r requirements.txt**" in command prompt in the directory containing **requiremnets.txt** file & all packages will be downloaded automatically



COMPLETE STEPS TO RUN YOUR PROJECT

- Once, all the packages are installed, Simply download all the code from github run the "**wsgi.py**" in local & the website will be opened in **localhost**.

FRAMEWORKS USED:-

- HTML, CSS , JAVASCRIPT, BOOTSTRAP (**for Frontend**)
 - FLASK(MVC) (**for Backend**)
- 




ABOUT THE PROJECT

- The Project(Website) has two main dashboards:-

--> MESS DASHBOARD

--> HOSTEL DASHBOARD

- The UI/UIX has been made in such a way that all the processes to book a mess or hostel will be automatically understood by the User.
- 



ABOUT THE PROJECT

--> GITHUB PROJECT LINK

--> VIDEO EXPLANATION LINK

--> LIVE PROJECT LINK (DEPLOYED INTO HEROKU)

