

Filter By City

All

Filter By Room T...

All

Jul 24

Jun 24

May 24

W 19

W 20

W 21

W 22

W 23

W 24

W 25

W 26

W 27

W 28

W 29

W 30

W 31

1.7bn

Revenue

70

Realisation%

735K

RevPar

57.87

Occupancy %

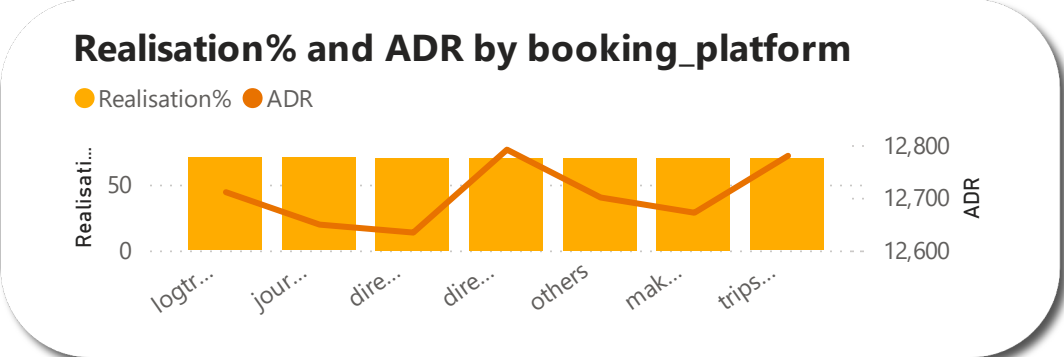
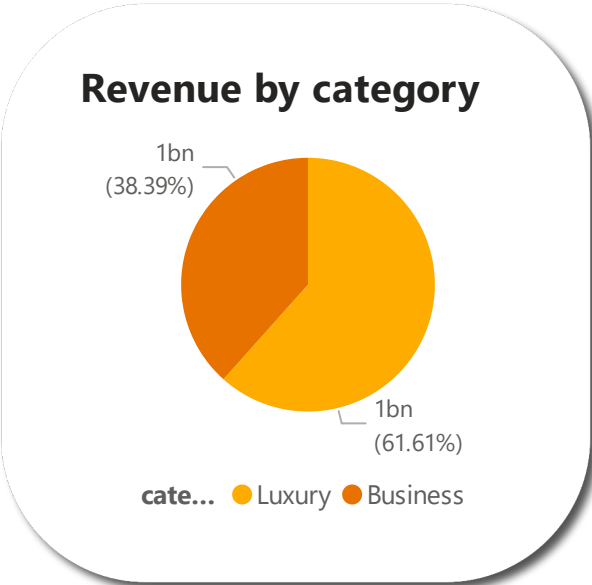
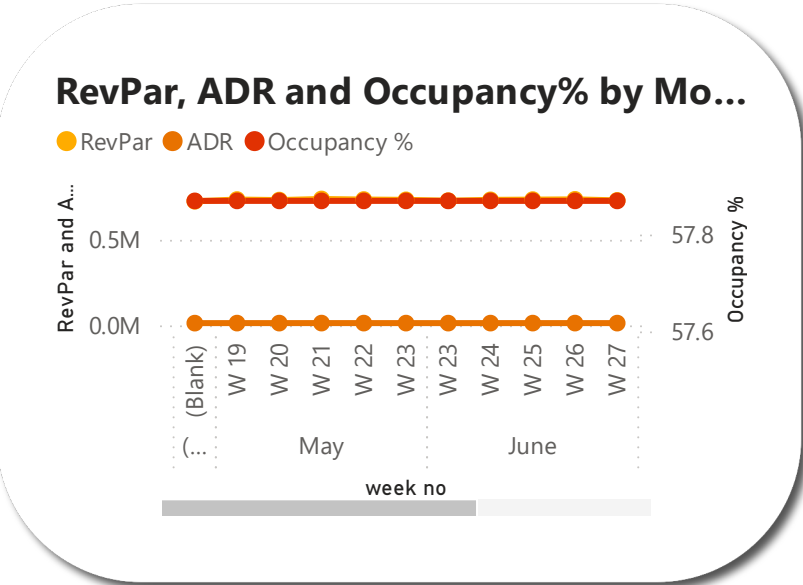
2.53K

DSRN

12.7K

ADR

day_type	Occupancy %	RevPar	Realisation%
weekend	57.87	735,518.35	69.95
weekday	57.87	734,990.47	70.31
	57.87	725,019.66	68.84
Total	57.87	734,715.20	70.15



property_id	property_name	city	Revenue	Total Bookings	RevPar	Occupancy %	ADR
16559	Atliq Exotica	Mumbai	118M	7338	1,064,035.38	65.92	16,100
17563	Atliq Palace	Mumbai	102M	6337	1,060,943.56	66.23	16,000
17559	Atliq Exotica	Mumbai	94M	6142	1,011,585.99	66.10	15,300
16563	Atliq Palace	Delhi	89M	7147	828,093.63	66.40	12,400
17560	Atliq City	Mumbai	88M	6013	777,626.51	53.14	14,600
19562	Atliq Bay	Bangalore	82M	5812	933,463.99	65.81	14,100
19560	Atliq City	Bangalore	82M	5979	898,949.77	65.65	13,600
17558	Atliq Grands	Mumbai	75M	5036	796,363.41	53.67	14,800
Total			1709M	134590	734,715.20	57.87	12,600

Filter By Room ...

All

Filter By City

All

Filter By Status

All

Filter By Platfor...

All

Filter By Month

All

Revenue

2bn

Occupancy

58

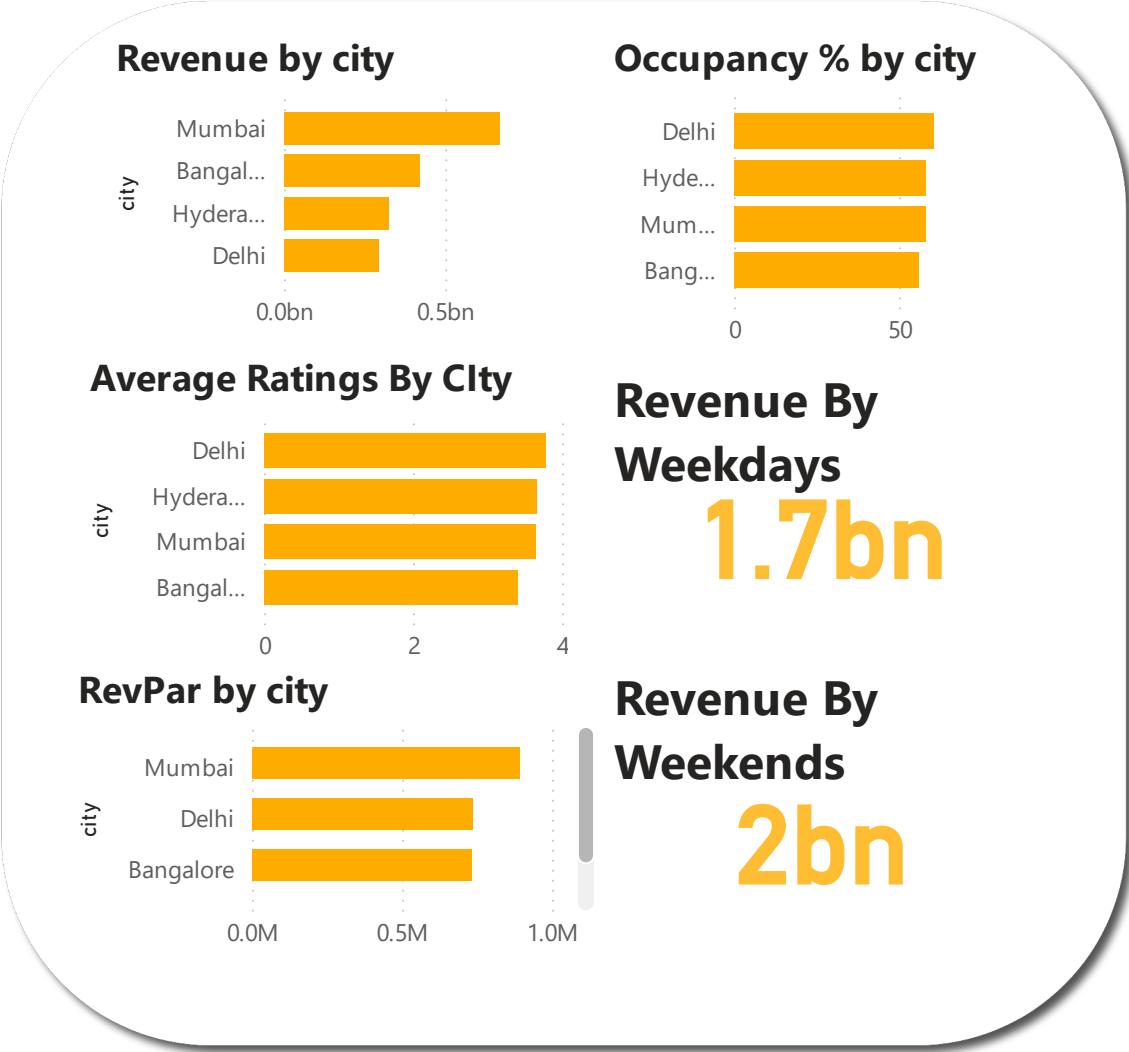
Average Ratings Given

0.00

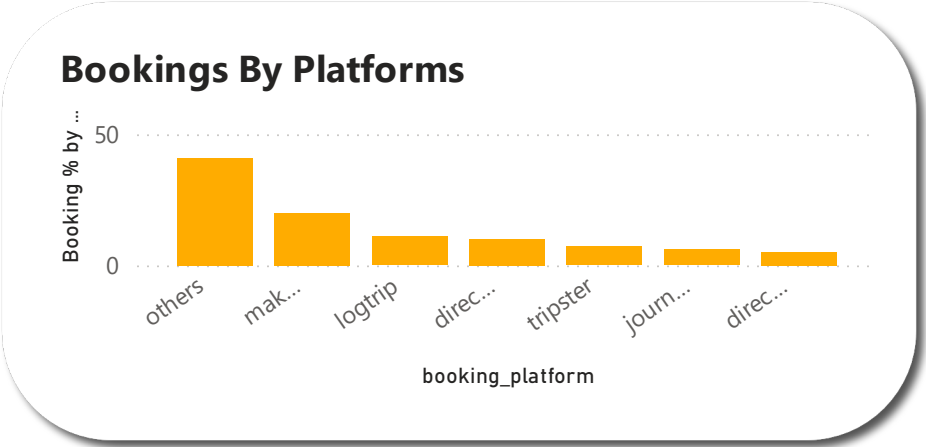
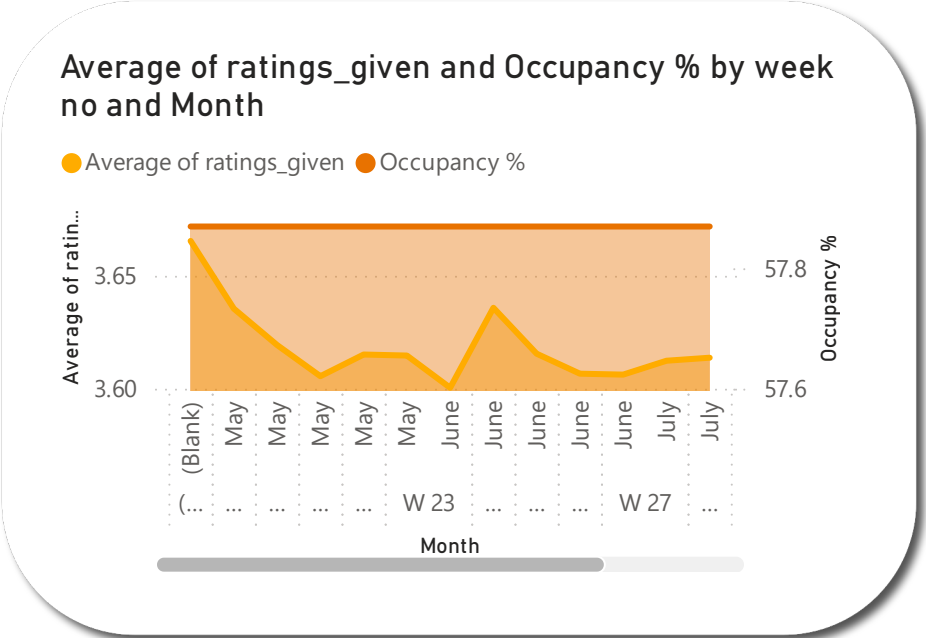
3.62

7.24

7.24



Hotel Dashboard



Filter By City

All

Filter By Ro...

All

Filter by Ava...

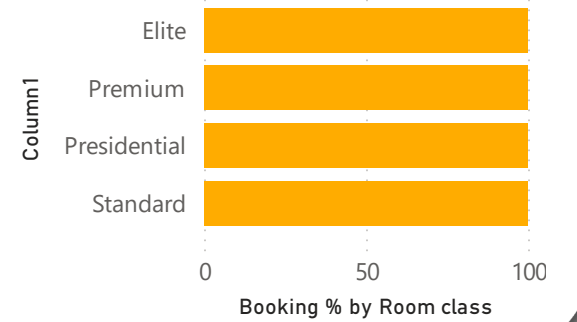
All

Filter By Pla...

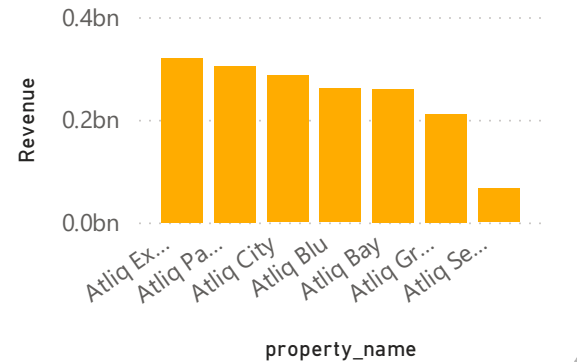
All

property_id	property_name	city	Average of ratings_given	Occupancy %	Cancellation %	Revenue
16558	Atliq Grands	Delhi	4.25	65.91	0.25	36
16559	Atliq Exotica	Mumbai	4.32	65.92	0.25	118
16560	Atliq City	Delhi	3.01	53.70	0.24	54
16561	Atliq Blu	Delhi	4.28	65.78	0.26	57
16562	Atliq Bay	Delhi	3.07	53.46	0.25	56
16563	Atliq Palace	Delhi	4.27	66.40	0.25	89
17558	Atliq Grands	Mumbai	3.05	53.67	0.26	74
17559	Atliq Exotica	Mumbai	4.32	66.10	0.24	93
17560	Atliq City	Mumbai	3.04	53.14	0.25	87
17561	Atliq Blu	Mumbai	4.30	66.28	0.25	73
17562	Atliq Bay	Mumbai	2.36	44.84	0.25	57
17563	Atliq Palace	Mumbai	4.29	66.23	0.24	107
17564	Atliq Seasons	Mumbai	2.29	44.62	0.25	66
18558	Atliq Grands	Hyderabad	3.07	53.45	0.25	46
18559	Atliq Exotica	Hyderabad	2.33	44.63	0.24	47
18560	Atliq City	Hyderabad	4.26	66.19	0.24	67
18561	Atliq Blu	Hyderabad	4.25	65.60	0.24	56
18562	Atliq Bay	Hyderabad	4.30	65.87	0.25	69
18563	Atliq Palace	Hyderabad	3.07	52.98	0.26	44
19558	Atliq Grands	Bangalore	2.36	44.40	0.25	54
19559	Atliq Exotica	Bangalore	3.05	53.83	0.24	60
Total			3.62	57.87	0.25	1704

Booking% By Room Class

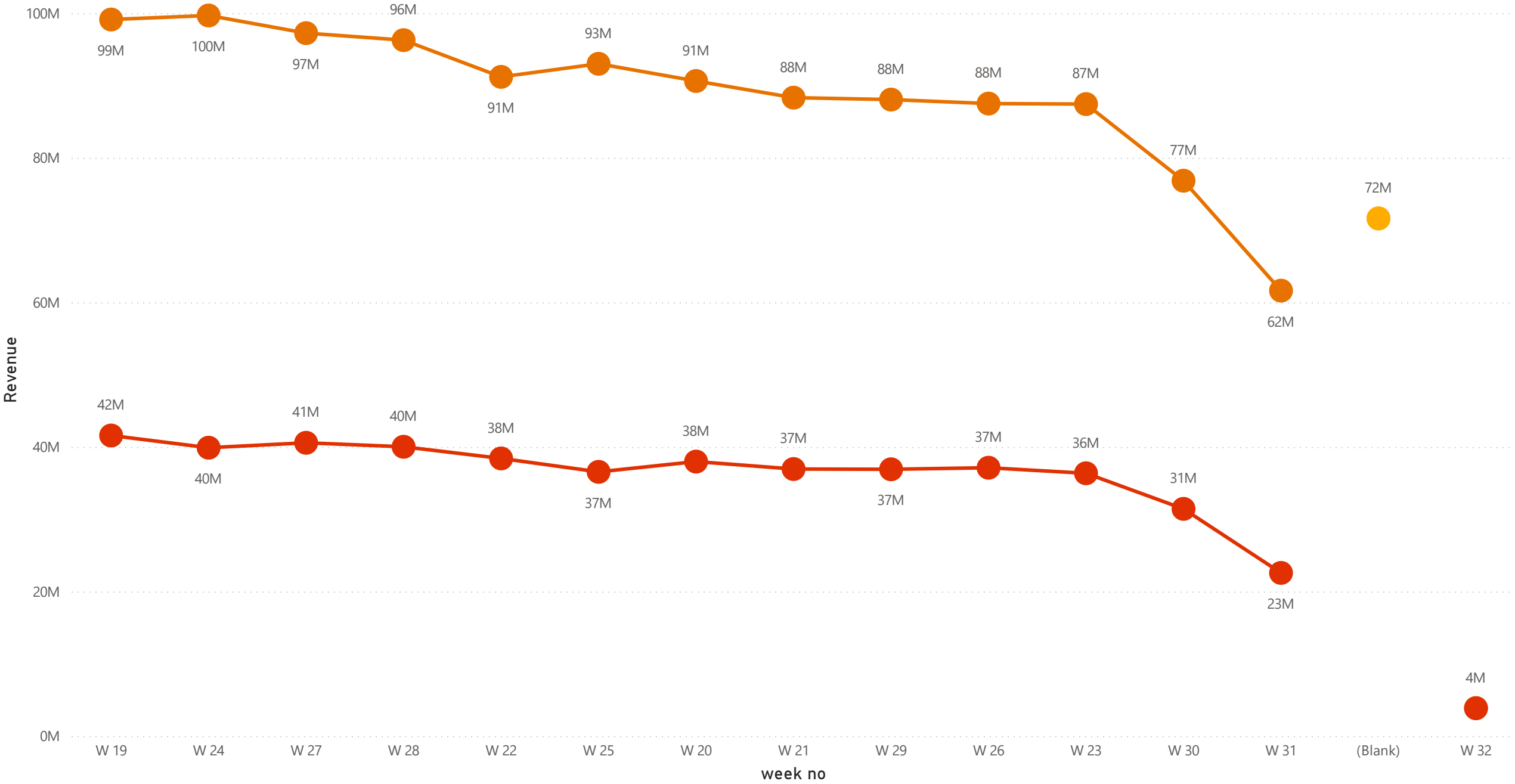


Revenue by property_name



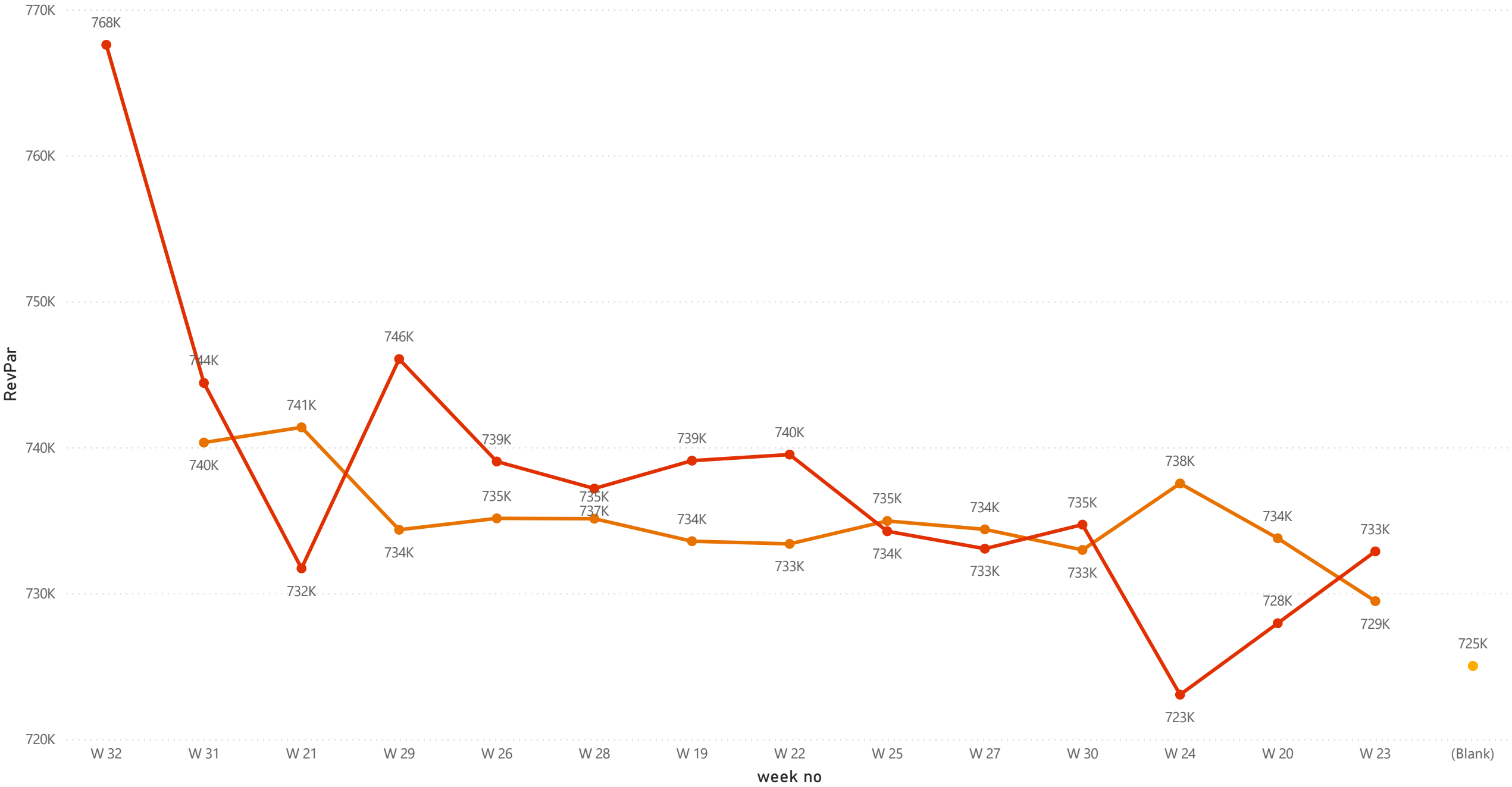
Revenue by week no and day_type

day_type (Blank) weekday weekend

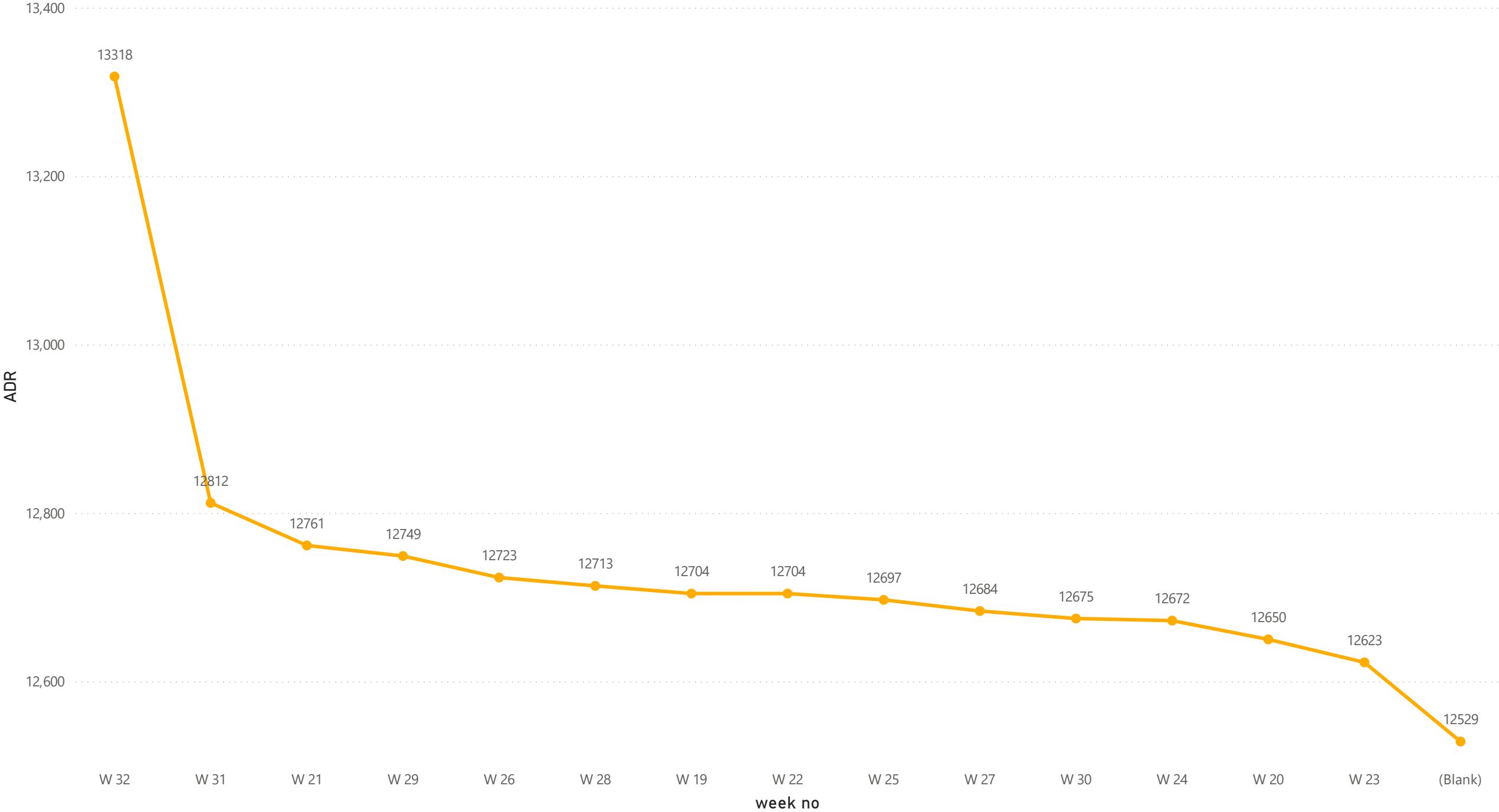


RevPar by week no and day_type

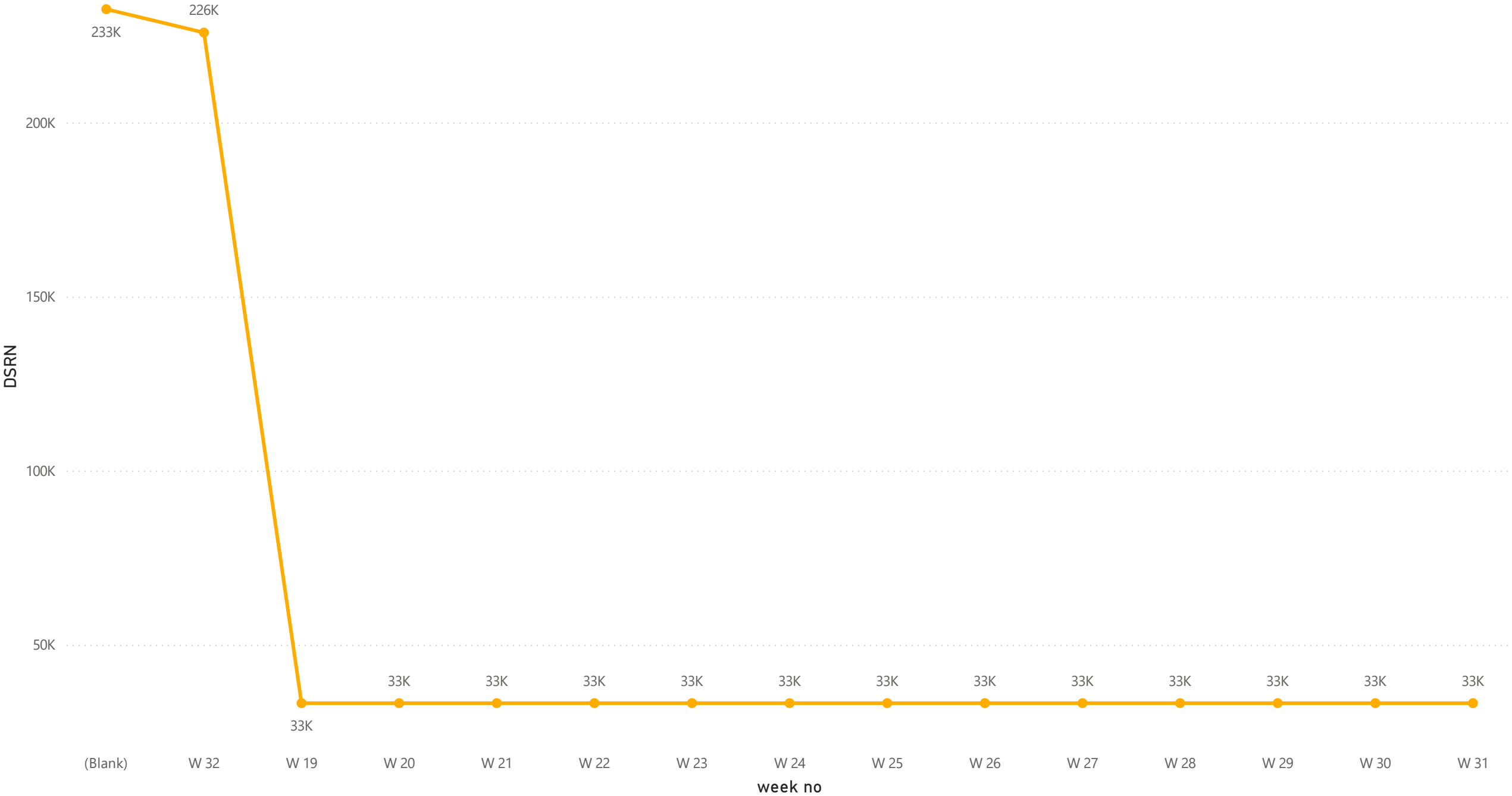
day_type (Blank) weekday weekend



ADR by week no

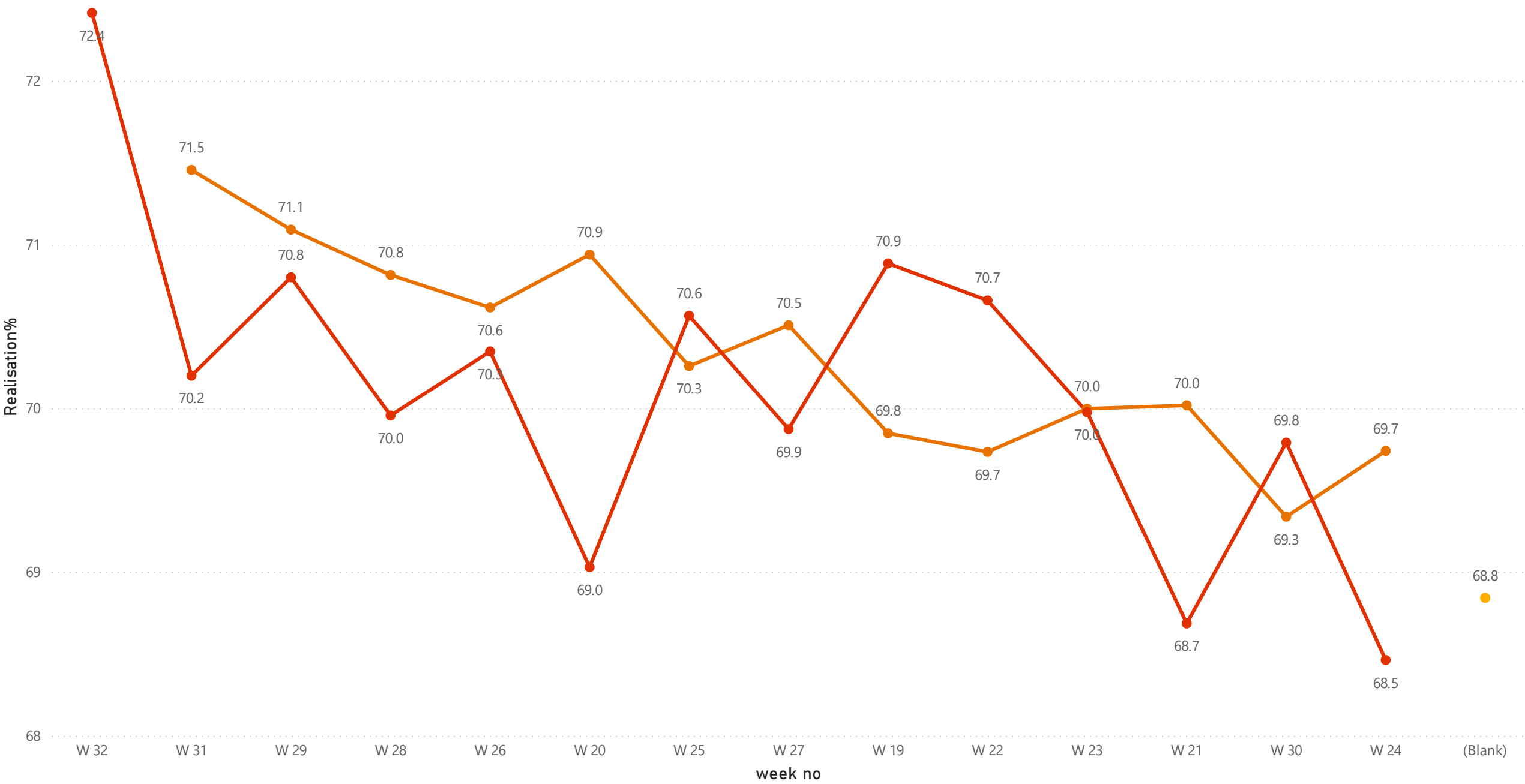


DSRN by week no



Realisation% by week no and day_type

day_type (Blank) weekday weekend



Occupancy % by week no and day_type

day_type (Blank) weekday weekend

