
Arsenal's Invincible Legacy vs. Today's Premier League

A Performance & Disciplinary Analysis (2003-04 & 2023-24)



Comparing Arsenal's performance and disciplinary records from their unbeaten season to their current form, with a broader view on Premier League trends.

Introduction

This presentation examines Arsenal's legendary 2003-04 season, during which they went unbeaten, alongside their current 2023-24 season. We compare Arsenal's key performance metrics (goals, shots, corners) and disciplinary data (fouls, yellow and red cards). We also explore broader trends in the Premier League's disciplinary data over the two periods.

Club	MP	W	D	L	GF	GA	GD	Pts		
1 Arsenal	38	26	12	0	73	26	47	90		
2 Chelsea	38	24	7	7	67	30	37	79		
3 Man United	38	23	6	9	64	35	29	75		
4 Liverpool	38	16	12	10	55	37	18	60		
5 Newcastle	38	13	17	8	52	40	12	56		
6 Aston Villa	38	15	11	12	48	44	4	56		
7 Charlton	38	14	11	13	51	51	0	53		
8 Bolton	38	14	11	13	48	56	-8	53		
9 Fulham	38	14	10	14	52	46	6	52		
10 Birmingham	38	12	14	12	43	48	-5	50		
11 Middlesbrough	38	13	9	16	44	52	-8	48		
12 Southampton	38	12	11	15	44	45	-1	47		
13 Portsmouth	38	12	9	17	47	54	-7	45		
14 Tottenham	38	13	6	19	47	57	-10	45		
15 Blackburn Ro...	38	12	8	18	51	59	-8	44		
16 Man City	38	9	14	15	55	54	1	41		
17 Everton	38	9	12	17	45	57	-12	39		
18 Leicester City	38	6	15	17	48	65	-17	33		
19 Leeds United	38	8	9	21	40	79	-39	33		
20 Wolves	38	7	12	19	38	77	-39	33		

Club	MP	W	D	L	GF	GA	GD	Pts	Last 5
1 Man City	38	28	7	3	96	34	62	91	✓✓✓✓✓
2 Arsenal	38	28	5	5	91	29	62	89	✓✓✓✓✓
3 Liverpool	38	24	10	4	86	41	45	82	✓✗✓✓✓
4 Aston Villa	38	20	8	10	76	61	15	68	✓✓✗✗✗
5 Tottenham	38	20	6	12	74	61	13	66	✗✗✗✓✓
6 Chelsea	38	18	9	11	77	63	14	63	✓✓✓✓✓
7 Newcastle	38	18	6	14	85	62	23	60	✓✓✓✗✓
8 Man United	38	18	6	14	57	58	-1	60	✗✗✗✓✓
9 West Ham	38	14	10	14	60	74	-14	52	✗✗✗✗✗
10 Crystal Palace	38	13	10	15	57	58	-1	49	✓✓✓✓✓
11 Brighton	38	12	12	14	55	62	-7	48	✓✗✓✗✗
12 Bournemouth	38	13	9	16	54	67	-13	48	✓✓✗✗✗
13 Fulham	38	13	8	17	55	61	-6	47	✗✗✗✗✓
14 Wolves	38	13	7	18	50	65	-15	46	✓✓✗✗✗
15 Everton	38	13	9	16	40	51	-11	40	✓✓✓✗✗
16 Brentford	38	10	9	19	56	65	-9	39	✓✗✗✗✗
17 Nottm Forest	38	9	9	20	49	67	-18	32	✗✗✗✓✓
18 Luton Town	38	6	8	24	52	85	-33	26	✗✗✗✗✗
19 Burnley	38	5	9	24	41	78	-37	24	✗✓✗✗✗
20 Sheffield United	38	3	7	28	35	104	-69	16	✗✗✗✗✗

Qualification/Relegation

UEFA Champions League group stage

Europa League group stage

Relegation

Last 5 matches

Win

Draw

Loss

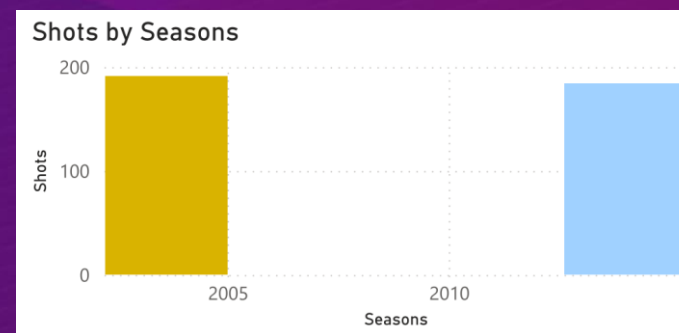
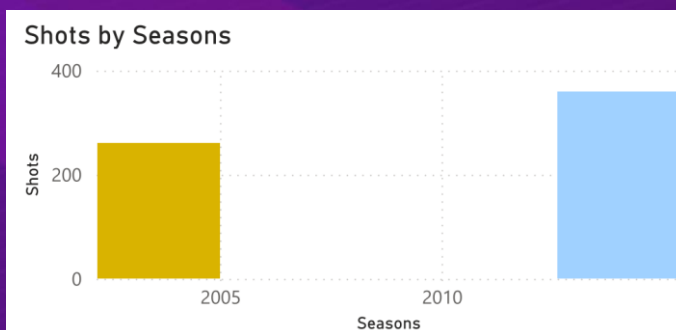
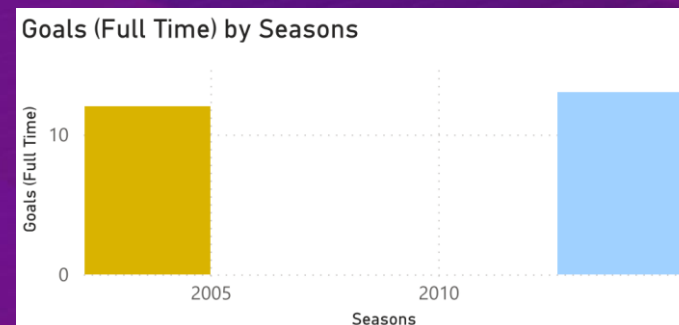
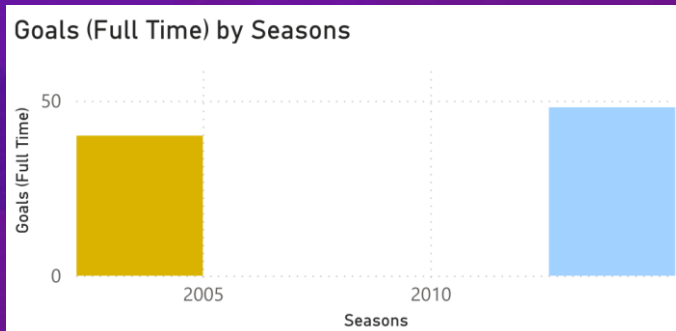
Key Focus:

- How Arsenal's **Invincible season** stands out in football history.
- The **runners-up finish** in 2022-23, just two points behind Manchester City.
- Arsenal's performance and discipline in the 2023-24 season, compared to the broader Premier League.

Arsenal's Performance: 2003-04 vs. 2023-24

In the **2003-04 season**, Arsenal dominated the league with efficient offensive play, converting a high number of shots into goals. Their ability to generate corner kicks and create goal-scoring opportunities through set-pieces was critical.

In the **2023-24 season**, Arsenal maintains a strong offensive presence with similar numbers of shots and corners. However, goal conversion rates suggest that modern defences have become tougher, resulting in fewer goals despite high shot counts.



Explanation: The 2003-04 Invincible squad was efficient, scoring more goals from fewer chances. Today's Arsenal is creating more opportunities but converting fewer, a sign of both tactical evolution and stiffer competition.

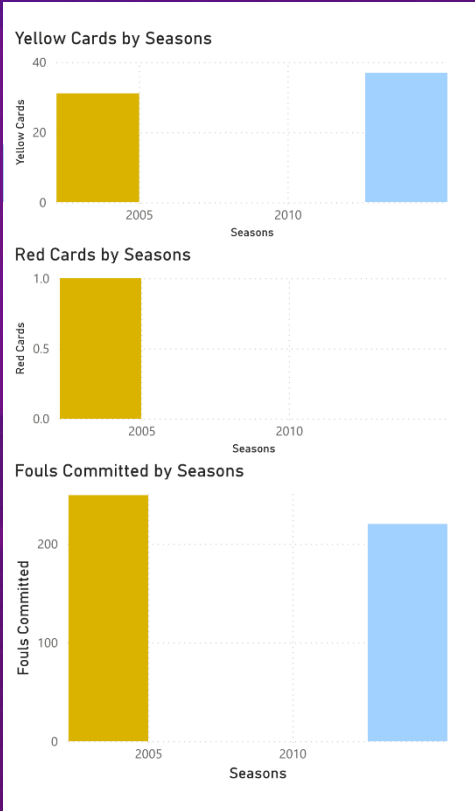
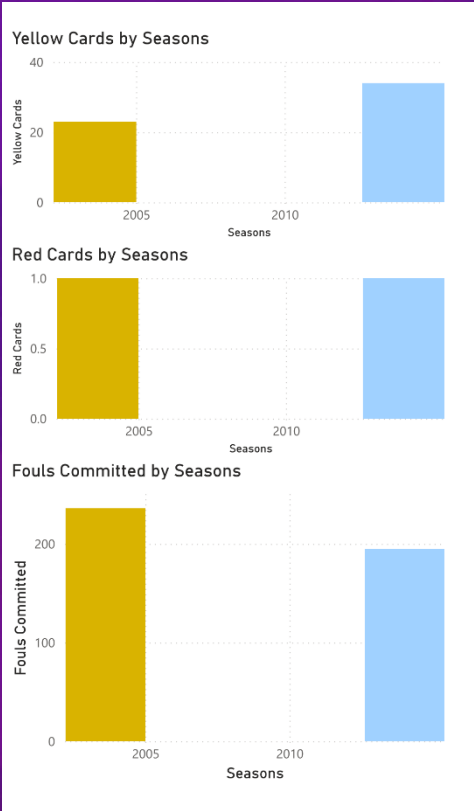
Key Metrics:

- ⚽ Goals
- ⚽ Shots & Shots on Target
- ⚽ Corners

Arsenal's Disciplinary Records: 2003-04 vs. 2023-24




During the Invincible season, Arsenal had a controlled approach to discipline, committing fewer fouls and receiving fewer yellow and red cards. This allowed the team to keep momentum without losing players to suspensions.

In 2023-24, the disciplinary record shows more **yellow cards** being handed out to Arsenal players, reflecting tighter refereeing and more aggressive gameplay. However, **red cards** remain low, indicating that while the team may push the limits, they are still able to avoid serious infractions.



Explanation: The rise in yellow cards in 2023-24 can be attributed to modern football's high-intensity environment and stricter enforcement of minor fouls. The low number of red cards shows that Arsenal continues to manage serious offences well.

Key Metrics:

-  Fouls Committed
-  Yellow Cards
-  Red Cards

Premier League Disciplinary Trends: 2003-04 vs. 2023-24

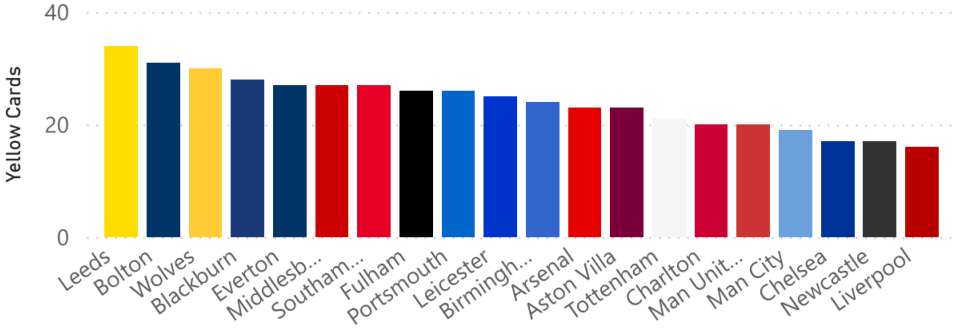
Across the Premier League, fouls have slightly decreased, but yellow cards have increased since 2003-04. This trend suggests a shift towards a less physical, more technical style of play. Red cards, while still rare, have not risen significantly, reflecting disciplined defending in high-pressure games.

Explanation: The overall rise in yellow cards reflects the modern game's tighter officiating standards. Fewer fouls may indicate that teams are focusing on more technical, possession-based play to avoid unnecessary physical confrontations.

Key Metrics:

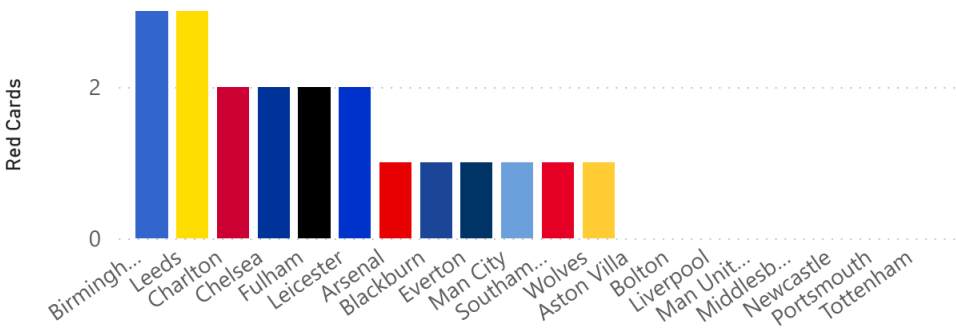
-  Premier League Fouls
-  Yellow Cards
-  Red Cards

Yellow Cards by HomeTeam - '03/04



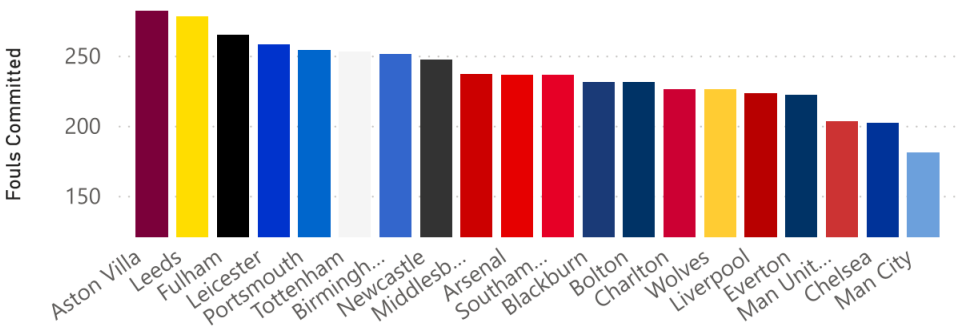
HomeTeam - '03/04

Red Cards by HomeTeam - '03/04



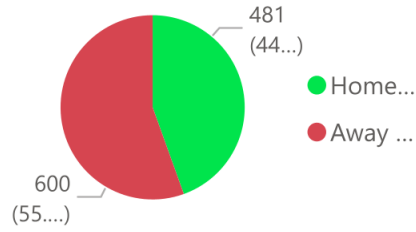
HomeTeam - '03/04

Fouls Committed by HomeTeam - '03/04

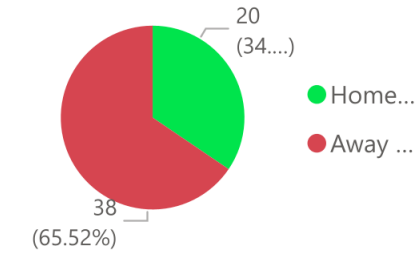


HomeTeam - '03/04

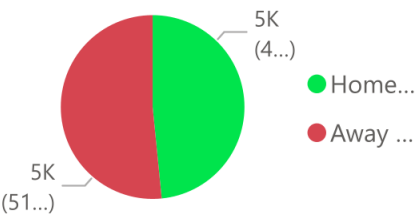
Home Team and Away Team Yellow Cards



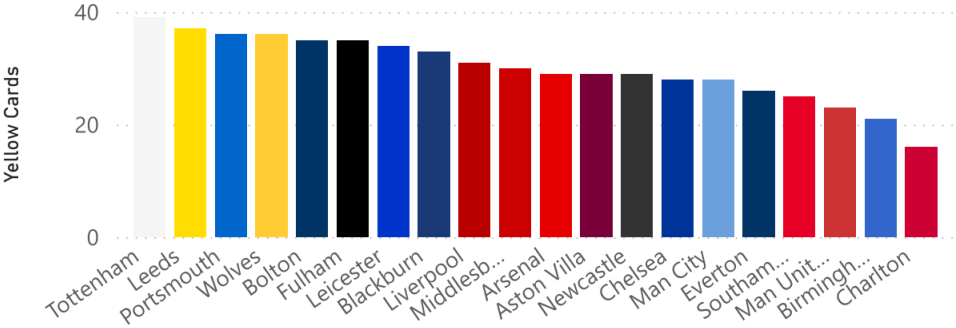
Home Team and Away Team Red Cards



Home Team and Away Team Fouls Committed

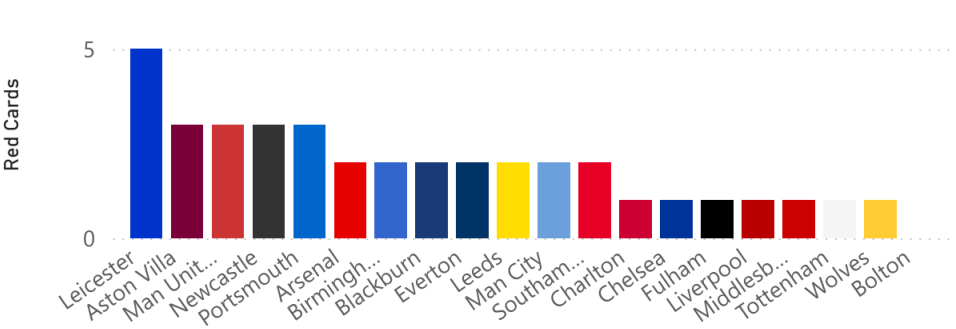


Yellow Cards by AwayTeam - '03/04



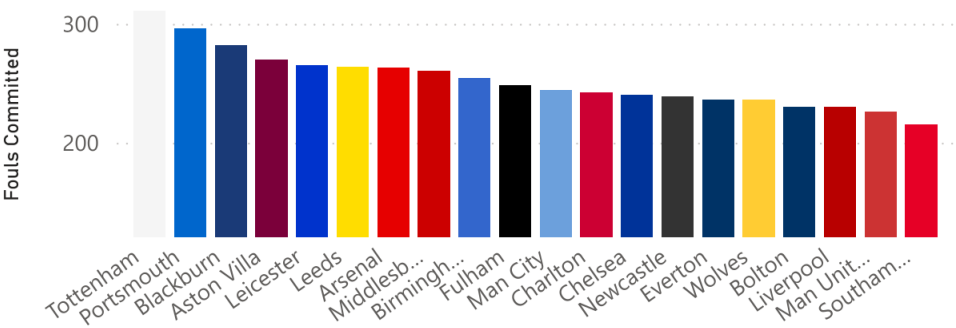
AwayTeam - '03/04

Red Cards by AwayTeam - '03/04



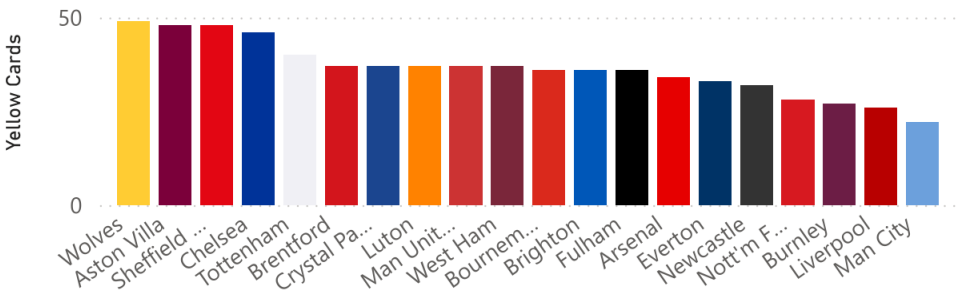
AwayTeam - '03/04

Fouls Committed by AwayTeam - '03/04



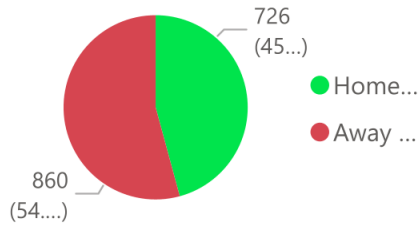
AwayTeam - '03/04

Yellow Cards by HomeTeam - '23/24

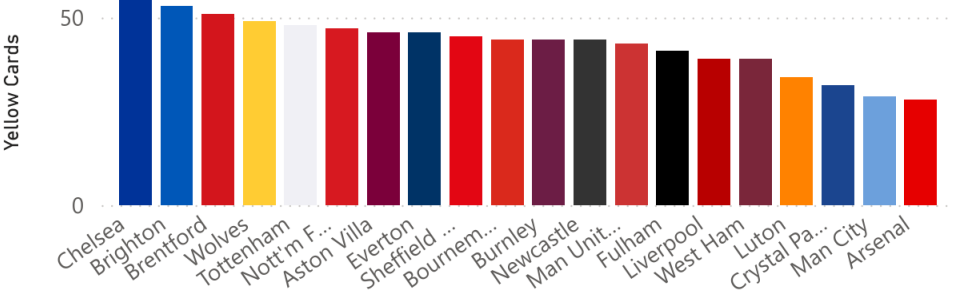


HomeTeam - '23/24

Home Team and Away Team Yellow Cards

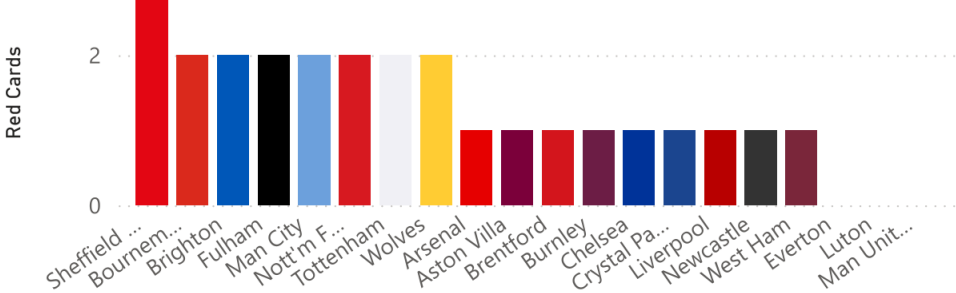


Yellow Cards by AwayTeam - '23/24



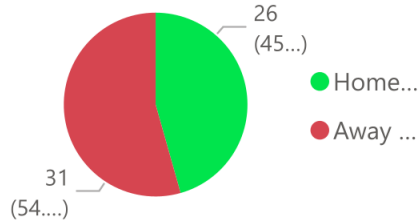
AwayTeam - '23/24

Red Cards by HomeTeam - '23/24

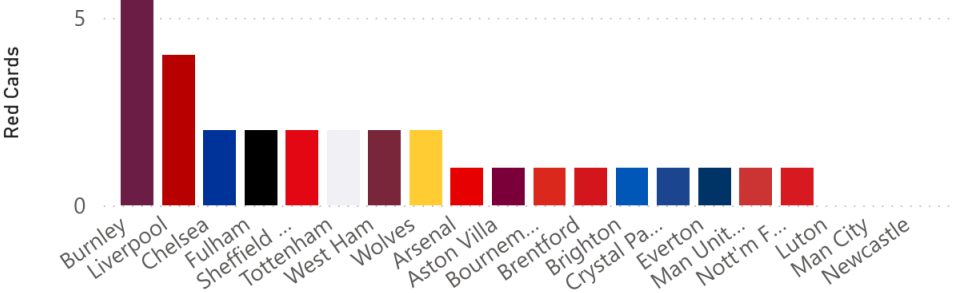


HomeTeam - '23/24

Home Team and Away Team Red Cards

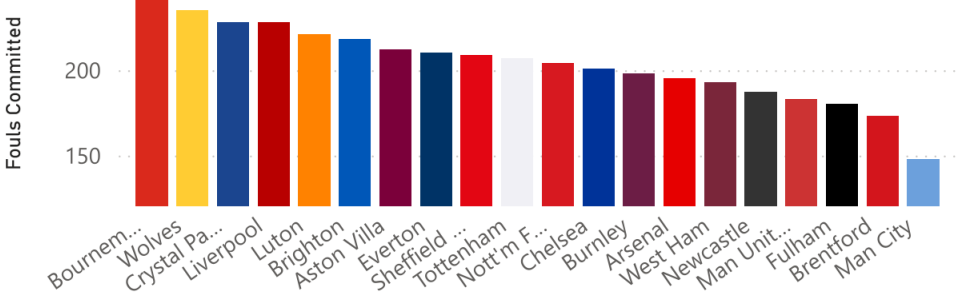


Red Cards by AwayTeam - '23/24



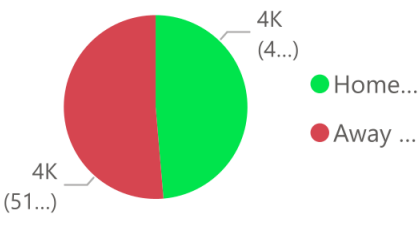
AwayTeam - '23/24

Fouls Committed by HomeTeam - '23/24

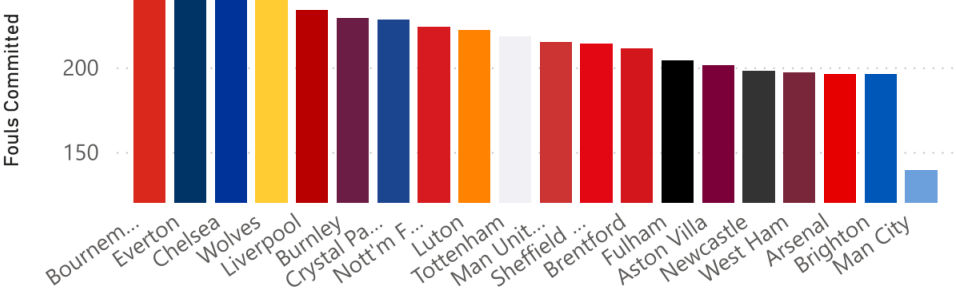


HomeTeam - '23/24

Home Team and Away Team Fouls Committed



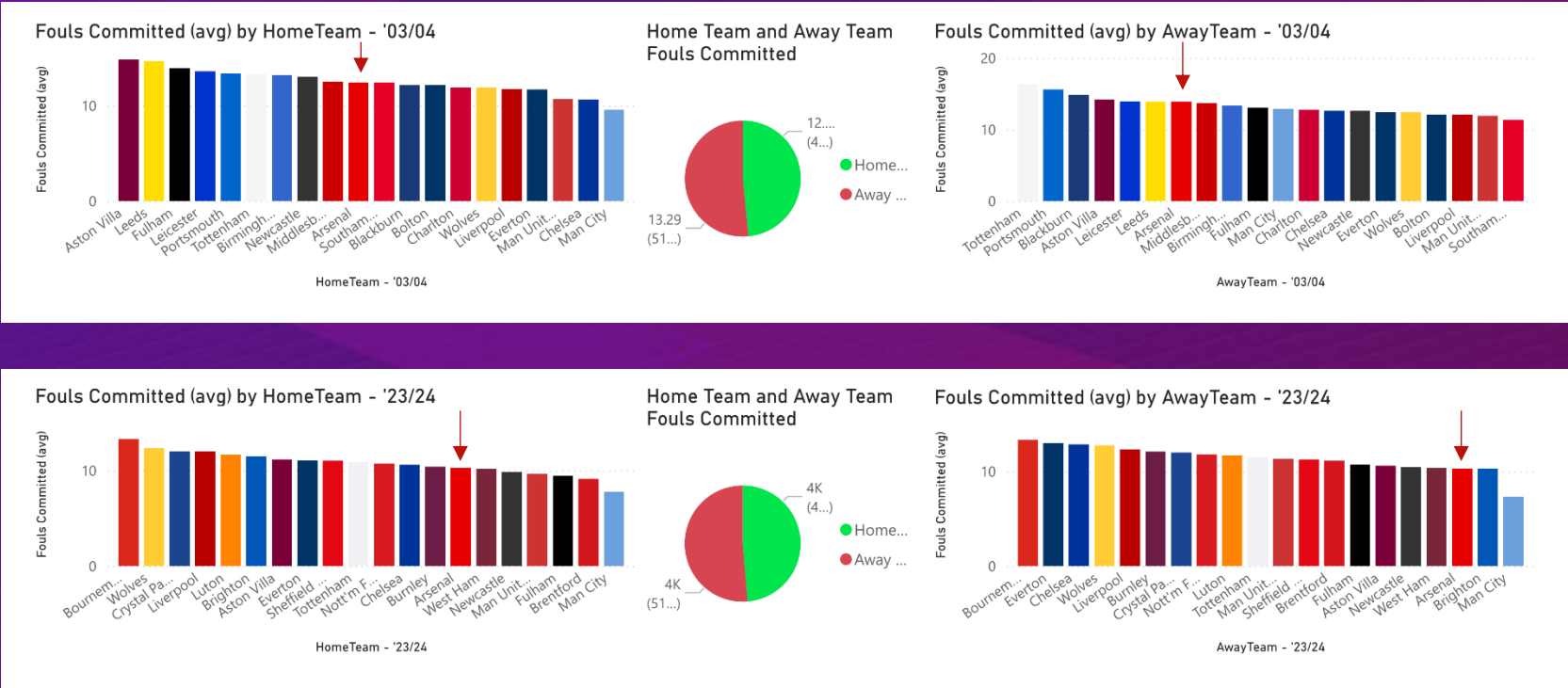
Fouls Committed by AwayTeam - '23/24



AwayTeam - '23/24

Comparison of Fouls Committed: Arsenal vs. Premier League

Arsenal has consistently committed fewer fouls compared to the Premier League average, especially in 2023-24. This suggests a more tactical and disciplined approach to defending. The Premier League trend shows a general decline in fouls, likely due to stricter refereeing and evolving strategies.



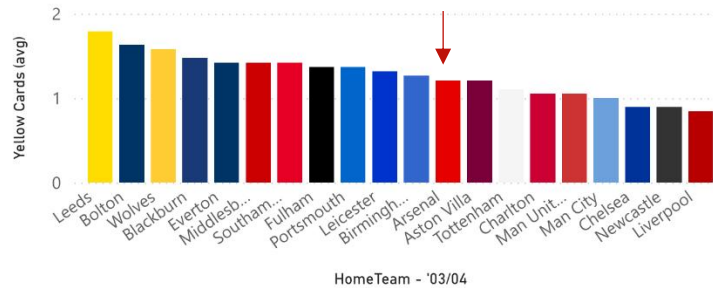
Explanation: Arsenal's ability to maintain a low foul count while competing at the highest level is a testament to their tactical discipline. This contrasts with the league-wide reduction in fouls, indicating a broader shift in how teams approach defensive play.

Yellow and Red Cards: Arsenal vs. Premier League

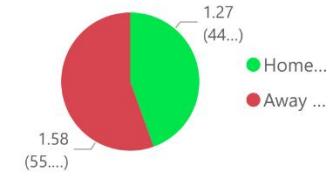
Arsenal's rise in yellow cards reflects a broader Premier League trend where minor infractions are penalised more often. However, Arsenal remains below the league average in both yellow and red cards, indicating that while the game has become more intense, Arsenal continues to play within acceptable limits.

Explanation: The increase in yellow cards is a reflection of the modern game's demands, but the relatively low number of red cards suggests that Arsenal's defensive discipline remains a key strength.

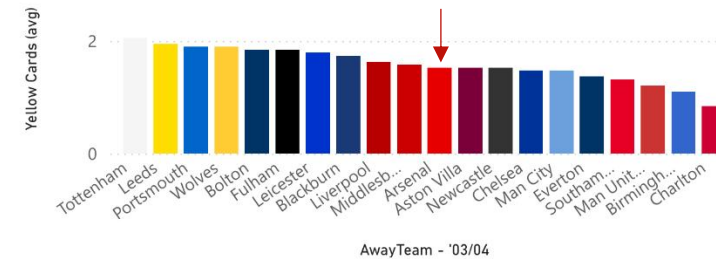
Yellow Cards (avg) by HomeTeam - '03/04



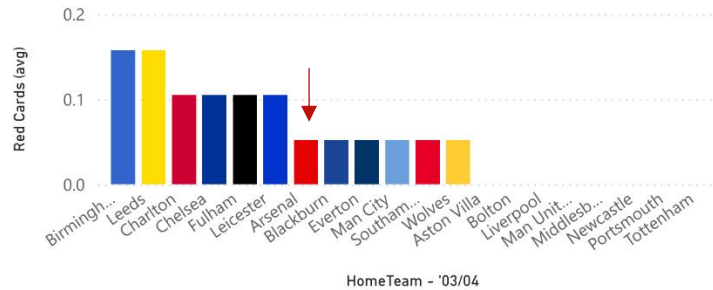
Home Team and Away Team Yellow Cards



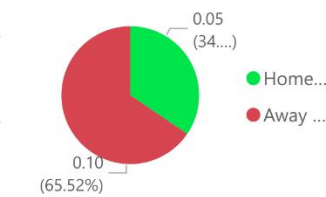
Yellow Cards (avg) by AwayTeam - '03/04



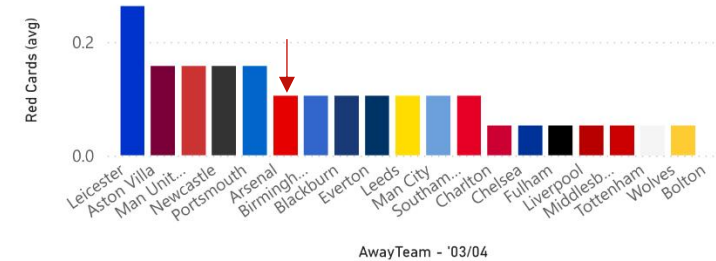
Red Cards (avg) by HomeTeam - '03/04



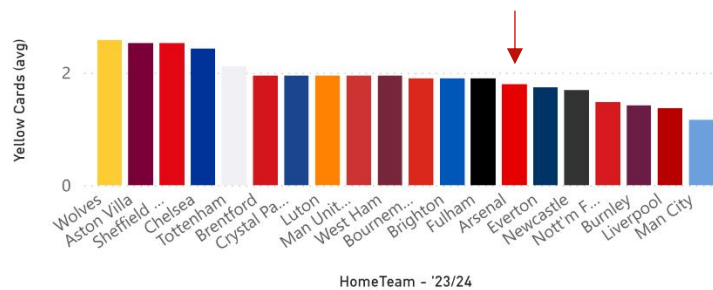
Home Team and Away Team Red Cards



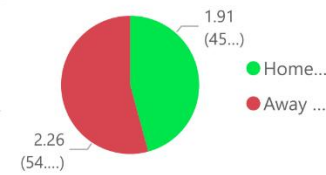
Red Cards (avg) by AwayTeam - '03/04



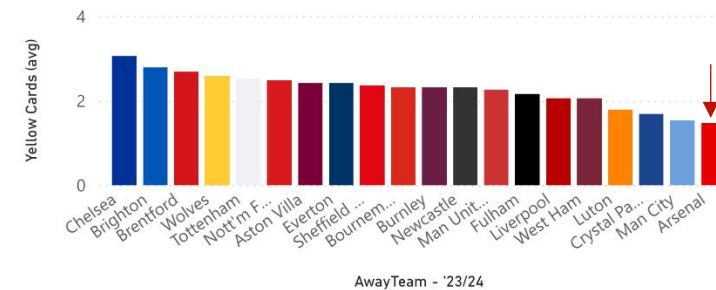
Yellow Cards (avg) by HomeTeam - '23/24



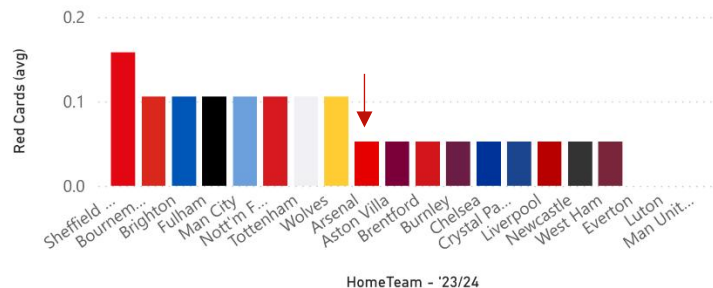
Home Team and Away Team Yellow Cards



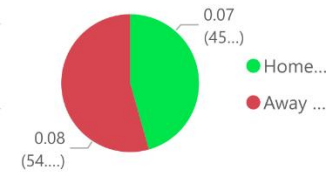
Yellow Cards (avg) by AwayTeam - '23/24



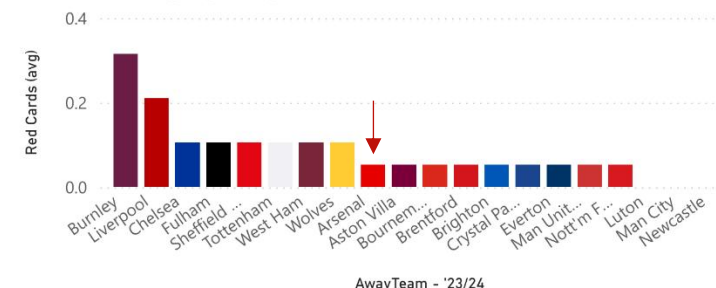
Red Cards (avg) by HomeTeam - '23/24



Home Team and Away Team Red Cards

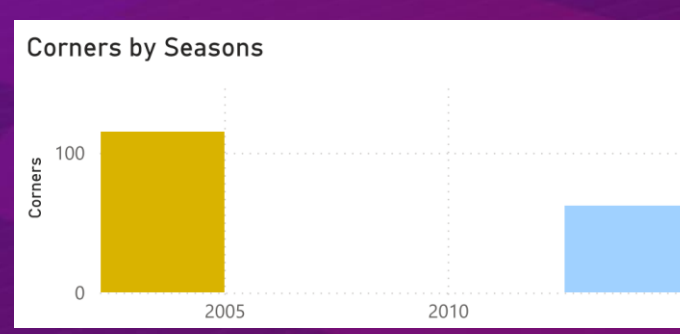
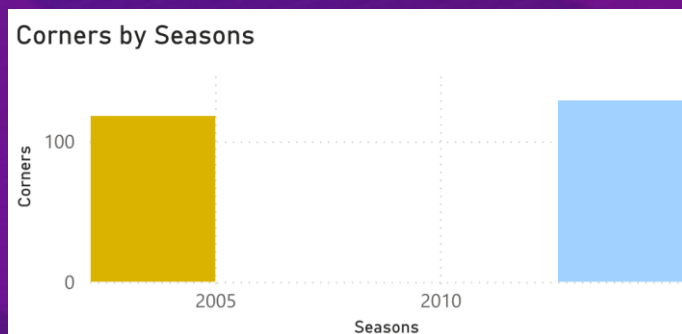
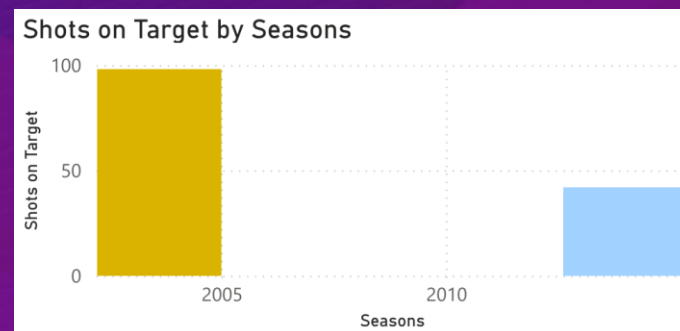
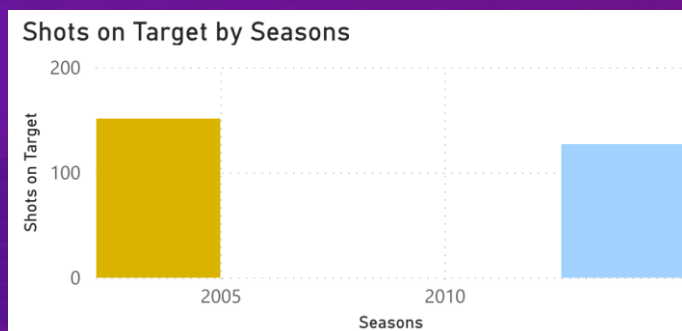


Red Cards (avg) by AwayTeam - '23/24



Evolution of Arsenal's Offensive Play: 2003-04 vs. 2023-24

Arsenal's offensive metrics—goals, shots, and corners—show a clear evolution. The 2023-24 team relies more heavily on corners, perhaps reflecting modern football's emphasis on set-pieces. Shots remain consistent with the 2003-04 team, but goal conversion has slightly dropped, indicating stronger defences across the league.

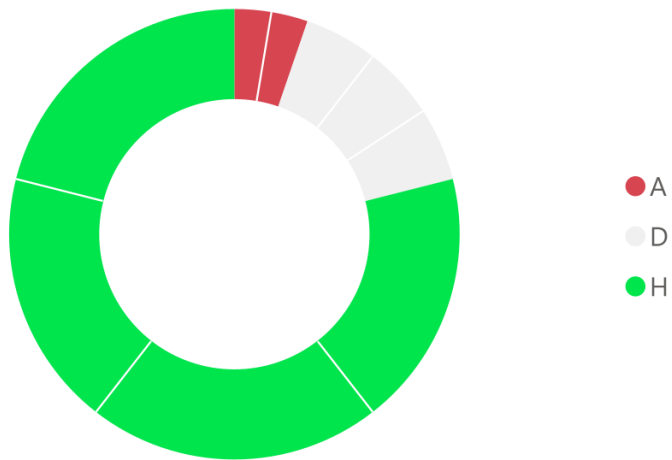


Explanation: Corners play a larger role in today's game, and while Arsenal continues to generate many shots, converting those into goals remains a challenge compared to the efficiency of the 2003-04 Invincibles.

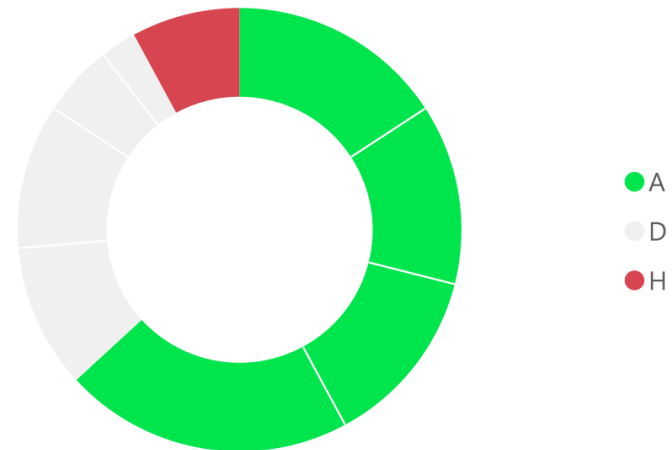
Impact of Discipline on Team Performance

The 2003-04 season saw Arsenal maintaining discipline while excelling in performance. Fewer cards meant fewer suspensions, allowing the team to keep its best players on the pitch. In 2023-24, while yellow cards have increased, Arsenal continues to avoid major infractions, helping them maintain competitive performance.

Seasons by Full Time Result and Year



Seasons by Full Time Result and Year



Explanation: Arsenal's ability to control aggression while remaining disciplined has been a hallmark of both the 2003-04 and 2023-24 teams. This balance is key to sustaining performance at the highest level.

Conclusion and Key Takeaways

Arsenal's performance and disciplinary records highlight the evolution of football over the past two decades. The Invincibles of 2003-04 set a high standard for both offensive efficiency and disciplined play, while today's Arsenal, though facing stiffer competition, continues to compete at the highest level. Across the Premier League, disciplinary trends reflect the changing nature of the game, with fewer fouls but more yellow cards.

Key Takeaways:

- ⚽ Arsenal's **offensive play** remains strong, but modern defences are tougher.
 - ⚽ The rise in **yellow cards** across the Premier League reflects tighter officiating.
 - ⚽ Despite increased pressure, Arsenal continues to manage discipline effectively, avoiding serious infractions that could impact performance.
-

Further Reading & Data Insights in Modern Football

For a deeper dive into how data and analytics have transformed modern football, particularly for top-tier teams like Arsenal, the following resources provide valuable insights:

- [How Arsenal Use STATSports Technology To Optimal Effect](#)

Arsenal's innovative use of STATSports to monitor player performance and enhance tactical decisions through real-time data.

- [Maximizing Team Performance Through Data Analytics](#)

Learn about the growing role of analytics in football and how teams like Arsenal leverage data to optimise match strategies and player performance.

- [Has the impact of analytics on modern football been ...](#)

Explore the broader impact of analytics across football, from performance tracking to recruitment and tactical planning.

- [How data departments have evolved and spread across ...](#)

Discover how football clubs have built extensive data departments to gain a competitive edge in the modern game.

- [Arsenal Kicks Off Digital Revolution with NTT Data](#)

Arsenal partners with NTT Data to spearhead a digital transformation, revolutionising their approach to data and technology integration on and off the pitch.
