


WHAT I WORRY ABOUT

WHO CAN HELP **YOU**

GET MORE INFORMATION



PRACTICE VOTING



WITH TRANSPORTATION



WHO **YOU** CAN HELP

WAYS TO VOTE



WHEN TO VOTE




WHO CAN HELP



AT THE POLLS



WHAT TO BRING



inclusionresearch institute

www.inclusionresearch.org

This document was developed under a grant from the Administration for Children and Families,
Administration on Developmental Disabilities, by the Inclusion Research Institute © 2011



VOTING ACTION PLANNER



YOU CAN VOTE

YOU CAN VOTE



IF THESE APPLY TO YOU




UNITED STATES
CITIZEN



STATE
RESIDENT



18 OR OLDER ON
ELECTION DAY




REGISTERED
TO VOTE

REGISTERING



IDENTIFICATION



PARTY
AFFILIATION

WAYS TO REGISTER



BY MAIL



ONLINE



LOCAL
ELECTIONS
OFFICE



POLLING
PLACE

DEADLINE



WAYS TO VOTE




ABSENTEE /
MAIL IN




IN PERSON
EARLY



POLLING
PLACE



PROVISIONAL



CURBSIDE
VOTING




ELECTION
DATES




POLLS
OPEN

HELP TO VOTE



VISUAL
BALLOT



AUDIO
BALLOT



ACCESSIBLE
BOOTHS



POLL
WORKER



SUPPORTED
VOTING


AT THE POLLS



CHECK IN



CAST BALLOT




RECORDING

HOW TO VOTE



PUNCHCARD



PAPER




ELECTRONIC



OPTICAL
SCANNER

IF THERE IS A PROBLEM



PRECINCT
SUPERVISOR



ELECTIONS
OFFICE



PROTECTION
& ADVOCACY
ORGANIZATIONS



VOTING
RIGHTS
GROUPS