


DATASEARCH

Data Science Job Market Insights

Select a dashboard to view



Jobs



Skills



Company

9556

Posting Count

4.49

Average of Years of Experience



Home

Job Posting Date

1/1/2017



12/31/2021



Job Title

All

Job Position Level

All

Company Industry

All

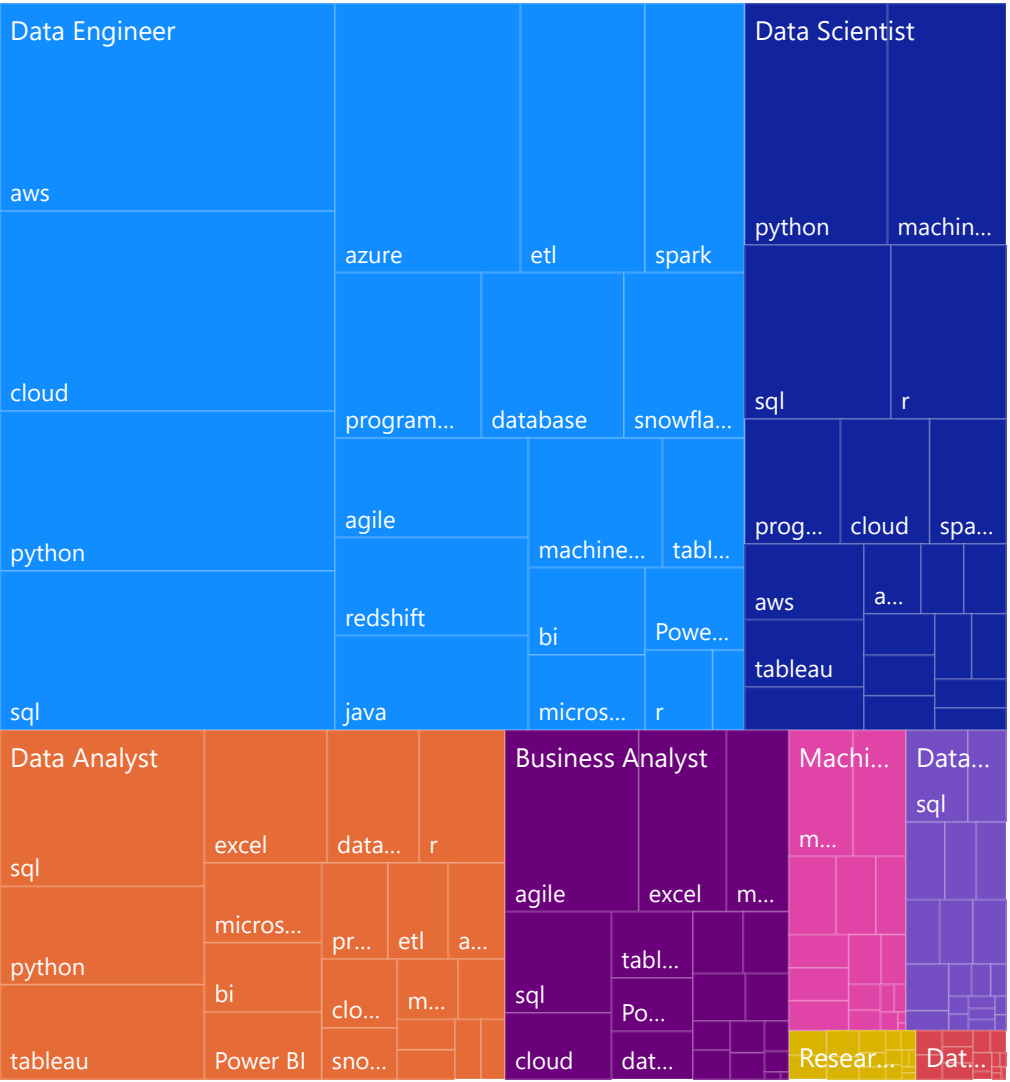
Company Name

All

Company Size

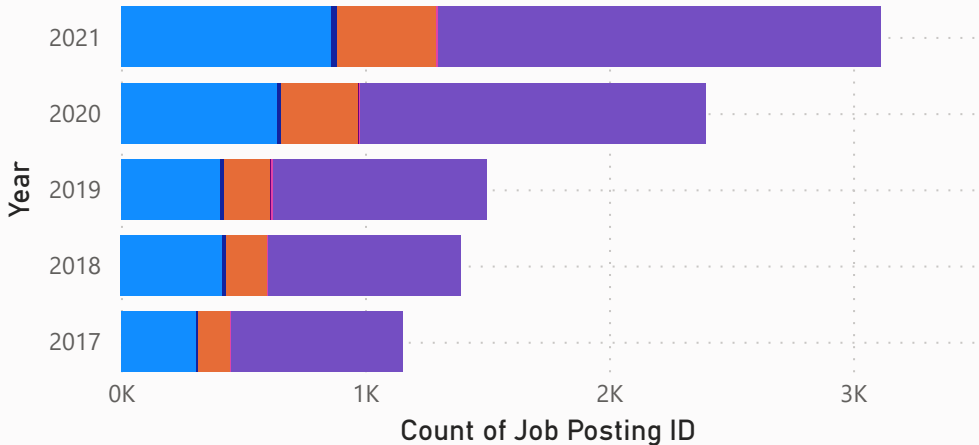
All

Common Job Skills by Job Title



Number of Job postings by Year and Position Level

Job Position Level Associate Director Entry level Executive



skills Overview

Number of Unique Skills

8561

Count of Job Posting ID

Number of Unique Skills

166

Count of Job Skills



Home

Job Posting Date

1/1/2017



12/31/2021



Job Title

All

Job Position Level

All

Company Industry

All

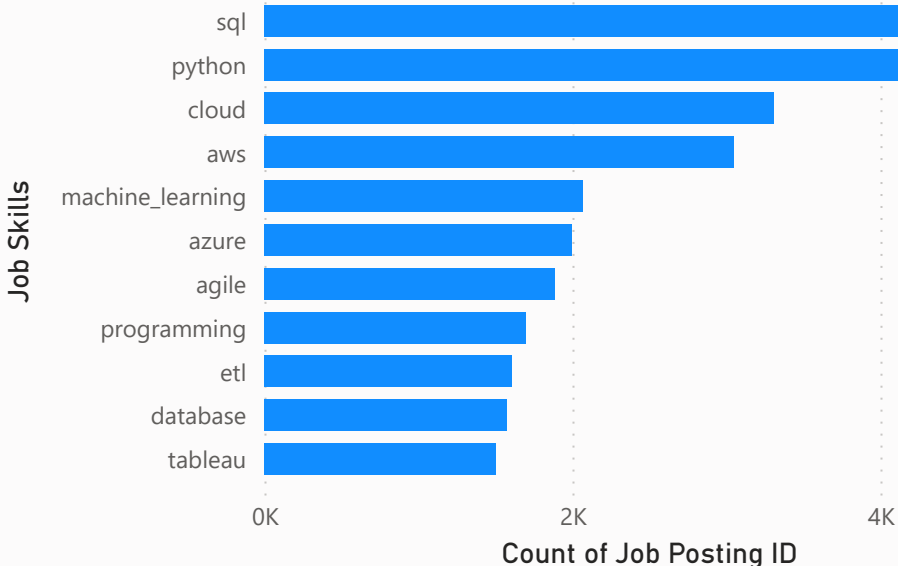
Company Name

All

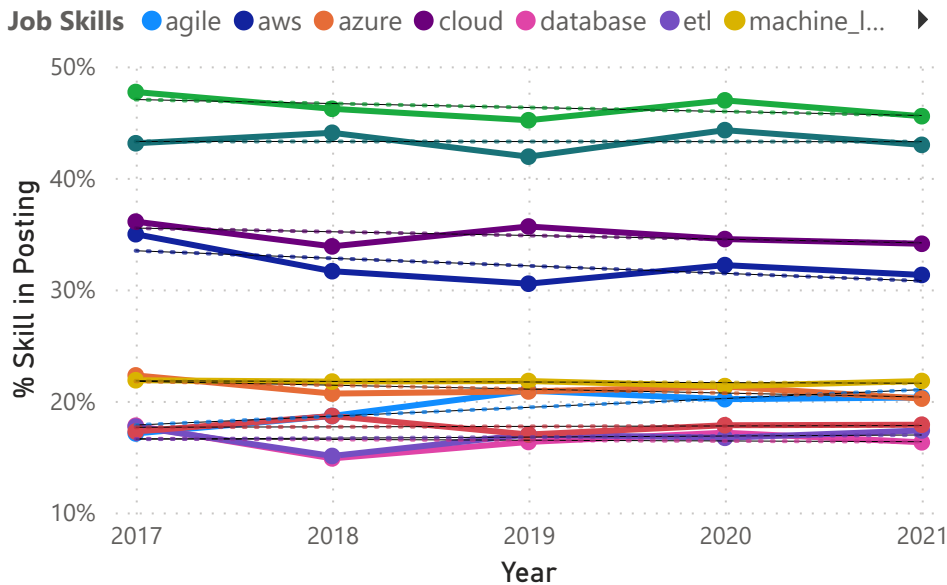
Company Size

All

Job Demand by Skills



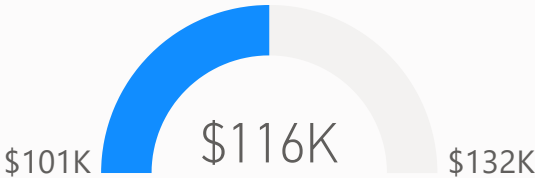
Skill Demand in Postings by Year



| Job Skills | Business Analyst | Data Analyst | Data Architect | Data Engineer | Data Science Manager | Data Scientist | Machine Learning Engineer | Research Scientist |
|------------------|------------------|--------------|----------------|---------------|----------------------|----------------|---------------------------|--------------------|
| sql | 18.27% | 73.13% | 90.23% | 52.40% | 73.91% | 43.37% | 21.55% | 10.00% |
| python | 4.78% | 45.99% | 36.74% | 52.66% | 95.65% | 58.83% | 80.21% | 40.00% |
| cloud | 12.00% | 11.92% | 47.91% | 65.86% | 21.74% | 18.96% | 37.46% | 25.00% |
| aws | 1.84% | 6.46% | 38.60% | 68.46% | 73.91% | 15.41% | 44.52% | 12.50% |
| machine_learning | 1.54% | 8.42% | 7.91% | 17.07% | 95.65% | 48.87% | 97.88% | 38.75% |
| azure | 1.84% | 3.91% | 11.63% | 49.10% | 8.70% | 6.80% | 9.89% | 13.75% |
| agile | 41.11% | 12.53% | 34.42% | 18.89% | | 5.00% | 14.84% | 5.00% |
| programming | 3.48% | 14.61% | 31.63% | 23.83% | 56.52% | 20.41% | 23.67% | 36.25% |
| etl | 1.84% | 13.33% | 55.81% | 32.96% | 4.35% | 5.05% | 3.89% | |
| database | 6.62% | 28.01% | 13.49% | 23.22% | 4.35% | 8.75% | 4.59% | 5.00% |

Company Overview

Avarage Salary



Job Posting Date

1/1/2017



12/31/2021



Job Title

All

Job Position Level

All

Company Industry

All

Company Name

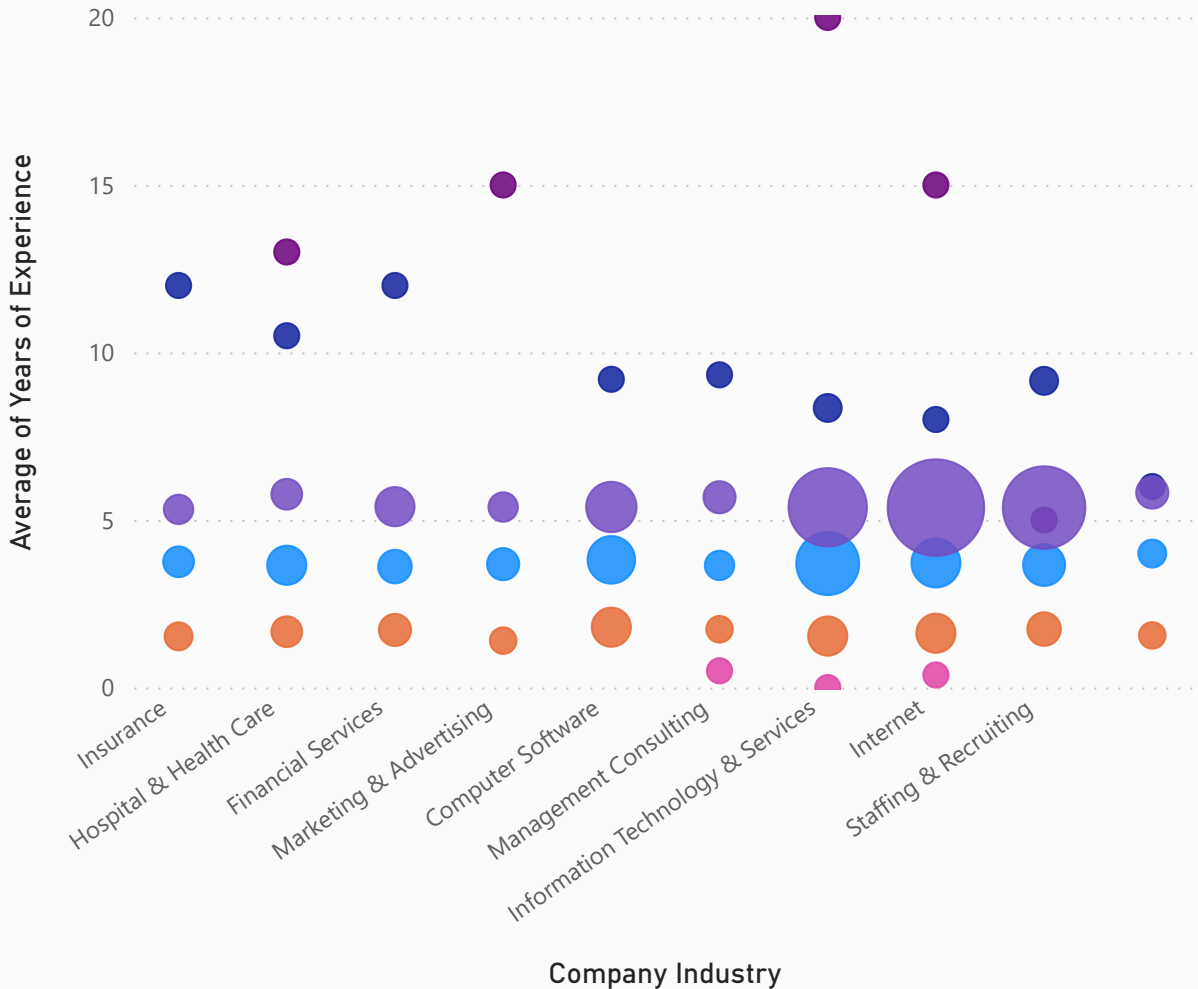
All

Company Size

All

Average of Years of Experience and Posting Count by Job Position Level and Company Industry

Job Position Level Associate Director Entry level Executive Internship Mid-Senior level



Job Title

Company Name

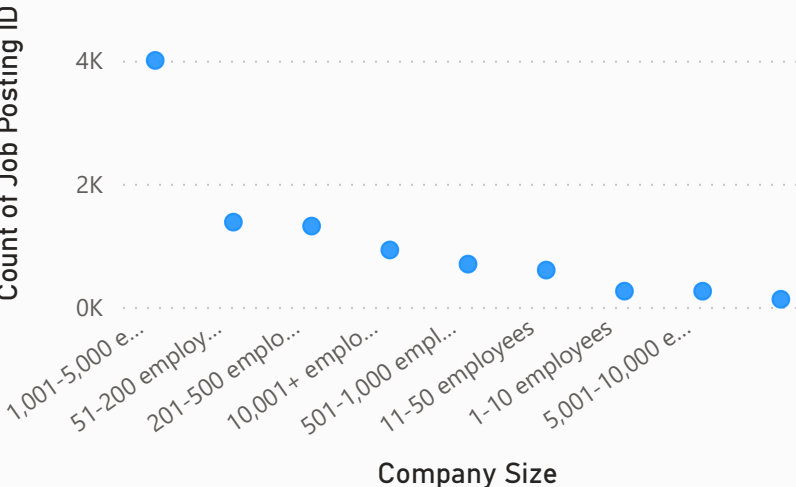
Posti

| | |
|------------------|-------------------------|
| Data Engineer | Toptal |
| Data Scientist | Toptal |
| Business Analyst | Perficient |
| Data Engineer | Jobot |
| Data Architect | Perficient |
| Data Engineer | Recruiting from Scratch |
| Business Analyst | Dice |
| Data Scientist | Jobot |
| Data Engineer | Dice |
| Data Analyst | Perficient |
| Business Analyst | Zscaler |

Total



Job Posting by Company Size



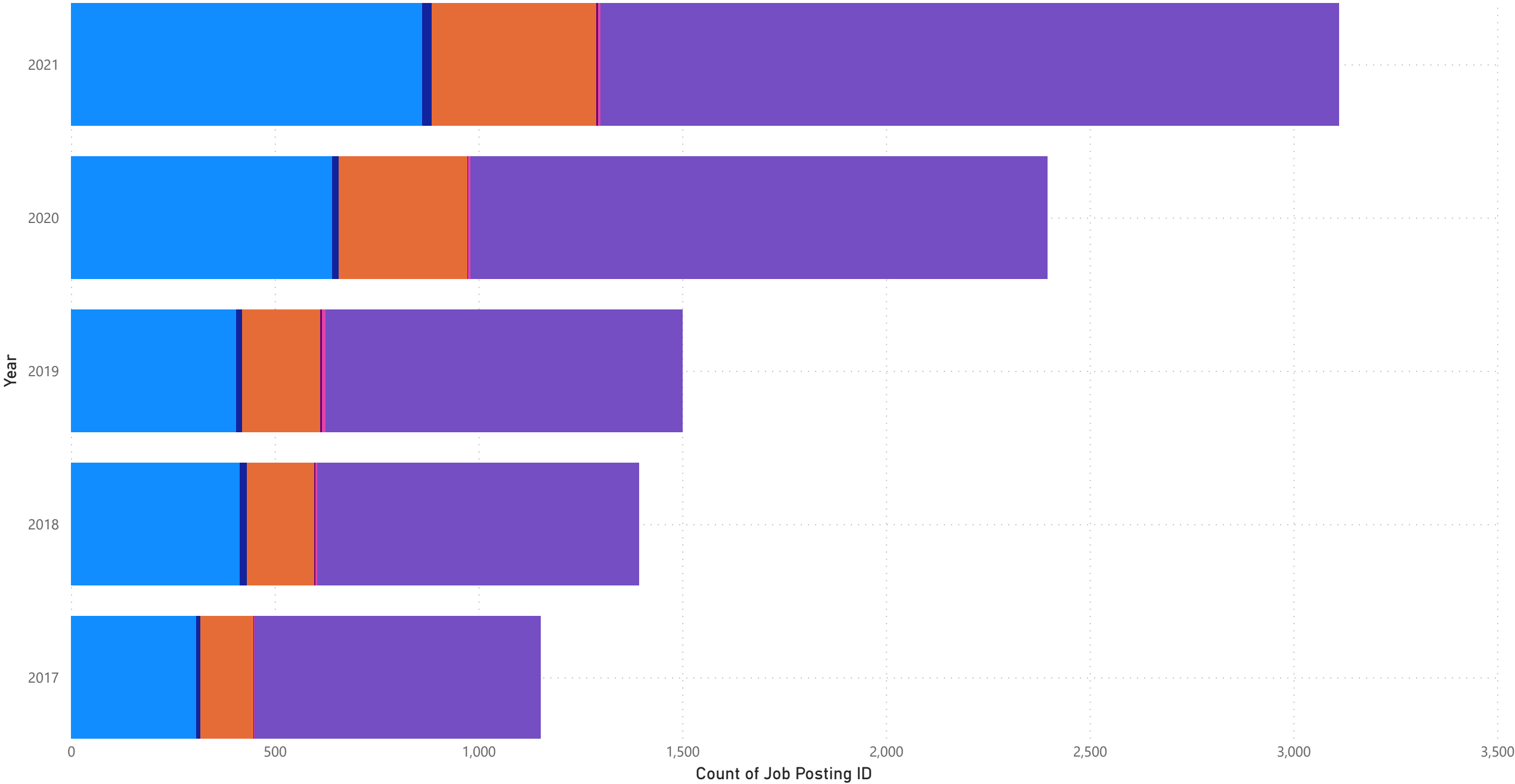
Count of Job Skills by Job Title and Job Skills



- Job Title
- ☐ Business Analyst
 - ☐ Data Analyst
 - ☐ Data Architect
 - ☒ Data Engineer
 - ☐ Data Science Manager
 - ☐ Data Scientist
 - ☐ Machine Learning Engineer
 - ☐ Research Scientist
 - ☒ Software Engineer

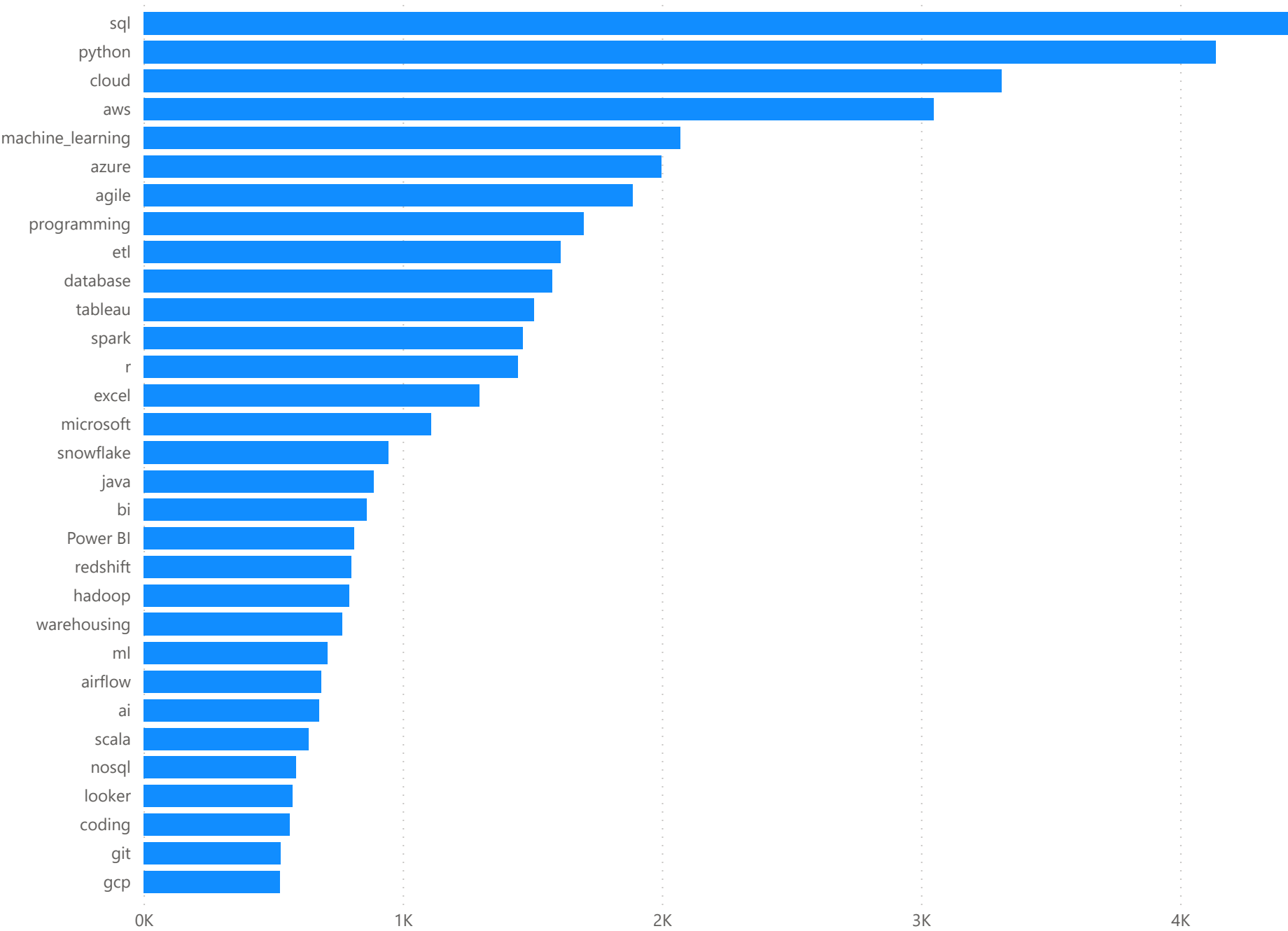
Count of Job Posting ID by Year and Job Position Level

Job Position Level Associate Director Entry level Executive Internship Mid-Senior level



Count of Job Posting ID by Job Skills

Job Skills



Count of Job Posting ID

Job Title

- ☐ Business Analyst
- ☐ Data Analyst
- ☐ Data Architect
- ☐ Data Engineer
- ☐ Data Science Manager
- ☐ Data Scientist
- ☐ Machine Learning Engineer
- ☐ Research Scientist

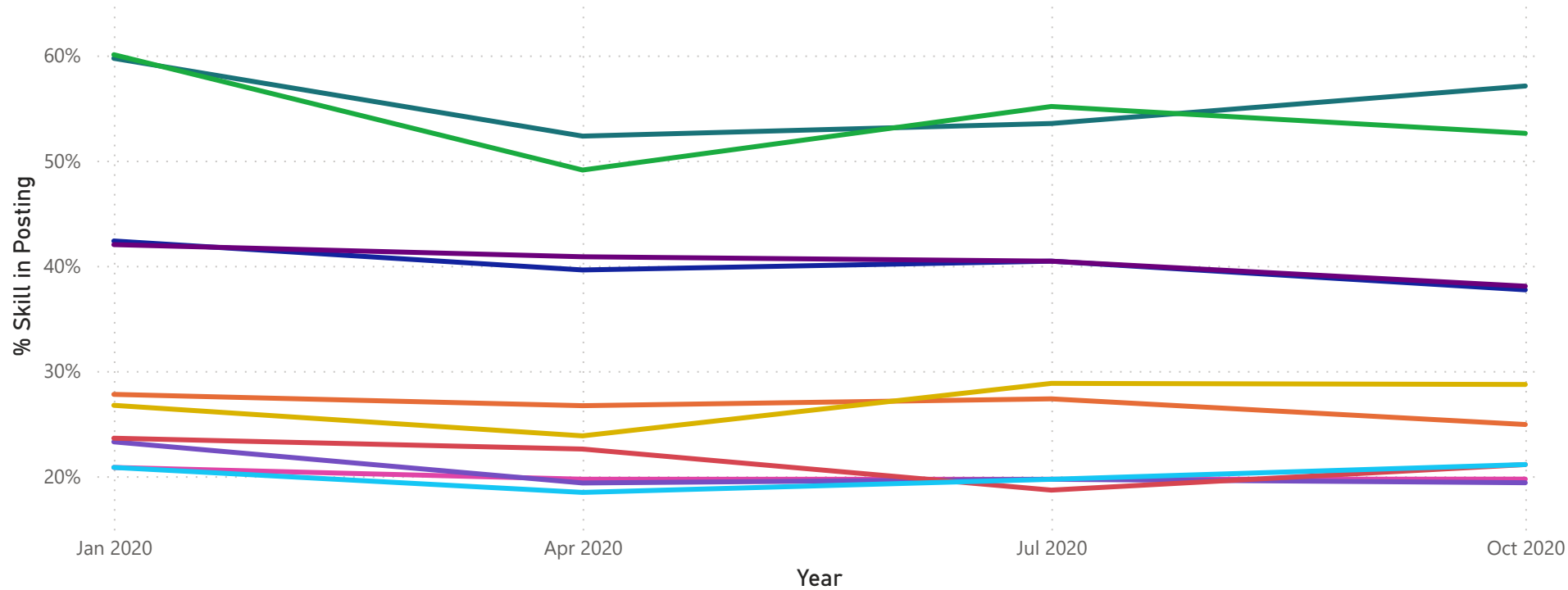
Job Position Level

- ☐ Associate
- ☐ Director
- ☐ Entry level
- ☐ Executive
- ☐ Internship
- ☐ Mid-Senior level

| Job Skills | Data Analyst | Data Engineer | Data Scientist | Machine Learning Engineer | Total |
|------------------|--------------|---------------|----------------|---------------------------|--------|
| python | 49.72% | 53.58% | 57.84% | 73.44% | 54.71% |
| sql | 69.72% | 55.05% | 44.31% | 18.75% | 53.66% |
| cloud | 12.22% | 64.93% | 18.43% | 37.50% | 40.44% |
| aws | 6.11% | 67.54% | 15.49% | 48.44% | 40.06% |
| machine_learning | 10.56% | 17.71% | 45.88% | 95.31% | 26.94% |
| azure | 3.61% | 48.81% | 7.06% | 12.50% | 26.83% |
| programming | 13.61% | 25.20% | 19.61% | 17.19% | 21.05% |
| etl | 15.00% | 32.24% | 4.51% | 6.25% | 20.11% |
| database | 25.00% | 24.63% | 9.80% | 6.25% | 19.89% |
| spark | 4.17% | 27.36% | 16.67% | 26.56% | 19.72% |
| tableau | 45.28% | 10.22% | 14.71% | | 18.07% |
| r | 28.06% | 3.86% | 33.53% | 23.44% | 17.69% |
| agile | 13.61% | 18.73% | 4.90% | 15.63% | 13.72% |
| aws/azure | 9.22% | 21.24% | 2.53% | 12.50% | 12.44% |

% Skill in Posting by Year, Quarter and Job Skills

Job Skills ●aws ●azure ●cloud ●database ●etl ●machine_learning ●programming ●python ●spark ●sql



Job Skills

agile

agile/scrum

ai

ai/ml

airflow

ajax

alteryx

apache

asp.net

atlassian

aurora

aws

Job Title

Select all

Business Analyst

Data Analyst

Data Architect

Data Engineer

Data Science Manager

Data Scientist

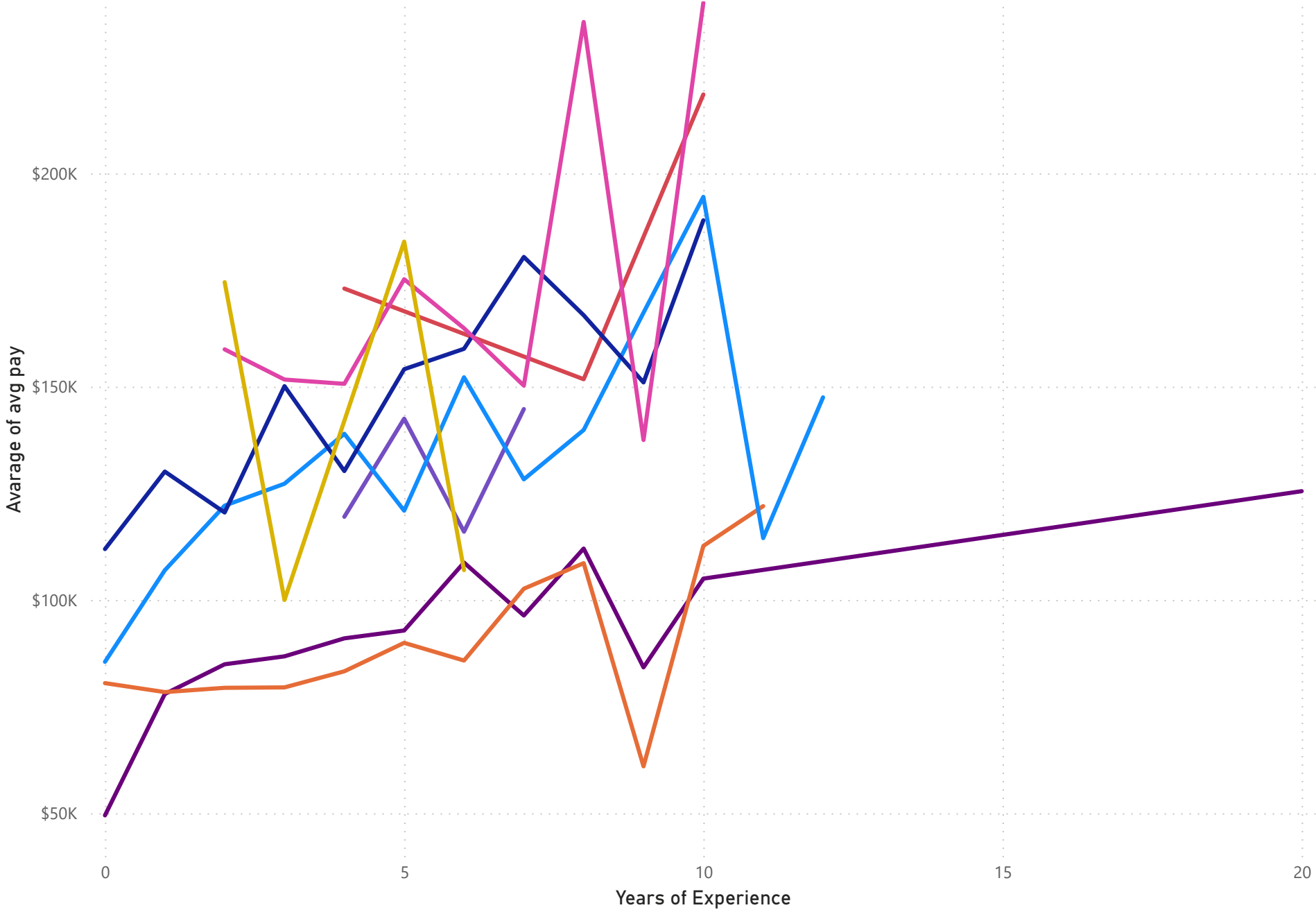
Machine Learning Engineer

Research Scientist

Data Science Engineer

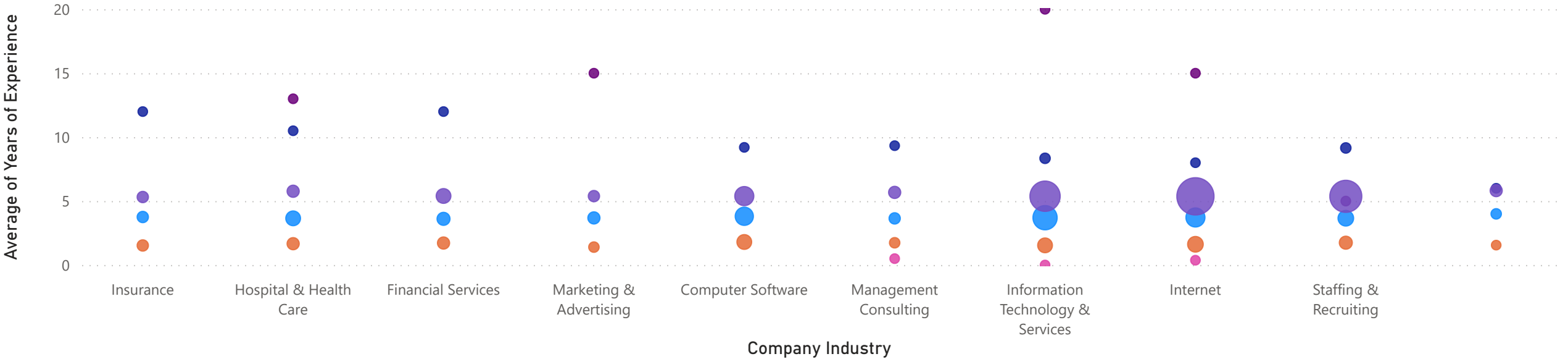
Avarage of avg pay by Years of Experience and Job Title

Job Title ● Business Analyst ● Data Analyst ● Data Architect ● Data Engineer ● Data Science Man... ● Data Scientist ● Machine Learnin... ● Research Scie...



Average of Years of Experience and Posting Count by Job Position Level and Company Industry

Job Position Level Associate Director Entry level Executive Internship Mid-Senior level



| Job Title | Company Name | Posting Count |
|----------------|-------------------------------|---------------|
| Data Scientist | Toptal | 673 |
| Data Scientist | Jobot | 97 |
| Data Scientist | Harnham | 40 |
| Data Scientist | Mozilla | 32 |
| Data Scientist | Netskope | 19 |
| Data Scientist | Dice | 18 |
| Data Scientist | Vacasa | 17 |
| Data Scientist | WW | 17 |
| Data Scientist | ZipRecruiter | 16 |
| Data Scientist | Kraken Digital Asset Exchange | 14 |
| Data Scientist | Genesys | 12 |
| Data Scientist | NextRoll | 12 |
| Data Scientist | Tiger Analytics | 12 |
| Data Scientist | Shopify | 11 |
| Data Scientist | Credit Sesame | 10 |
| Data Scientist | DataRobot | 10 |
| Total | | 1999 |

