

# WORLD TRADERS PRIVATE LIMITED

12.64M

Sum of Sales

1.47M

Sum of Profit

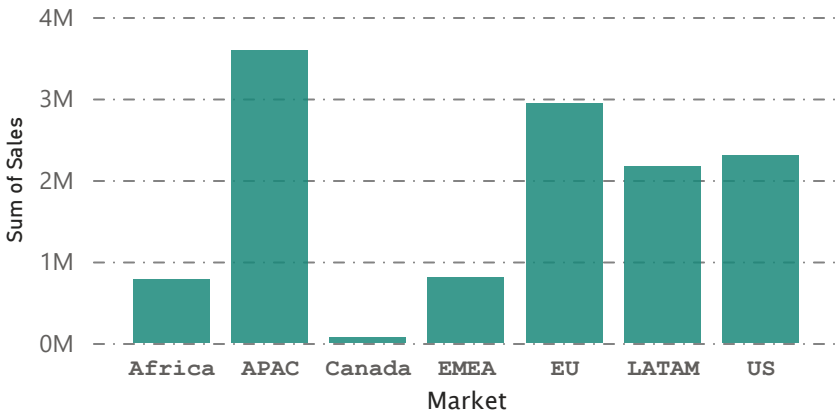
1.35M

Sum of Shipping Cost

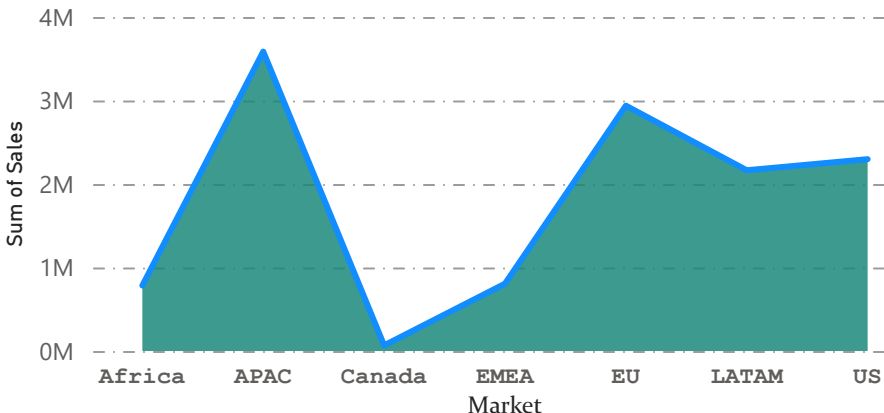
178K

Sum of Quantity

Sum of Sales by Market



Sum of Sales by Market

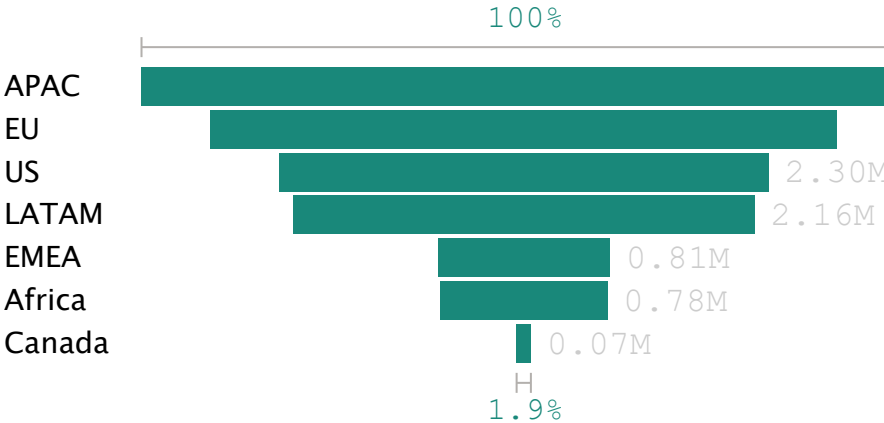


Country



Market	Region	Country	State	City
APAC	Central Asia	Afghanistan	Hirat	Herat
APAC	Central Asia	Afghanistan	Kabul	Kabul
APAC	Central Asia	Afghanistan	Kandahar	Kandahar
APAC	Central Asia	Afghanistan	Nangarhar	Jalalabad
EMEA	EMEA	Albania	Durrës	Durres
EMEA	EMEA	Albania	Elbasan	Elbasan
EMEA	EMEA	Albania	Korçë	Korce
EMEA	EMEA	Albania	Shkodër	Shkoder
Total				

Sum of Sales by Market



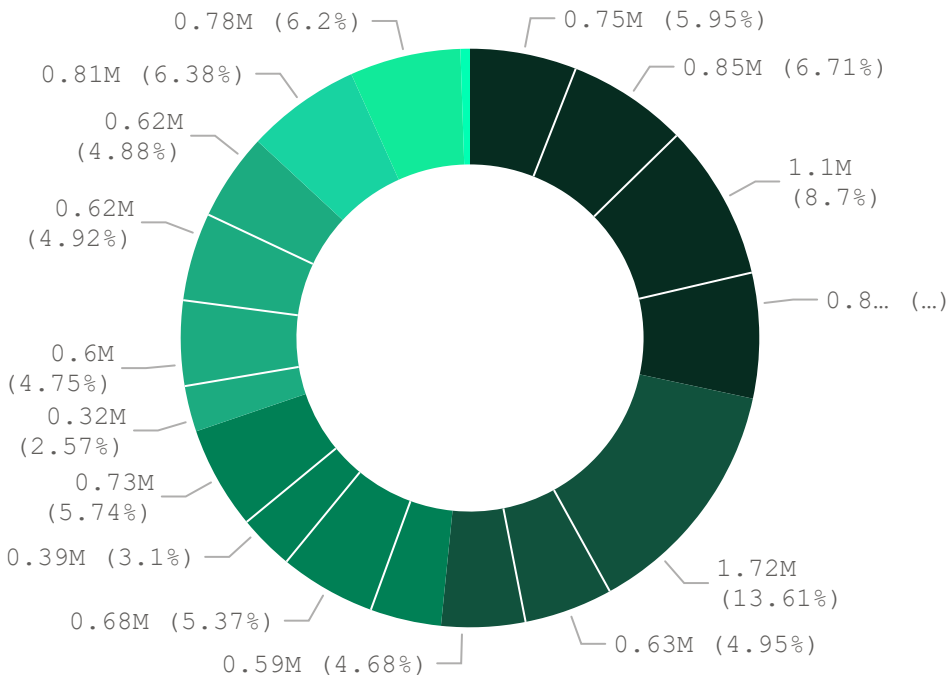
12.64M

Sum of Sales

Sum of Sales by Market and Region

Market

- APAC
- EU
- US
- LATAM
- EMEA
- Africa
- Canada



Sum of Sales by Market

APAC

US

LATAM

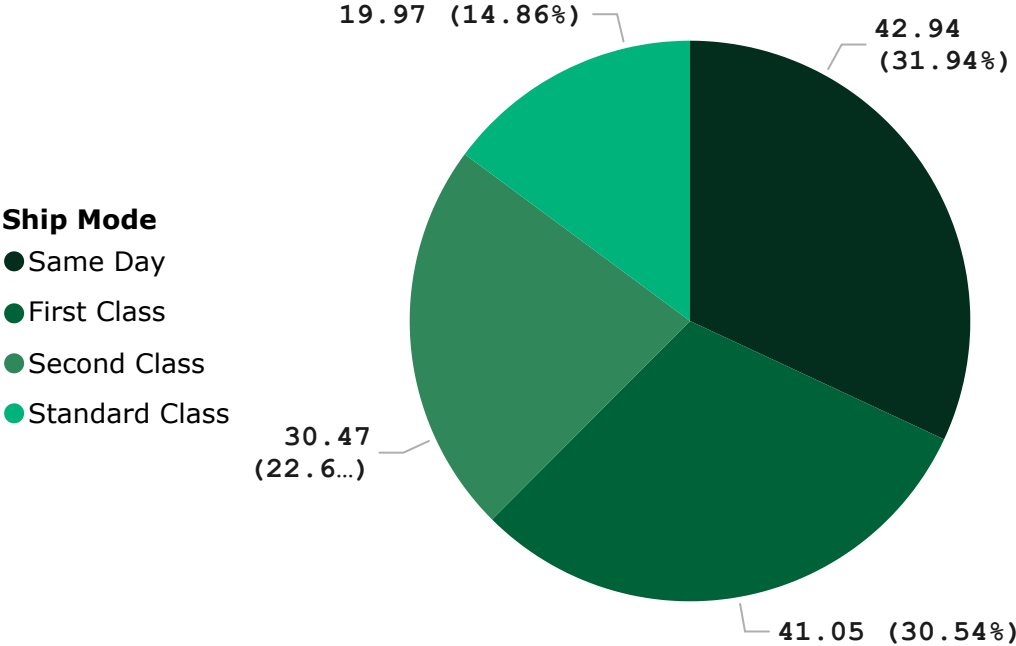
EU

EMEA

Africa

Market	Region	Country	State	City	Sum of Sales
APAC	Central Asia	Afghanistan	Hirat	Herat	1,695.24
APAC	Central Asia	Afghanistan	Kabul	Kabul	16,951.11
APAC	Central Asia	Afghanistan	Kandahar	Kandahar	1,867.02
APAC	Central Asia	Afghanistan	Nangarhar	Jalalabad	1,159.95
EMEA	EMEA	Albania	Durrës	Durres	612.09
EMEA	EMEA	Albania	Elbasan	Elbasan	1,619.10
EMEA	EMEA	Albania	Korçë	Korce	77.16
EMEA	EMEA	Albania	Shkodër	Shkoder	593.28
EMEA	EMEA	Albania	Vlorë	Vlore	986.49
Africa	Africa	Algeria	Alger	Algiers	9,270.06
Africa	Africa	Algeria	Annaba	Annaba	2,921.43
Africa	Africa	Algeria	Batna	Barika	239.46
Africa	Africa	Algeria	Batna	Batna	1,733.31
Total					1,26,42,501.91

Average of Shipping Cost by Ship Mode



Market	First Class	Same Day	Second Class	Standard Class	Total
<div>[-] Africa</div>	29.15	34.24	23.21	13.73	19.22
<div>[+] Africa</div>	29.15	34.24	23.21	13.73	19.22
<div>[-] APAC</div>	55.65	54.16	39.04	27.53	35.19
<div>[+] Central Asia</div>	58.66	68.37	41.70	30.77	38.00
<div>[+] North Asia</div>	71.91	54.51	41.23	30.64	40.65
<div>[+] Oceania</div>	52.96	52.63	39.69	26.77	34.59
<div>[+] Southeast Asia</div>	43.89	48.33	33.87	24.04	29.94
<div>[-] Canada</div>	27.63	21.78	29.54	11.09	19.29
<div>[+] Canada</div>	27.63	21.78	29.54	11.09	19.29
<div>[-] EMEA</div>	25.79	27.11	23.04	12.95	17.57
<div>[+] EMEA</div>	25.79	27.11	23.04	12.95	17.57
<div>[-] EU</div>	46.72	53.05	36.19	23.56	30.94
<div>[+] Central</div>	49.48	53.76	37.54	23.54	31.67
<div>[+] North</div>	41.28	47.25	34.64	24.04	29.81
<div>[+] South</div>	44.43	57.68	34.12	23.09	30.06
<div>[-] LATAM</div>	38.87	36.60	25.06	16.95	22.74
<div>[+] LATAM</div>	38.87	36.60	25.06	16.95	22.74
<div>[-] Total</div>	41.05	42.94	30.47	19.97	26.38
<div>[+] Total</div>	41.05	42.94	30.47	19.97	26.38

Market	Country	Region	Segment
Africa	Algeria	Africa	Consumer
Africa	Algeria	Africa	Corporate
Africa	Algeria	Africa	Home Office
Africa	Angola	Africa	Consumer
Africa	Angola	Africa	Corporate
Africa	Angola	Africa	Home Office
Africa	Benin	Africa	Consumer
Africa	Benin	Africa	Corporate
Africa	Benin	Africa	Home Office
Africa	Burundi	Africa	Consumer
Africa	Cameroon	Africa	Consumer
Africa	Cameroon	Africa	Corporate
Africa	Cameroon	Africa	Home Office
Africa	Central African Republic	Africa	Consumer
Africa	Central African Republic	Africa	Corporate
Africa	Chad	Africa	Home Office
Africa	Cote d'Ivoire	Africa	Consumer
Africa	Cote d'Ivoire	Africa	Corporate
Africa	Cote d'Ivoire	Africa	Home Office