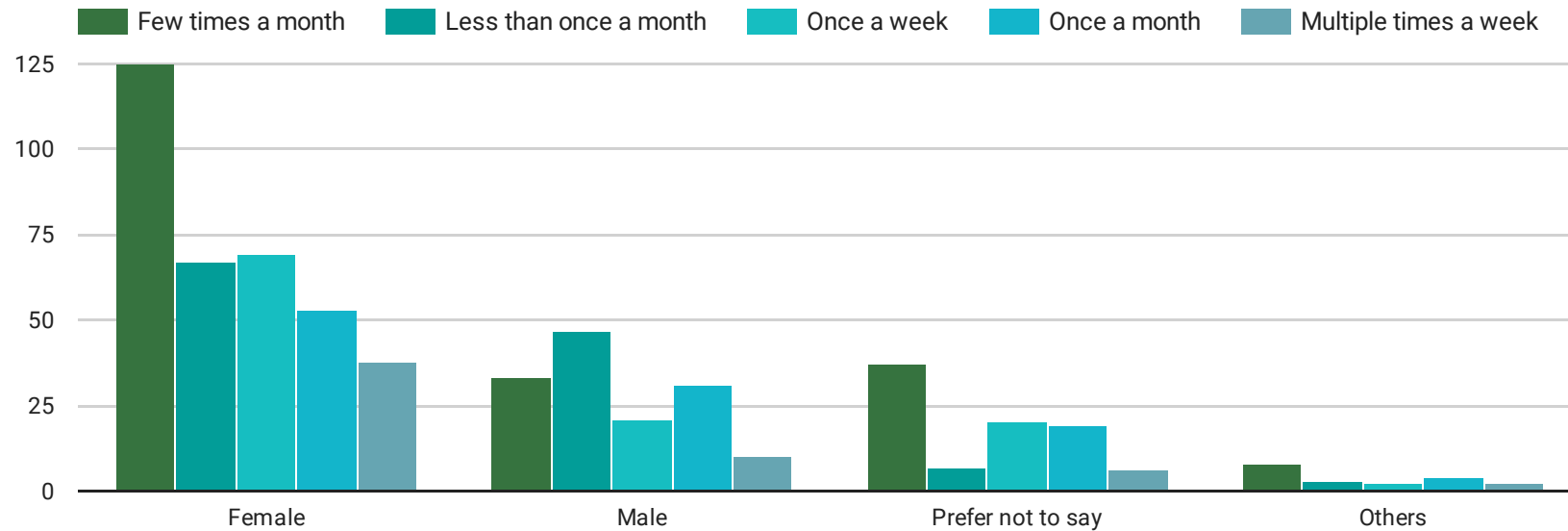


Dashboard Reporting Amazon Customer Behavior

Frekuensi Pembelian berdasarkan Gender

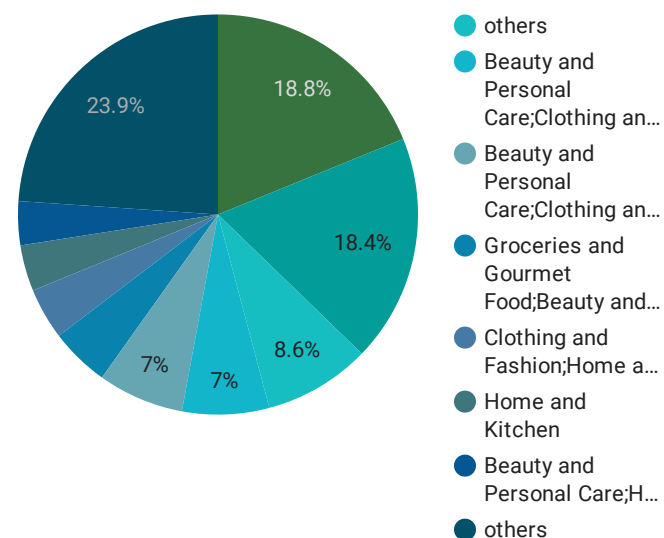
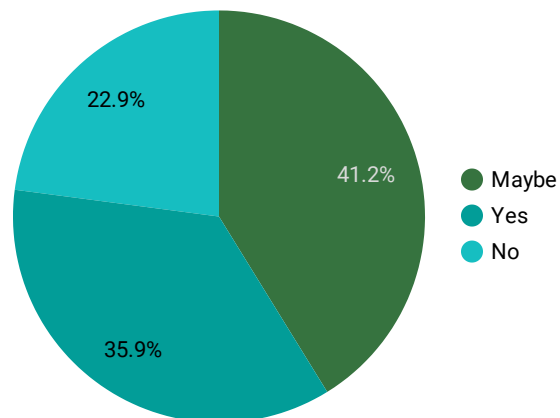


Filter Gender

age



Persentase Customer Add to Chart dan Kategori Pembelian



	Usia	Banyaknya Orang	
1.	55	1	
2.	3	1	
3.	52	1	
4.	49	1	
5.	64	1	
6.	63	1	
7.	12	1	
8.	58	1	
9.	62	1	
1...	67	2	
1...	15	2	

1 - 50 / 50

Rata-Rata Rating
2.67

Mean Usia Customer
30.79

Median Usia Customer
26