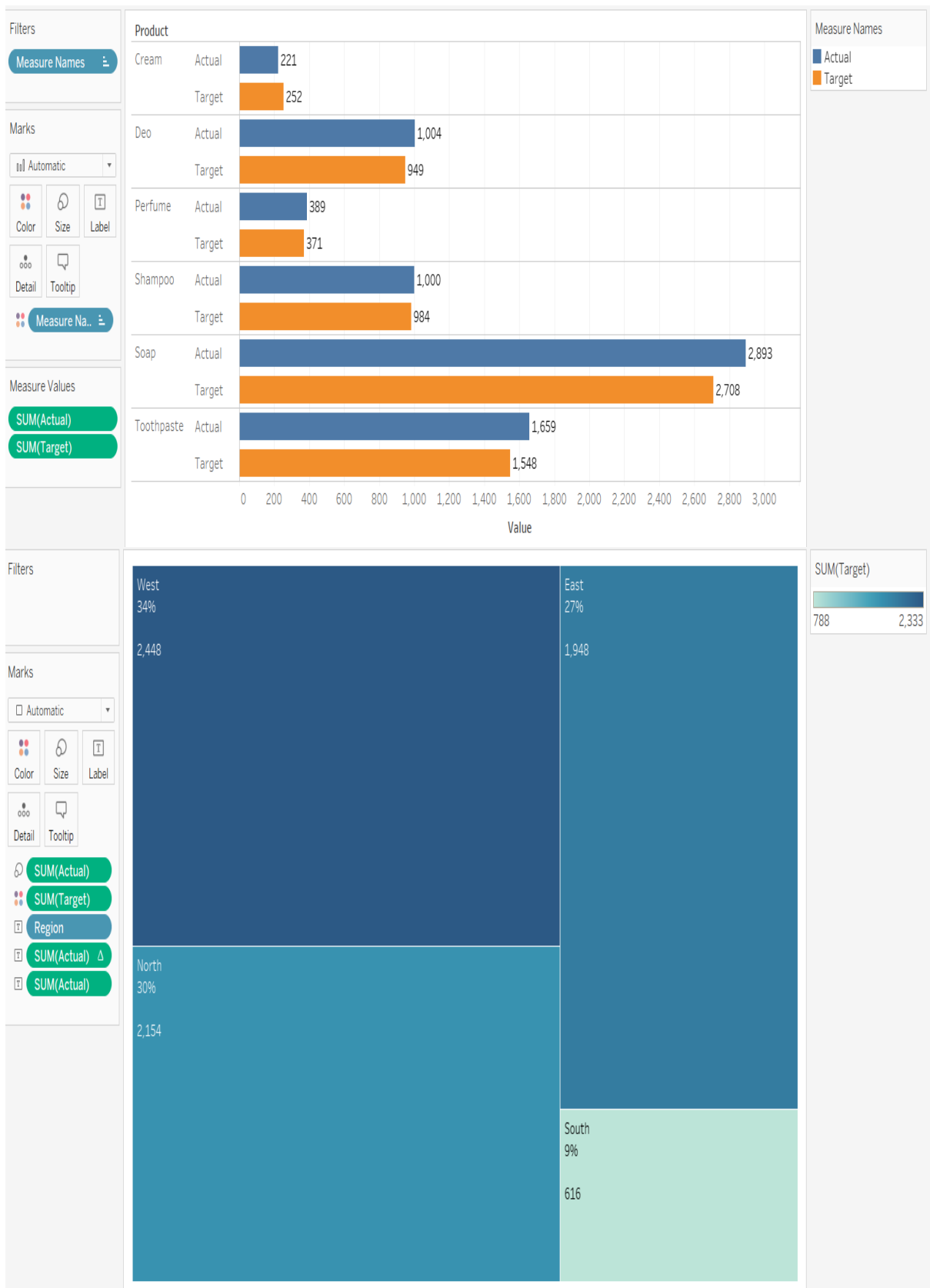


ASSIGNMENT 1 – Tableau – MANU GANGRADE –
manu.gangrade0895@gmail.com – **INSIDE SALES**





Filters

Region

Marks

Automatic

ColorSizeLabel

DetailTooltip

SUM(Actual)

SUM(Target)

Region

SUM(Actual)

SUM(Actual)

West

34%

2,448

East

27%

1,948

North

30%

2,154


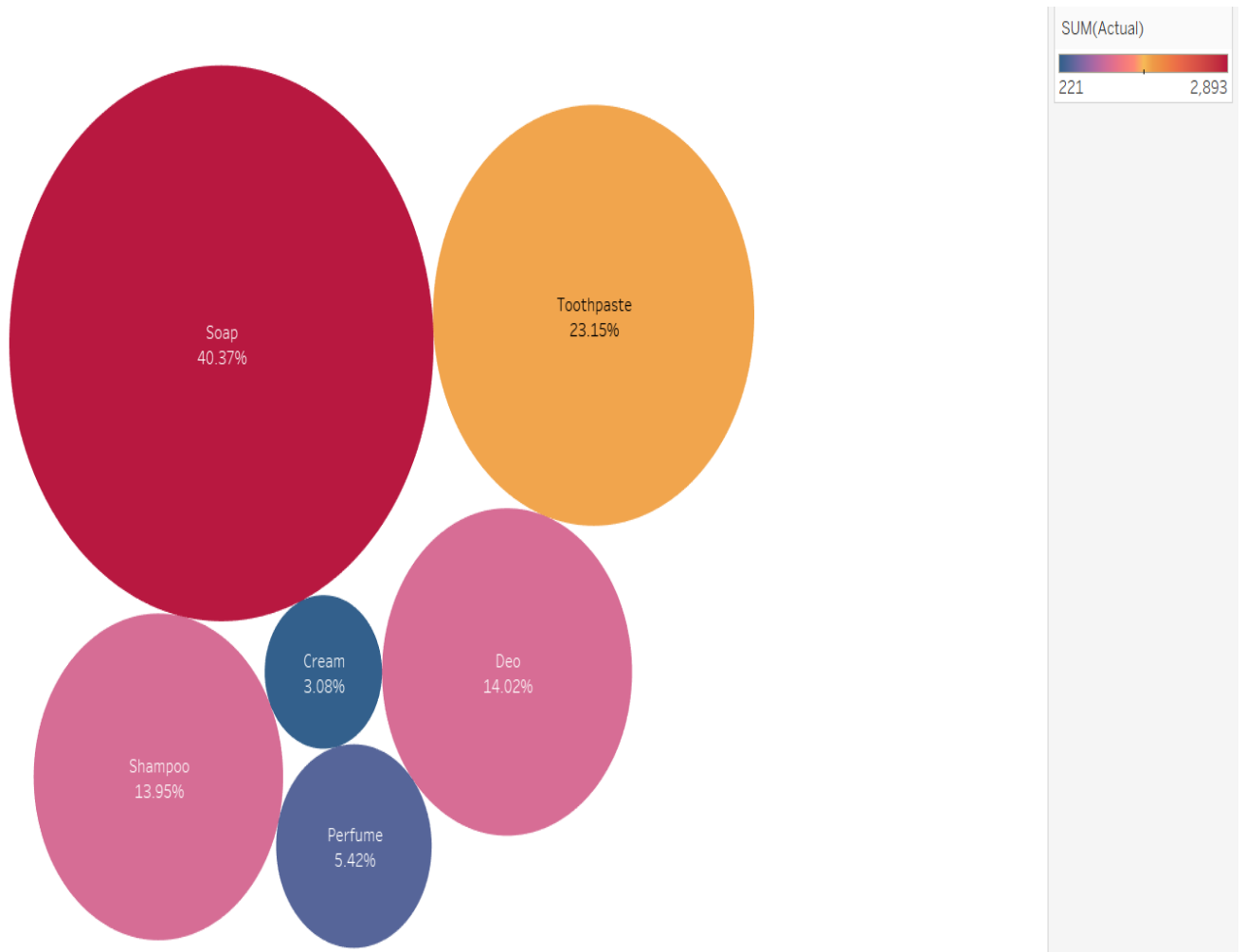
South

9%

616

SUM(Target)

7882,333



ASSIGNMENT 2 – Tableau – MANU GANGRADE –
manu.gangrade0895@gmail.com) – **SUPERSTORE CANADA**

| Product Sub-Category | Product Category | Avg. Discount | Max. Product .. | Profit | Sales | Avg. Shipping.. | Median Unit Price |
|-------------------------|------------------|---------------|-----------------|---------|-----------|-----------------|-------------------|
| Appliances | Office Supplies | 5.06% | 60% | 97,158 | 736,992 | 16 | 43 |
| Binders and Binder .. | Office Supplies | 5.04% | 40% | 307,413 | 1,022,958 | 7 | 9 |
| Bookcases | Furniture | 4.81% | 78% | -33,582 | 822,652 | 46 | 131 |
| Chairs & Chairmats | Furniture | 5.03% | 78% | 149,650 | 1,761,837 | 40 | 151 |
| Computer Peripherals | Technology | 4.86% | 80% | 94,287 | 795,876 | 5 | 30 |
| Copiers and Fax | Technology | 5.15% | 54% | 167,361 | 1,130,361 | 28 | 550 |
| Envelopes | Office Supplies | 4.89% | 40% | 48,183 | 174,086 | 7 | 12 |
| Labels | Office Supplies | 4.95% | 39% | 13,677 | 38,982 | 1 | 4 |
| Office Furnishings | Furniture | 4.88% | 79% | 100,428 | 698,094 | 11 | 18 |
| Office Machines | Technology | 5.05% | 60% | 307,713 | 2,168,697 | 21 | 151 |
| Paper | Office Supplies | 4.94% | 40% | 45,263 | 446,453 | 6 | 6 |
| Pens & Art Supplies | Office Supplies | 5.13% | 60% | 7,565 | 167,107 | 3 | 4 |
| Rubber Bands | Office Supplies | 5.15% | 85% | -103 | 15,007 | 1 | 3 |
| Scissors, Rulers and .. | Office Supplies | 4.92% | 84% | -7,799 | 80,996 | 5 | 9 |
| Storage & Organizat.. | Office Supplies | 5.11% | 85% | 6,664 | 1,070,183 | 18 | 35 |
| Tables | Furniture | 4.99% | 80% | -99,063 | 1,896,008 | 57 | 213 |
| Telephones and Com.. | Technology | 4.80% | 85% | 316,952 | 1,889,314 | 5 | 86 |

| | | Ship Mode | | |
|------------------|--------------------|----------------|-------------|-------------|
| Customer Segment | | Delivery Truck | Express Air | Regular Air |
| Consumer | Order Quantity | 5,723 | 4,733 | 31,304 |
| | Avg. Shipping Cost | 46 | 9 | 8 |
| Corporate | Order Quantity | 10,682 | 9,280 | 58,555 |
| | Avg. Shipping Cost | 46 | 7 | 8 |
| Home Office | Order Quantity | 6,545 | 6,347 | 39,915 |
| | Avg. Shipping Cost | 45 | 8 | 8 |
| Small Business | Order Quantity | 5,814 | 4,993 | 30,886 |
| | Avg. Shipping Cost | 45 | 8 | 8 |

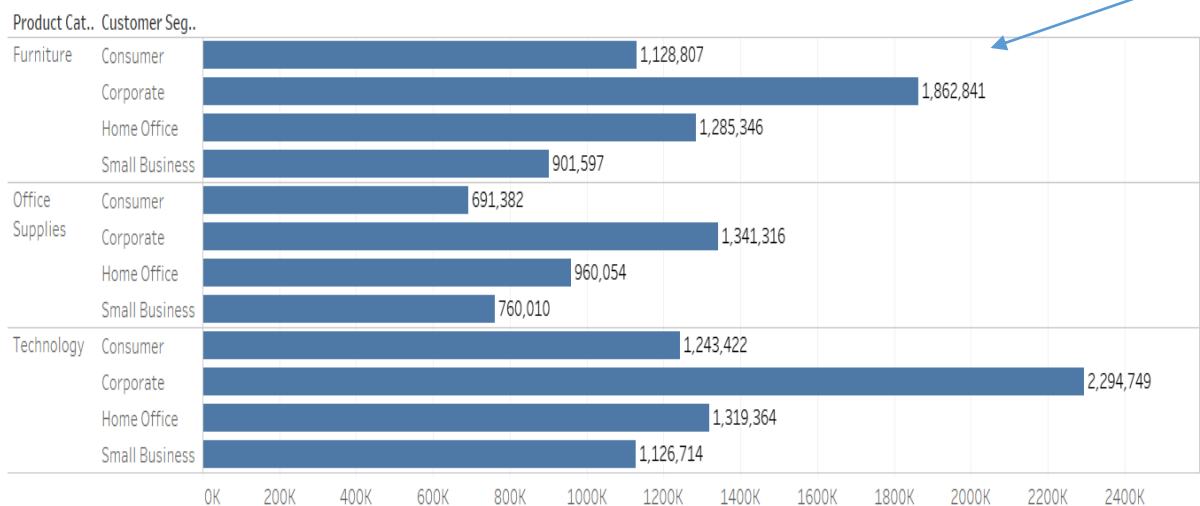
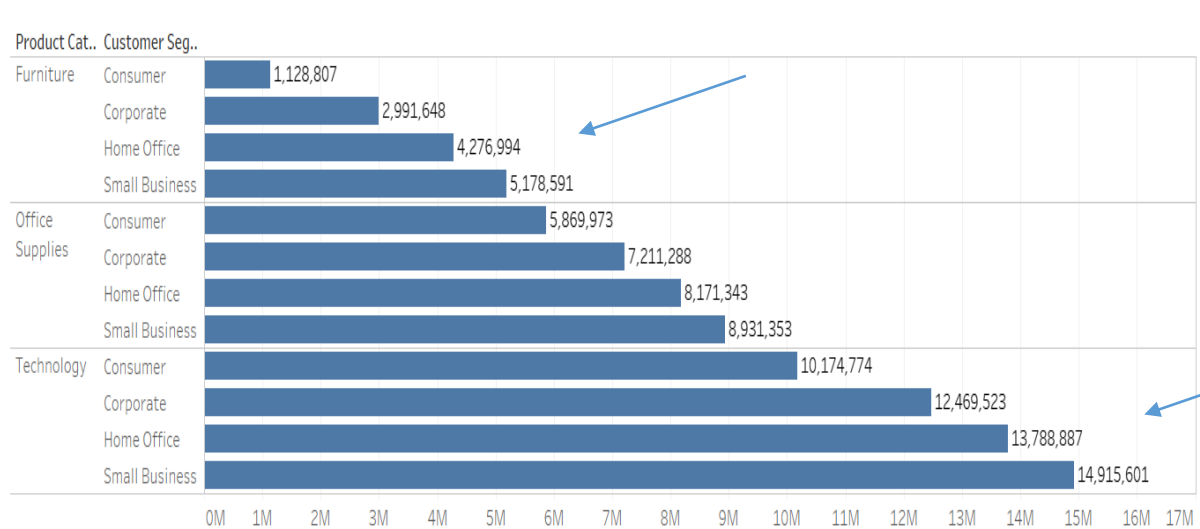
A.What is the total sales of the store? (Ans–14,915,601)

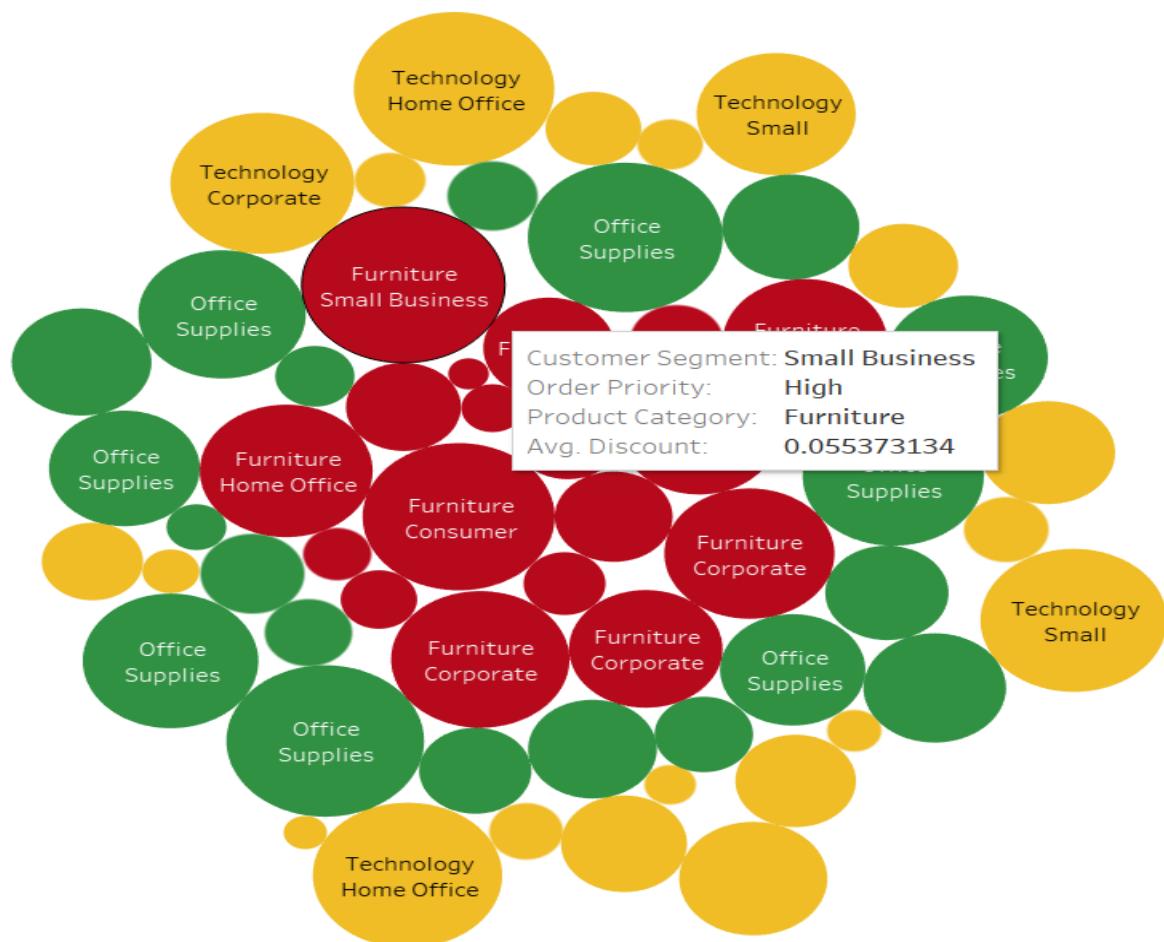
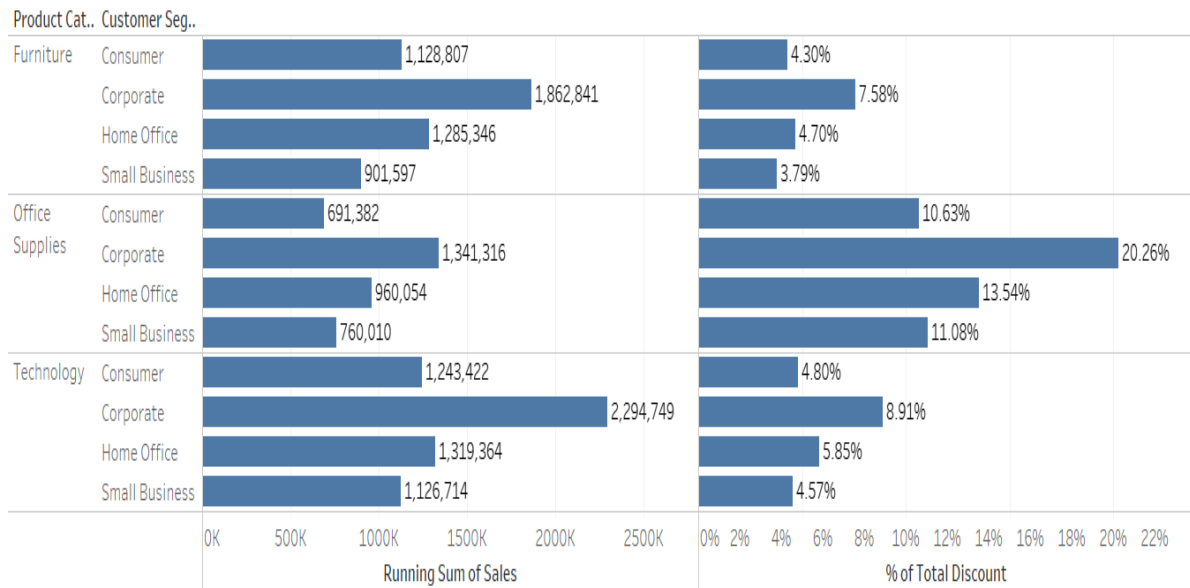
B.What is the total sales of product category =
 “Furniture”? (Ans–5,178,591)

C.What is the total sales of product category = “Furniture” sold to Customer Segment = “Corporate”? (Ans– 1,862,841)

D.Set the number format of Discount to percentage with 2 decimal places.

E.What order priority has highest average discount? (Ans– high at 5.55%)



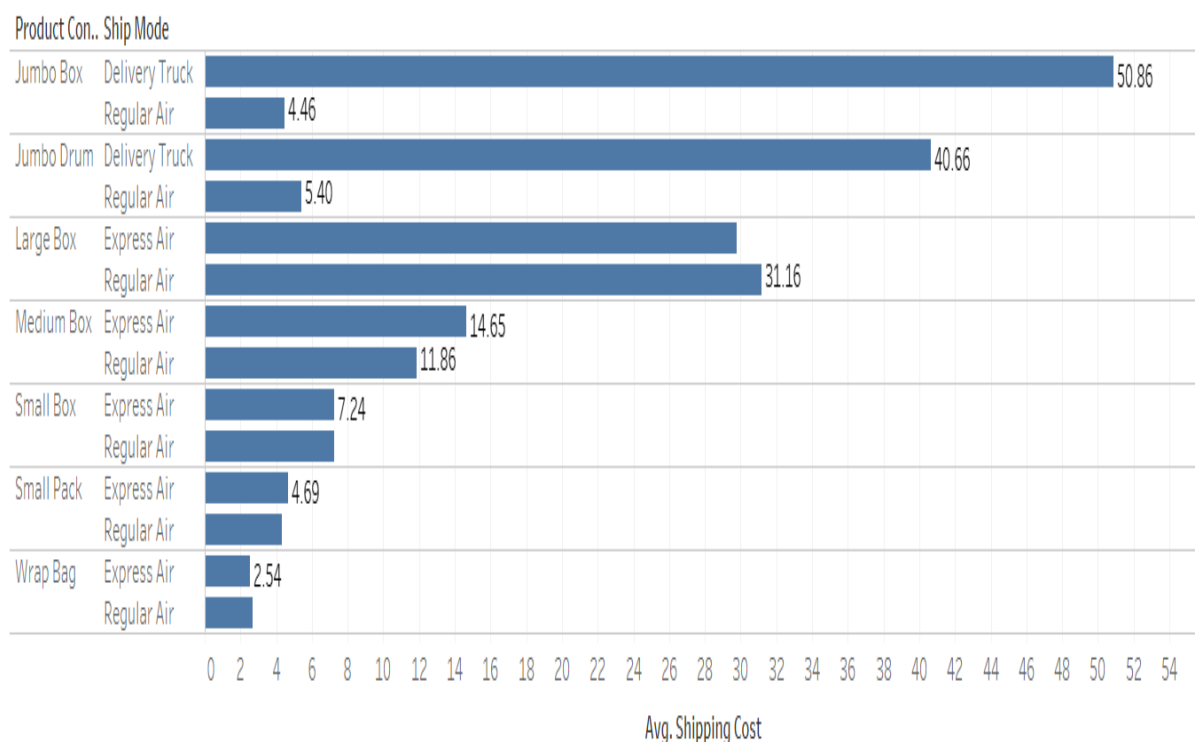


A.For Product Container = “Large Box” which Ship Mode has lowest average shipping cost? (Express Air)

B.For Product Container = “Medium Box” which Ship Mode has lowest average shipping cost? (Regular Air)

C.Which Ship Mode uses only “Jumbo” sized Product Containers? (Delivery Truck)

D.Which Ship Mode doesn’t entertain “Jumbo” sized Product Containers? (Express Air)



ASSIGNMENT 3 – Tableau – MANU GANGRADE – (manu.gangrade0895@gmail.com) – **SUPERSTORE CANADA**

1 Out of all the products shipped in year 2010 which was the largest selling products (in Terms of Sales)

Ans. Bretford CR8500 Series Meeting Room Furniture

2 Of all the products shipped in June 2009 which had the highest quantity?

Ans. Avery494

3 As per the order date what was the total profit generated by Product Category = “Office Supplies “between 1st Aug 2010 to Aug 2012?

Ans. 241,005