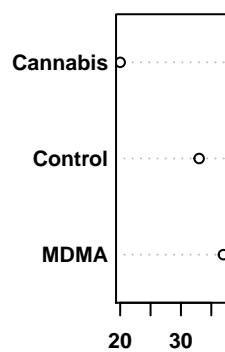
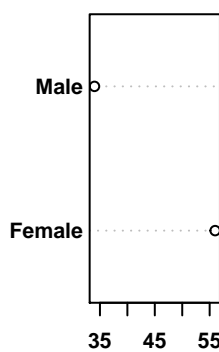


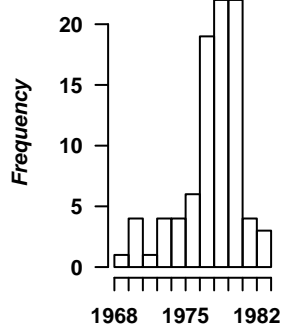
Frequencies for vol



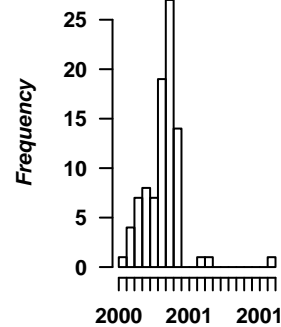
Frequencies for Study gr



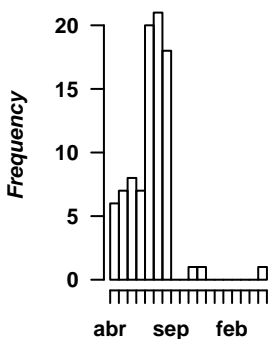
Frequencies for Gender



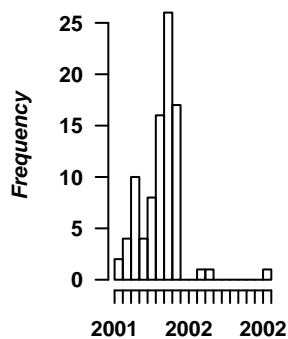
Date of birth  
n:90 m:0



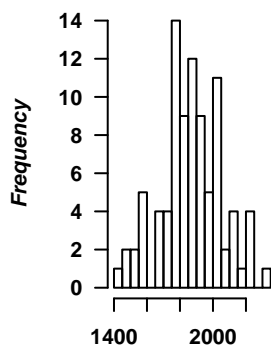
Date of first visit  
n:90 m:0



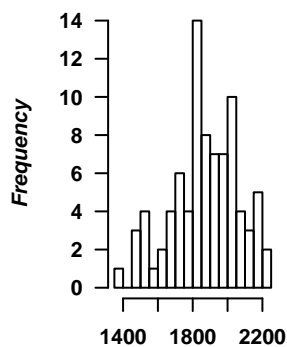
Date of second visit  
n:90 m:0



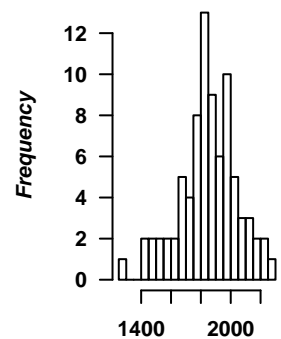
Date of third visit  
n:90 m:0



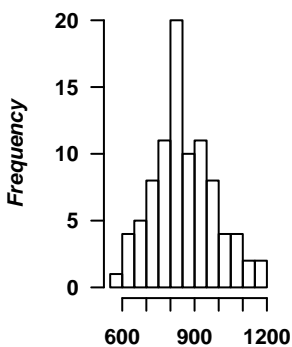
Lymphocytes (1st visit), Cells per mic  
n:90 m:0



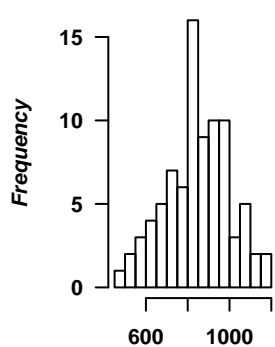
Lymphocytes (2nd visit), Cells per mic  
n:85 m:5



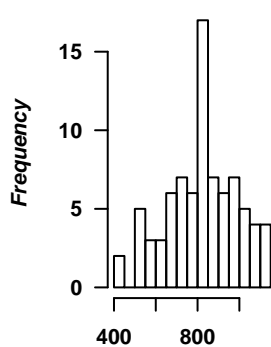
Lymphocytes (3rd visit), Cells per mic  
n:82 m:8



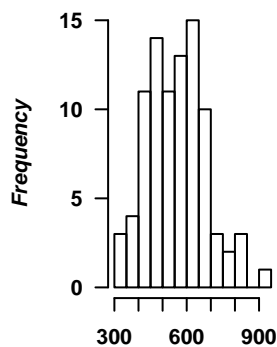
CD4 T cells (1st visit), Cells per mic  
n:90 m:0



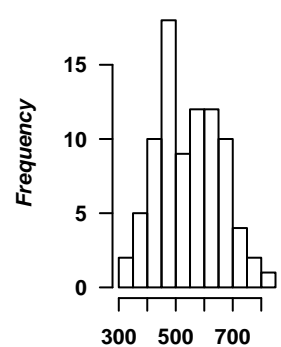
CD4 T cells (2nd visit), Cells per mic  
n:85 m:5



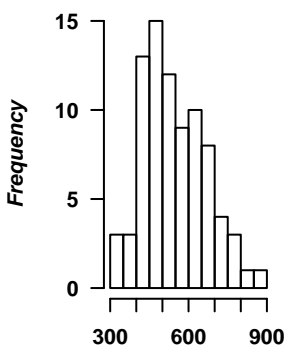
CD4 T cells (3rd visit), Cells per mic  
n:82 m:8



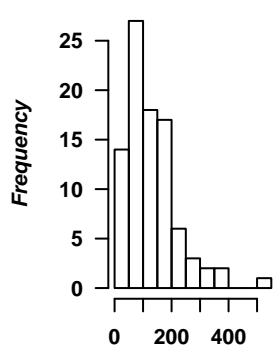
CD8 T cells (1st visit), Cells per mic  
n:90 m:0



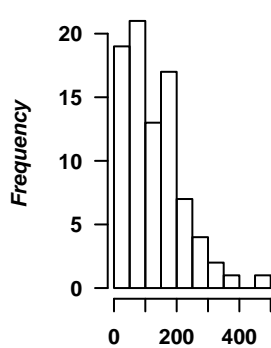
CD8 T cells (2nd visit), Cells per mic  
n:85 m:5



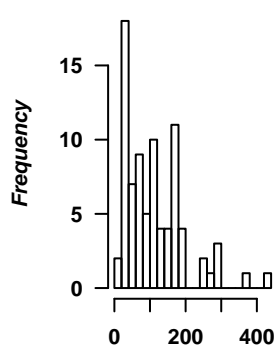
CD8 T cells (3rd visit), Cells per mic  
n:82 m:8



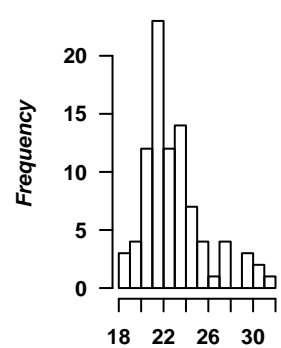
natural killer cells (1st visit), Cells per mic  
n:90 m:0



natural killer cells (2nd visit), Cells per mic  
n:85 m:5



natural killer cells (3rd visit), Cells per mic  
n:82 m:8



Age, Years  
n:90 m:0