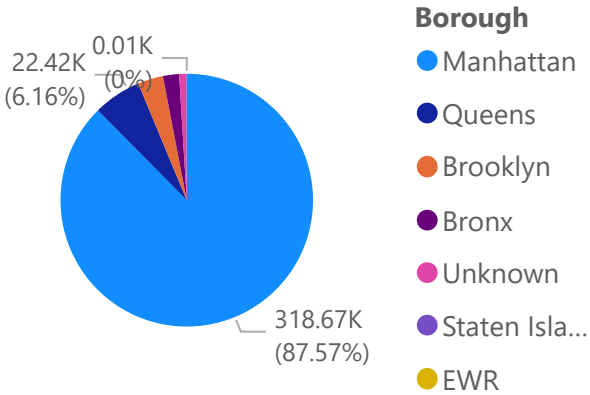


# MANAGEMENT REPORT

Total Revenue	No Of Trips
3.90M	238K

Borough	service_zone	total_amount
Bronx	Boro Zone	136,459.79
Brooklyn	Boro Zone	184,048.50
EWR	EWR	431.86
Manhattan	Boro Zone	405,457.88
Manhattan	Yellow Zone	2,822,163.28
Queens	Airports	143,290.35
Queens	Boro Zone	161,952.08
Staten Island	Boro Zone	8,783.96
Unknown	N/A	40,265.79
Total		3,902,853.49

tip\_amount by Borough

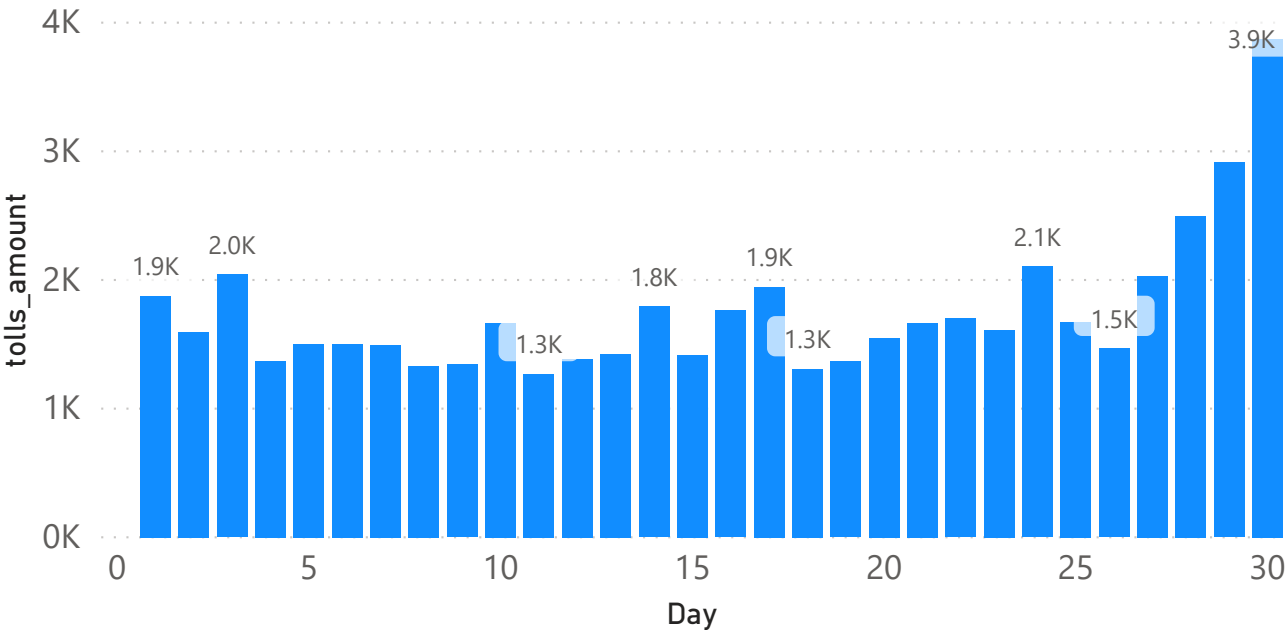


tpep\_pickup\_date

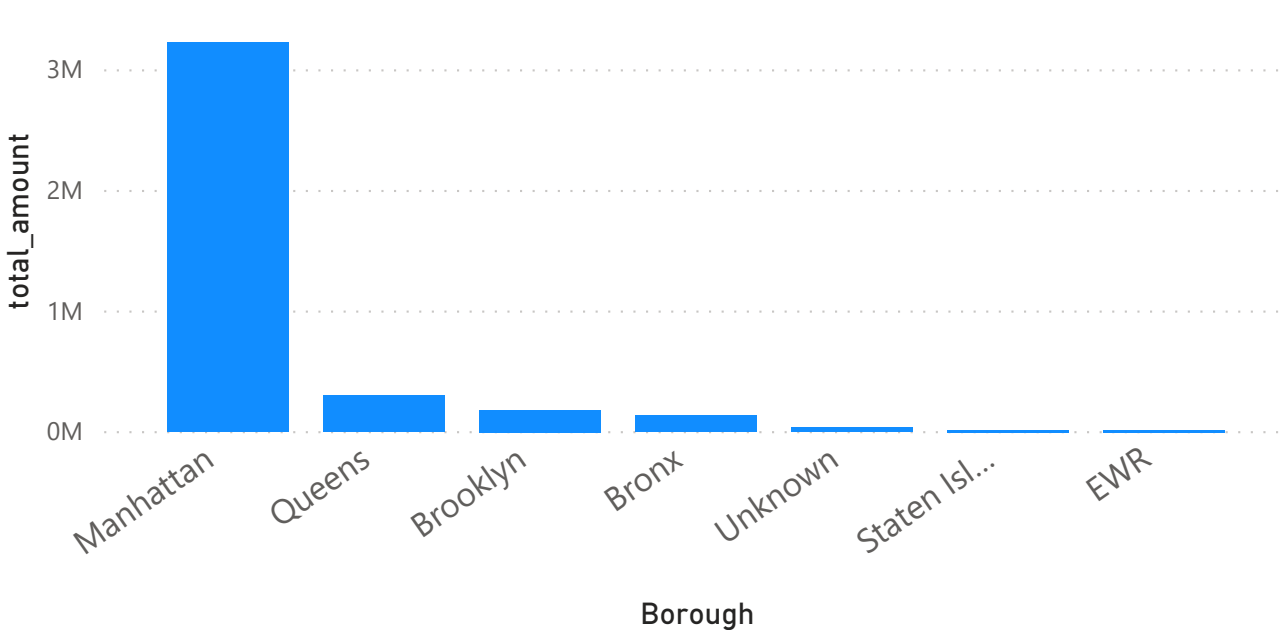
Count of PULocationID	tip_amount	service_zone	Zone	Borough
9519	14,373.72	Yellow Zone	Yorkville West	Manhattan
4312	7,506.17	Yellow Zone	Yorkville East	Manhattan
404	1,102.93	Yellow Zone	World Trade Center	Manhattan
220	276.82	Boro Zone	Woodside	Queens
84	131.11	Boro Zone	Woodlawn/Wakefield	Bronx
41	93.37	Boro Zone	Woodhaven	Queens
30	103.16	Boro Zone	Windsor Terrace	Brooklyn
72	119.73	Boro Zone	Williamsburg (South Side)	Brooklyn
32	70.86	Boro Zone	Williamsburg (North Side)	Brooklyn
172	270.98	Boro Zone	Williamsbridge/Olinville	Bronx
1	2.75	Boro Zone	Willets Point	Queens
27	30.25	Boro Zone	Whitestone	Queens
237861	363,918.78			

MONTH NAME	DAY OF WEEK	No of trips	tip_amount	tolls_amount	total_amount
April	Friday	37958	57,497.27	7,743.63	613,523.54
April	Monday	32777	49,869.92	6,504.31	535,768.65
April	Saturday	25683	38,112.22	5,623.38	416,025.33
April	Sunday	19592	31,267.05	5,721.59	332,552.52
April	Thursday	44106	67,841.18	10,172.88	730,695.38
April	Tuesday	33752	51,835.73	7,442.48	555,917.74
April	Wednesday	43993	67,495.41	9,227.25	718,370.33
Total		237861	363,918.78	52,435.52	3,902,853.49

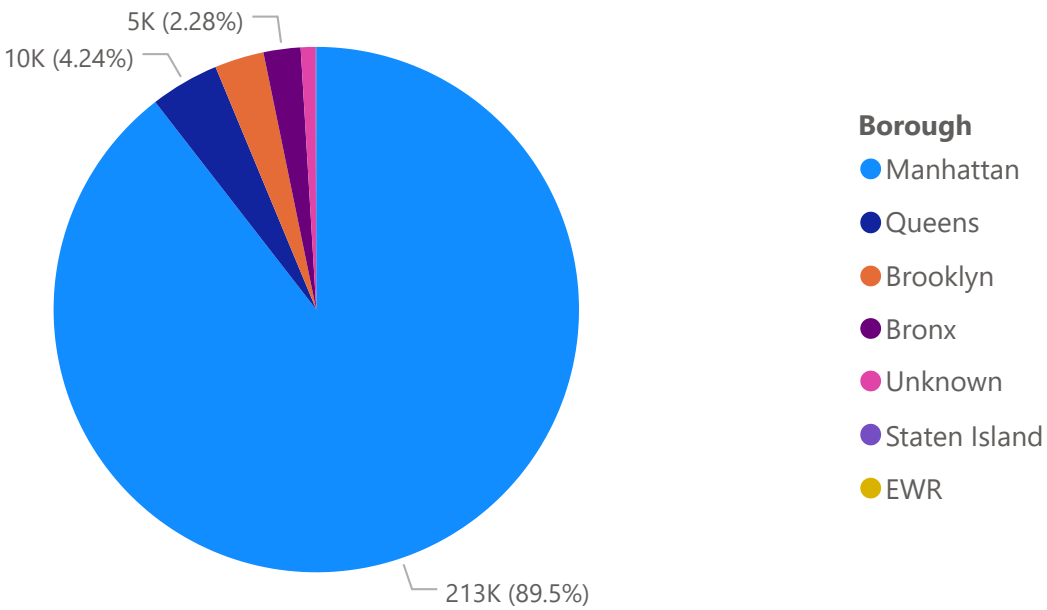
Monthly Sales



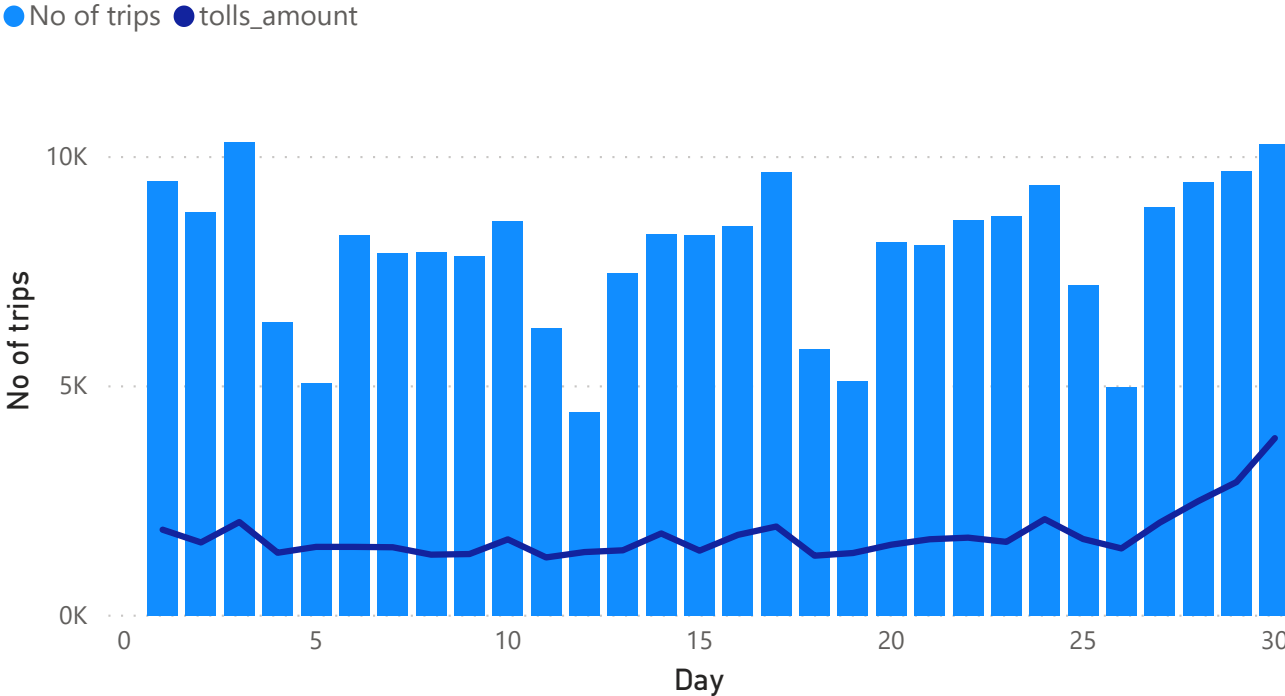
Sales by Borough



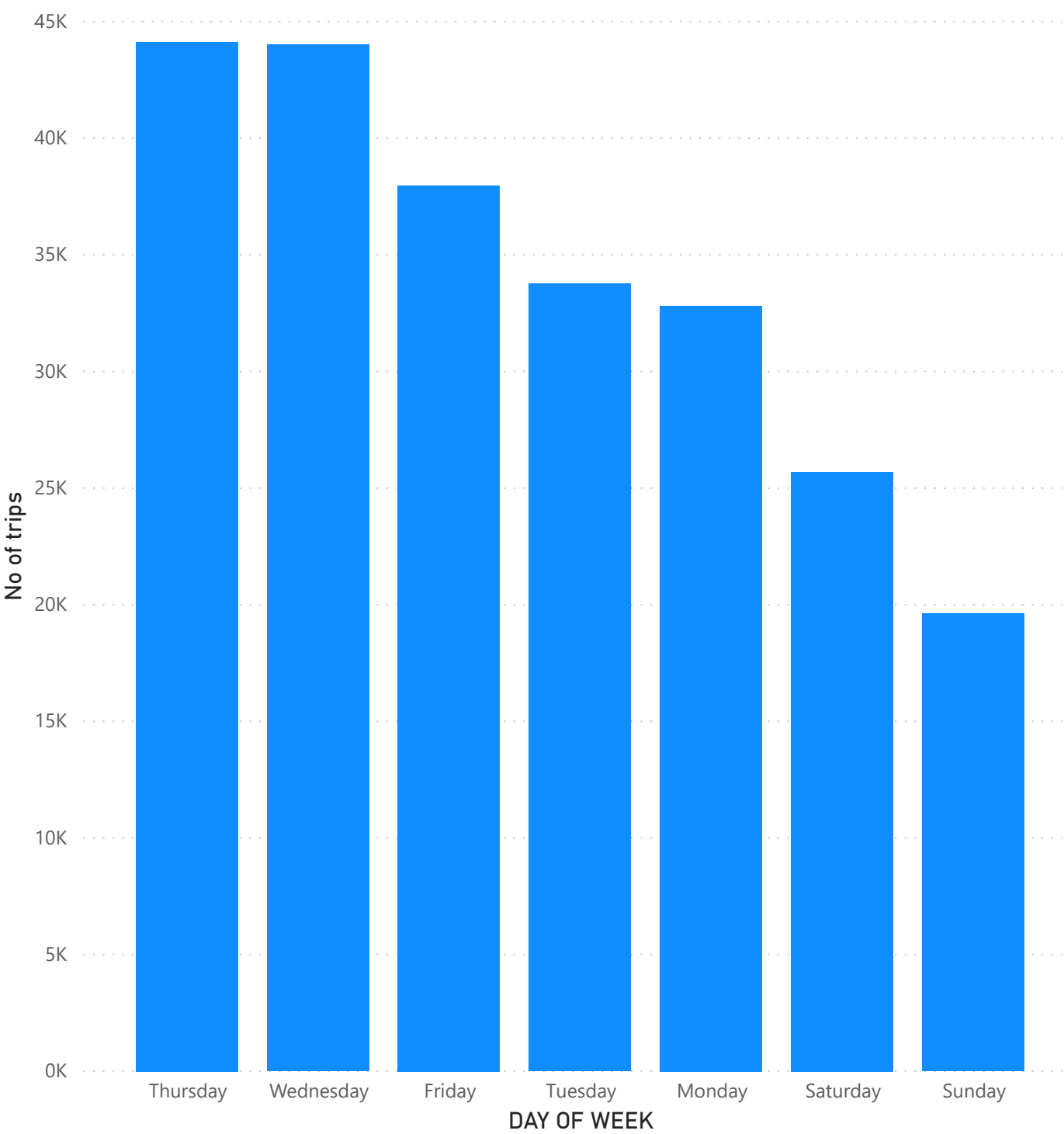
Customer by Borough



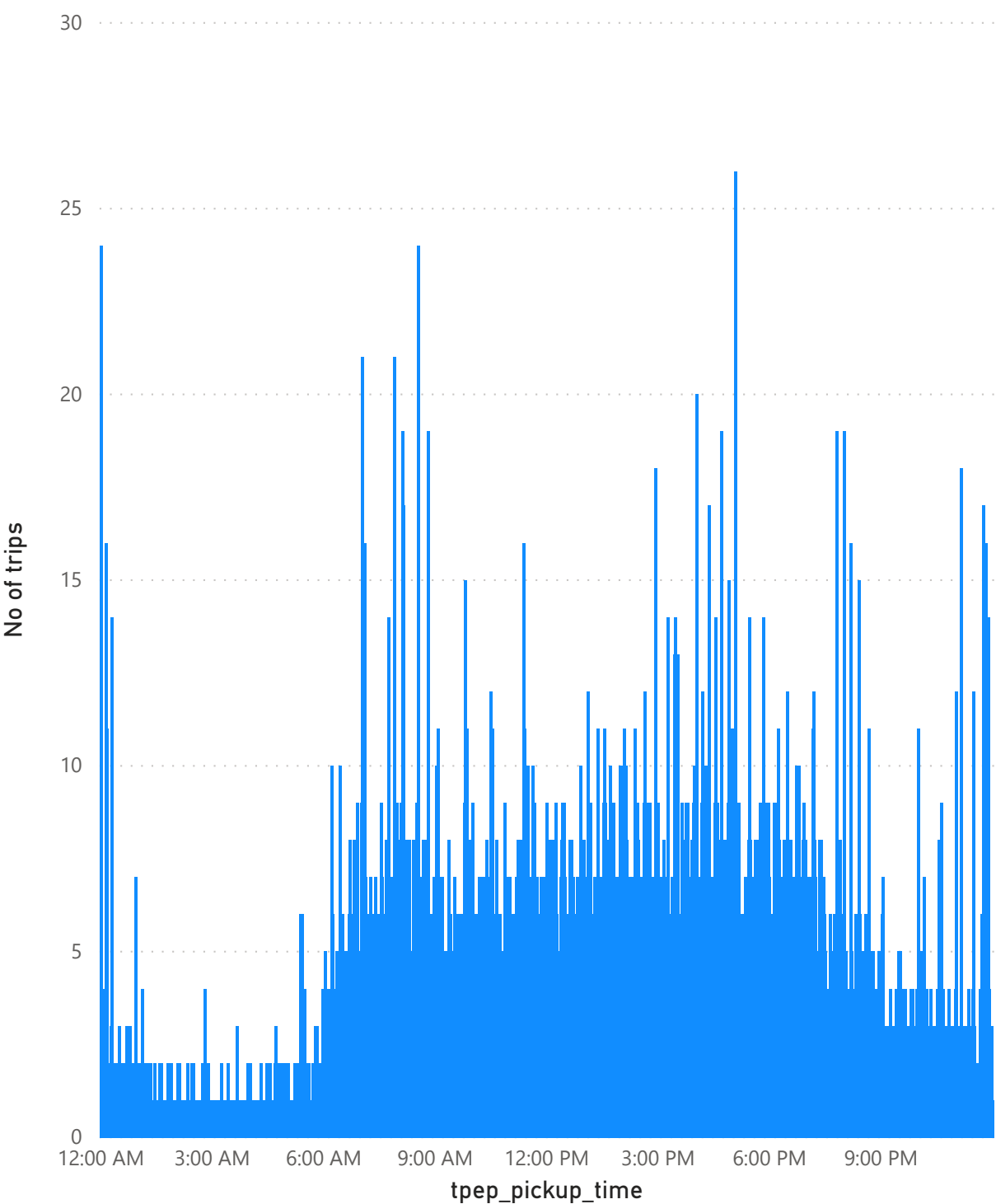
No of trips and tolls\_amount by Day



No of trips by DAY OF WEEK



No of trips by tpep\_pickup\_time



Borough	LocationID	Zone	service_zone	tip_amount
Bronx	3	Allerton/Pelham Gardens	Boro Zone	101.24
Bronx	18	Bedford Park	Boro Zone	152.06
Bronx	20	Belmont	Boro Zone	78.72
Bronx	31	Bronx Park	Boro Zone	2.75
Bronx	32	Bronxdale	Boro Zone	63.55
Bronx	46	City Island	Boro Zone	5.50
Bronx	47	Claremont/Bathgate	Boro Zone	186.48
Bronx	51	Co-Op City	Boro Zone	270.93
Bronx	59	Crotona Park	Boro Zone	19.25
Bronx	60	Crotona Park East	Boro Zone	94.08
Bronx	69	East Concourse/Concourse Village	Boro Zone	218.99
Bronx	78	East Tremont	Boro Zone	169.67
Bronx	81	Eastchester	Boro Zone	156.80
Bronx	94	Fordham South	Boro Zone	90.03
Bronx	119	Highbridge	Boro Zone	184.55
Bronx	126	Hunts Point	Boro Zone	122.91
Bronx	136	Kingsbridge Heights	Boro Zone	273.02
Bronx	147	Longwood	Boro Zone	124.32
Bronx	159	Melrose South	Boro Zone	713.23
Bronx	167	Morrisania/Melrose	Boro Zone	197.43
Bronx	168	Mott Haven/Port Morris	Boro Zone	518.01
Bronx	169	Mount Hope	Boro Zone	142.71
Bronx	174	Norwood	Boro Zone	366.63
Bronx	182	Parkchester	Boro Zone	165.82
Bronx	183	Pelham Bay	Boro Zone	118.44
Bronx	184	Pelham Bay Park	Boro Zone	2.75
Bronx	185	Pelham Parkway	Boro Zone	454.67
Bronx	200	Riverdale/North Riverdale/Fieldston	Boro Zone	41.25
Bronx	208	Schuylerville/Edgewater Park	Boro Zone	82.74
Bronx	212	Soundview/Bruckner	Boro Zone	59.00
Total				364,183.79

tip\_amount by Zone

