

# Software Engineering Wage Equity Analysis

## Interactive Dashboard for Salary Disparities and Demographic Analysis

Select date range



Average Salary

168,005.44

Tech Leadership Representation

56.00%

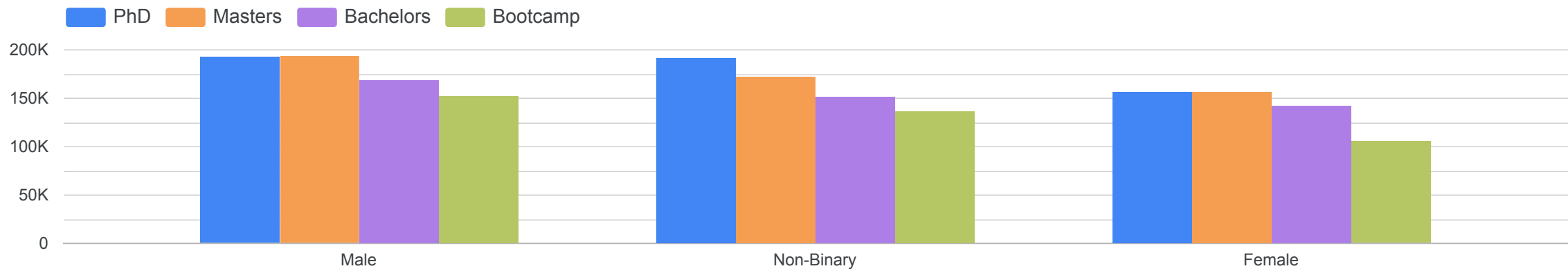
Advanced Education Rate

44.20%

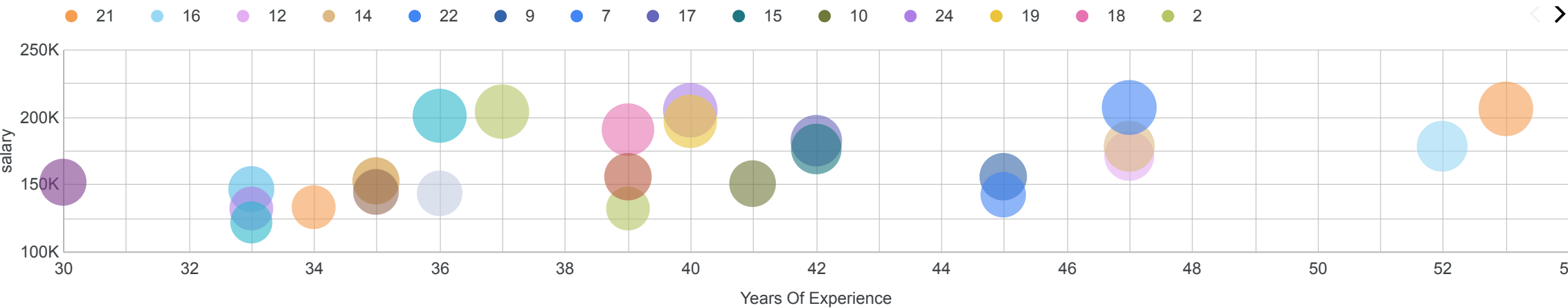
Education Premium

13.5%

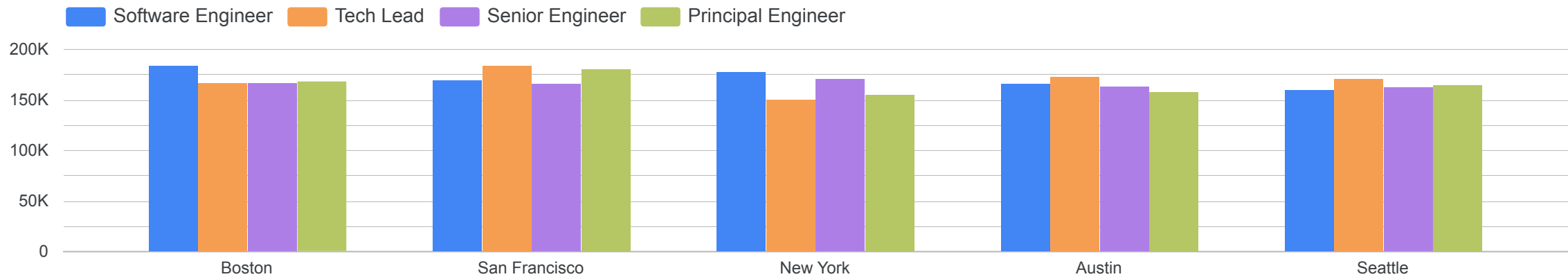
### salary by gender



### Distribution of Years Of Experience by salary, size indicates salary



### salary by location and job\_title



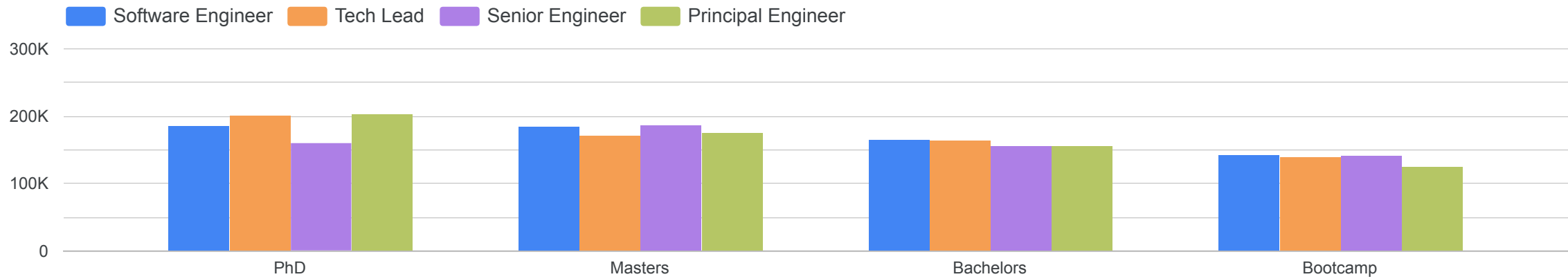
### Dashboard Report Table

gender <div></div>		race_ethnicity	salary <div></div>	Record Count
1.	Female	Other	159,213.09	7
2.	Female	Black	152,349.28	40
3.	Female	Hispanic	151,140.67	25
4.	Female	Asian	144,210.29	96
5.	Female	White	143,298.75	115
6.	Male	Hispanic	180,924.67	68
7.	Male	White	178,186.44	299

1 - 15 / 15



### Average Salary by education\_level and job\_title



### Distribution of salary by employee\_id, size indicates Record Count

