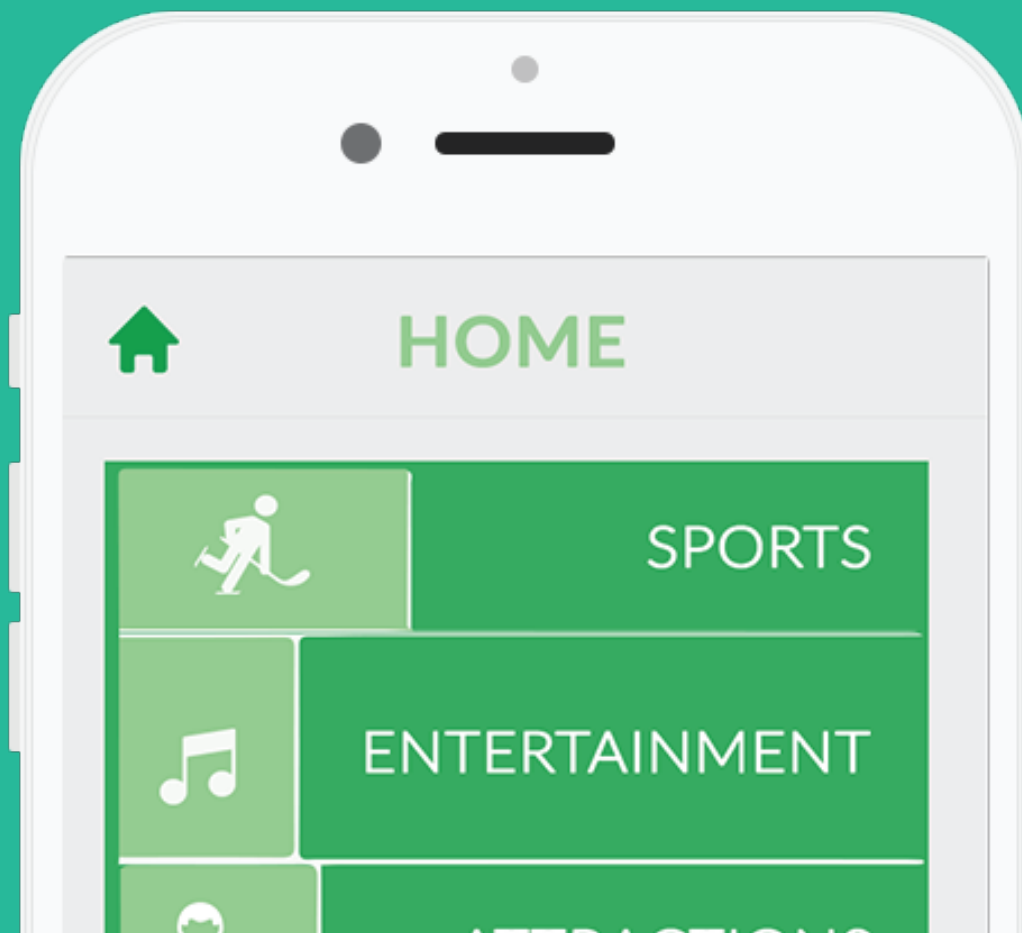


Group Fus Ro Dah

Vancouverite

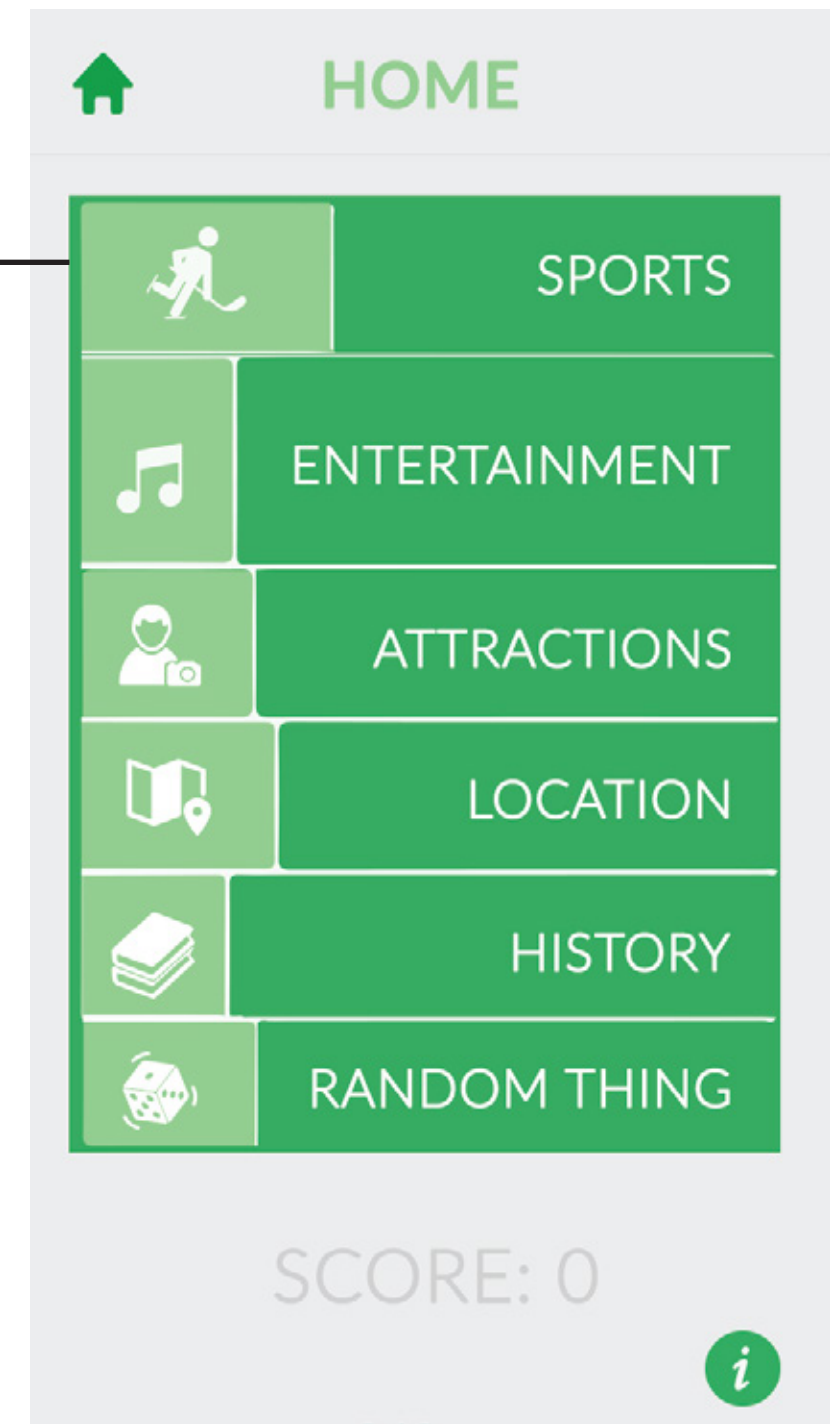
A quiz App to test your knowledge about Vancouver



FEATURES

HOME MENU WITH SIX CATEGORIES

- Home Menu with six categories
- Random button which selects random category
- Score System to keep track of user score



FEATURES

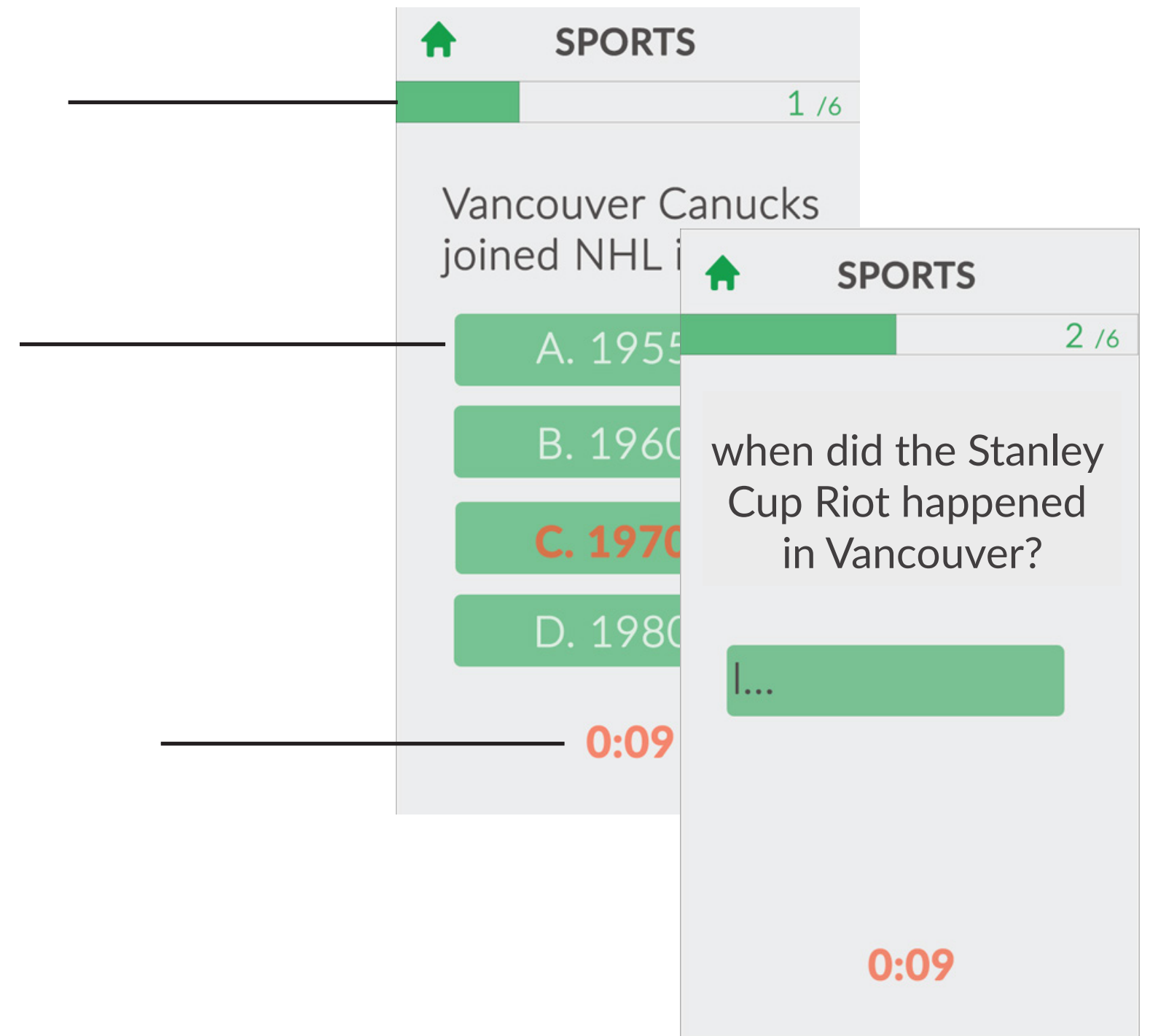
PROGRESS BAR

DIFFERENT TYPES OF USER INPUT

YOU WILL ANSWER THEM WITH
SINGLE SELECTION, MULTIPLE
SELECTION, AND TEXT FILED.

TIMER FOR EACH QUESTIONS

YOU HAVE 60 SECONDS



DEMO

DEMO TIME

THE DEMO IS 70 % COMPLETED

F o n t

Lato

abcdefghijklmnopqrstuvwxyz
ABCDEFGHIJKLMNOPQRSTUVWXYZ
123456789!@#\$%^&*()::;

C o l o u r



I c o n



Technical Decision



A N G U L A R J S



J Q U E R Y



B O O S T R A P

WHY ANGULAR JS?

MVC Pattern

Rich Reference Availability Online

StackOverFlow

YouTube Tutorials




Why jQuery?

Time saving

For example:

```
function fillProgressBar(index){  
    index++;  
    $("#p"+index).css("background-color","#78c192");  
}
```



But please note that AngularJs often does not require jQuery to complete a job. If you want to learn deep into AngularJS, it is best to stop using jQuery.

Why Bootstrap?

Grid System & Easy responsive width styling

Using Bootstrap:

```
<div class="row">
  <div class="col-md-4"></div>
  <div class="col-md-4"></div>
  <div class="col-md-4"></div>
</div>
```

Using Normal CSS.HTML

```
<div class="my-row">
  <div class="my-col"></div>
  <div class="my-col"></div>
  <div class="my-col"></div>
</div>
```

```
.my-row{
  width: 100%;
}
.my-col{
  float: left;
  width: 33%;
}
```

Json.

Used for storing questions

AJAX call for calling the data

Easy future maintenance



SetInterval.

\$interval in Angular JS

Used for time logic

```
function timerStart(){  
    $scope.time_limit = 59; //seconds  
    timerInterval = $interval(function(){  
        $scope.time_limit -= 1;  
        //console.log($scope.time_limit);  
        if($scope.time_limit < 1)  
            $scope.submitAnswer();  
    }, 1000);  
}
```

\$locationChangeStart.

Used to detect user Navigation from one view to another

Cancel timer, detect manual user navigation

```
//stop the timer when navigating away manually
$scope.$on('$locationChangeStart', function (event, newUrl, oldUrl) {
    timerStop();
})
});
```

Design.

The design establish effective communication with the user.

Good user experience that encourage users to play

Flat navigation style, users are easy to navigate

Development.

Functional mechanism with the support from Angular JS / jQuery / bootstrap /

Customized and notable logic

