



BANK LOAN REPORT | SUMMARY

Total Loan Applications

38.6K

MTD
4.3K

MoM
6.9%

Total Funded Amount

\$435.8M

MTD
\$54.0M

MoM
13.0%

Total Amount Received

\$473.1M

MTD
\$58.1M

MoM
15.8%

Avg Interest Rate

12.0%

MTD
12.4%

MoM
3.5%

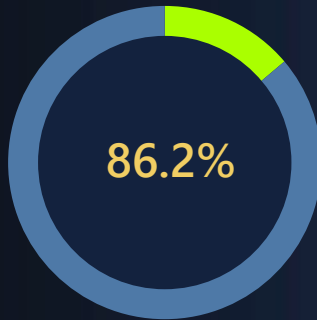
Avg DTI

13.3%

MTD
13.7%

MoM
2.7%

GOOD LOAN ISSUED



Good Loan Applications

33.2K

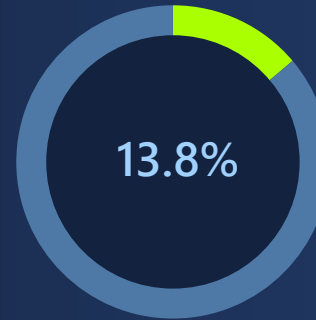
Good Loan Funded Applications

\$370.2M

Good Loan Amount Received

\$37.3M

BAD LOAN ISSUED



Bad Loan Applications

5.3K

Bad Loan Total Funded Amount

\$65.5M

Bad Loan Amount Received

\$37.3M

LOAN STATUS

Loan Status	Total Loan Applications	Total Amount Received	Total Funded Amount	MTD Total Funded Amount	MTD Total Amount Received	Avg Int Rate	Avg DTI
Current	1,098	\$24.2M	\$18.9M	\$3.9M	\$4.9M	15.1%	14.7%
Charged Off	5,333	\$37.3M	\$65.5M	\$8.7M	\$5.3M	13.9%	14.0%
Fully Paid	32,145	\$411.6M	\$351.4M	\$41.3M	\$47.8M	11.6%	13.2%
Grand Total	38,576	\$473.1M	\$435.8M	\$54.0M	\$58.1M	12.0%	13.3%

Purpose

All

Grade

All

Verification Status

All



BANK LOAN REPORT | OVERVIEW

Total Loan Applications

38.6K

MTD
4.3K

MoM
6.9%

Total Funded Amount

\$435.8M

MTD
\$54.0M

MoM
13.0%

Total Amount Received

\$473.1M

MTD
\$58.1M

MoM
15.8%

Avg Interest Rate

12.0%

MTD
12.4%

MoM
3.5%

Avg DTI

13.3%

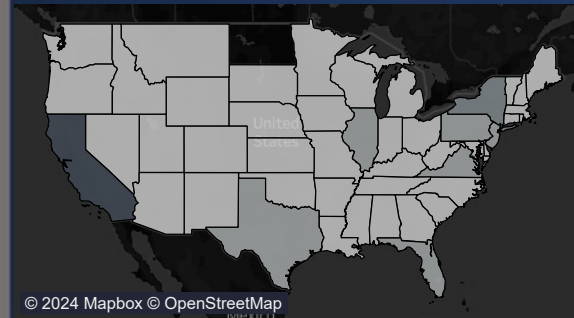
MTD
13.7%

MoM
2.7%

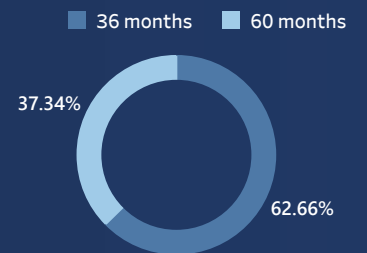
Total Funded Amount by Month



Total Funded Amount by States



Total Funded Amount by Month



Select Measure
Total Funded Amount

Purpose
All

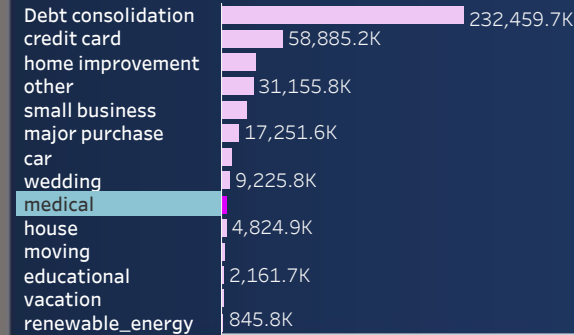
Grade
All

Verification Status
All

Total Funded Amount by Employee Length



Total Funded Amount by Purpose



Total Funded Amount by Home Ownership

