

blinkit

India's Last Minute App

FILTER PANEL

Outlet Location...

All

Outlet Size

All

Item Type

All

\$1.20M

TOTAL SALES



\$141

AVG SALES



8523

NO. OF ITEMS



3.9

AVG RATING



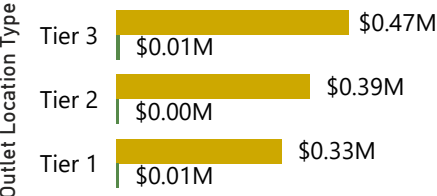
FAT CONTENT

Low Fat Regular

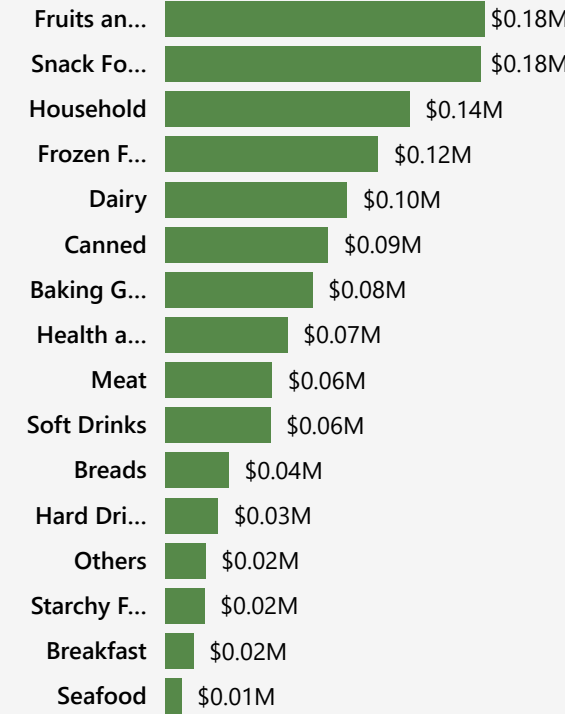


FAT BY OUTLET

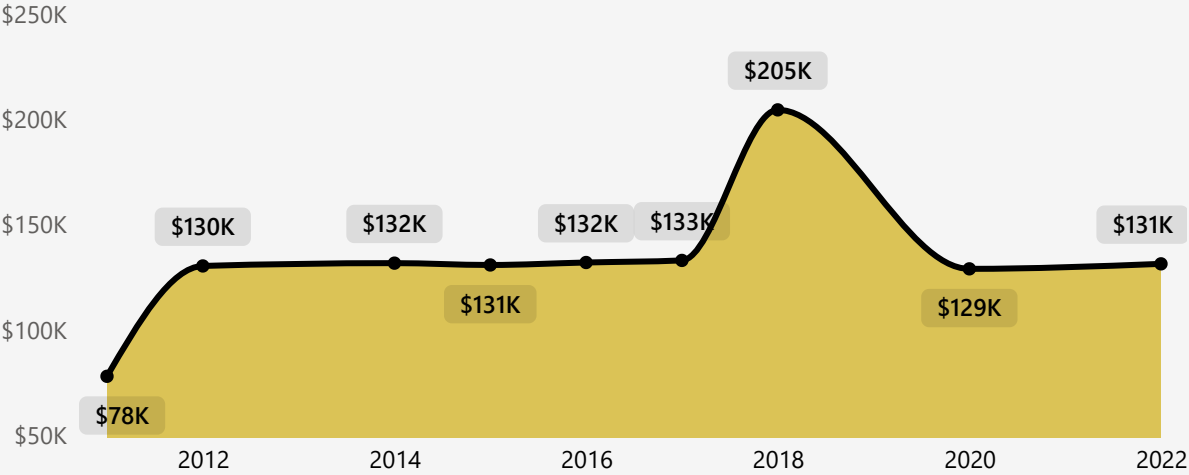
Low Fat Regular



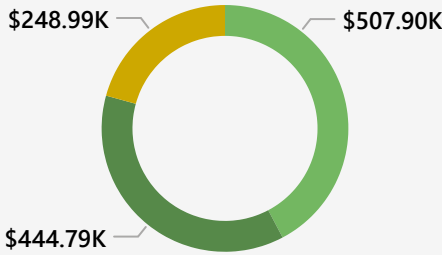
ITEM TYPES



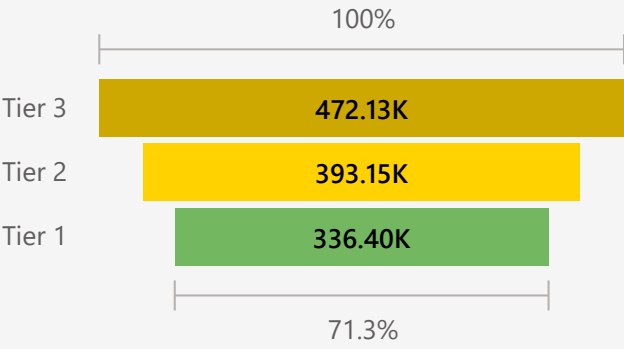
OUTLET ESTABLISHMENT



OUTLET SIZE



OUTLET LOCATION



OUTLET TYPE

Outlet Type	Total Sale	No. of Items	Avg Sales	Avg Rating	Item Visibility
Supermarket Type1	\$0.79M	5577	\$141.21	3.9	338.65
Grocery Store	\$0.15M	1083	\$140.29	3.9	113.57
Supermarket Type2	\$0.13M	928	\$141.68	3.9	56.62
Supermarket Type3	\$0.13M	935	\$139.80	3.9	54.80