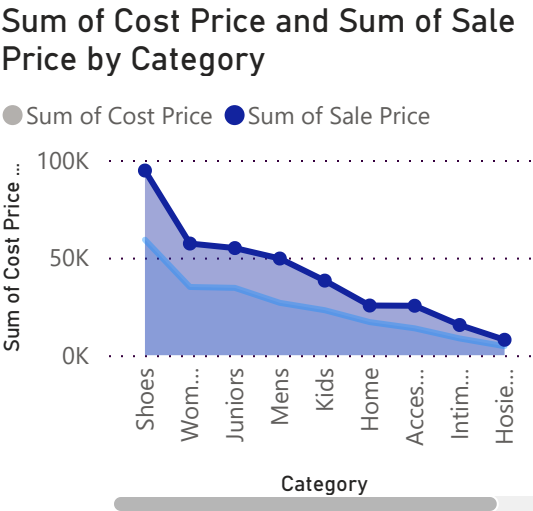
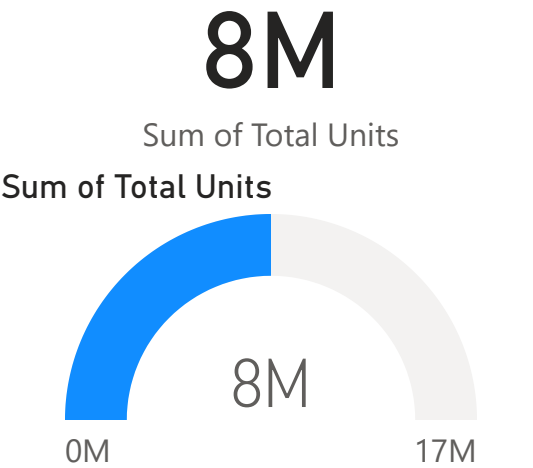


Postcode

2154	2158	2350
2478	2480	2485
2539	2541	2560



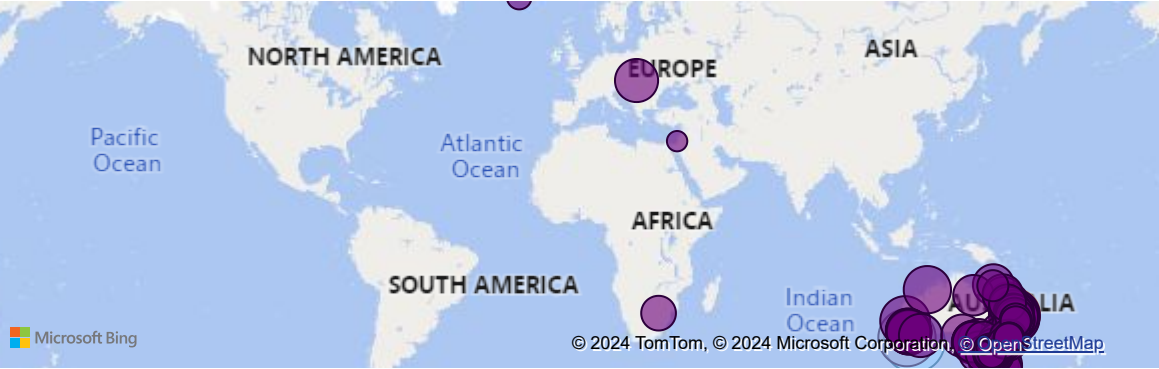
Category	Sum of Cost Price	Sum of Sale Price	Sum of Total Units	Sum of Cost Value
Accessories	13,768.22	25,329.95	580560	1,340,807.93
Groceries	3,773.02	5,085.29	1163367	1,205,764.09
Home	16,963.00	25,444.93	1620331	3,768,120.55
Hosiery	4,611.90	7,898.40	283148	559,820.13
Intimate	8,590.09	15,471.82	434508	977,289.44
Juniors	34,495.98	54,880.28	848608	3,256,886.97
Kids	23,054.61	38,210.97	957098	2,849,207.34
Mens	26,828.68	49,522.51	1206894	4,535,906.00
Shoes	59,151.69	94,598.89	521064	4,105,052.53
Womens	34,951.71	57,199.84	638260	2,450,786.56
Total	226,188.90	373,642.88	8253838	25,049,641.54



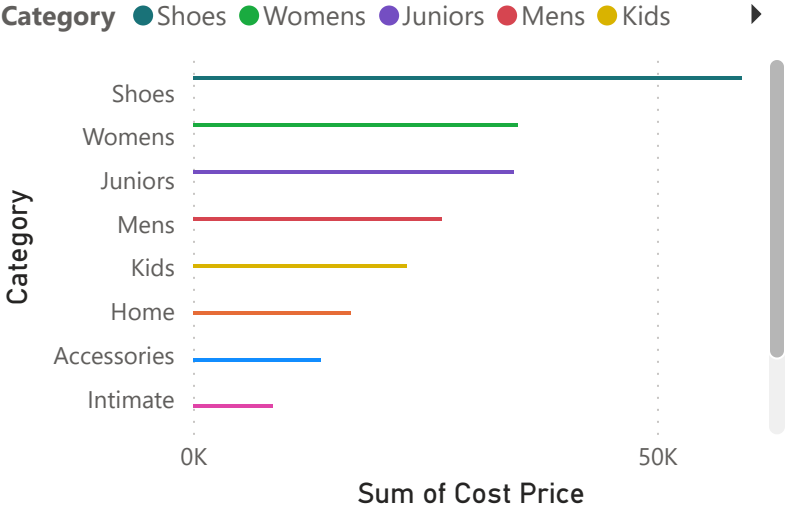
Ask a question about your data

Try one of these to get started

Sum of Postcode and Sum of Postcode by Postcode



Sum of Cost Price by Category and Category



Sum of Total Units by Category

