

## Navigation

● Home

● Action

● Detail

# HR Dashboard

Full Insight

Total Employees

1,470

Male



882

60%

Female



588

40%

Due for promotion

72

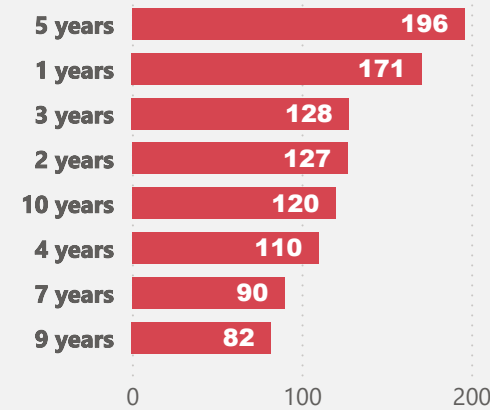
4.9%

Not Due

1,398

95.1%

Service years



On Service

1,353

92.04%

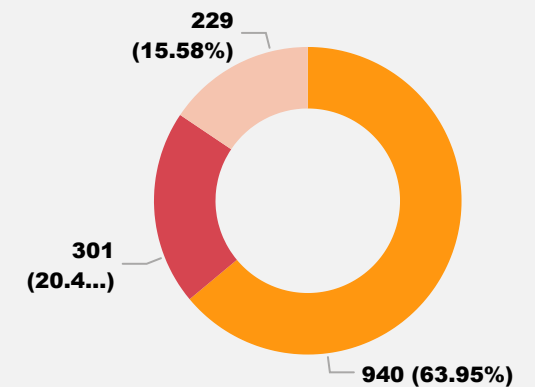
Next Lay Off

117

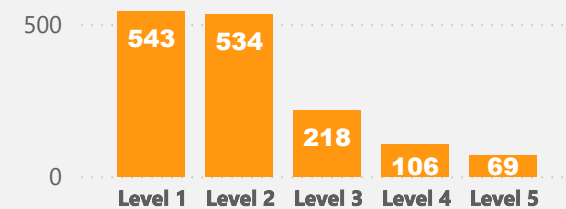
7.96%

Total Emp by Distance Status

● Very close ● Close ● Very far



Total Emp by Job Level



Navigation

● Home

● Action

● Detail



**HR Dashboard**  
Full Insight

Total Employees

**1,470**

Male



**882**  
**60%**

Female



**588**  
**40%**

**Employee name** **Due for promotion**

Abbey Schindler	0
Abe J Macleod	0
Abe Morales	0
Abe X Paro	0
Abram Q Keffer	0
Abram S Manrique	0
Adalberto W Creek	0
Adam B Katzer	0
Adelaide L Harrop	1
Adele M Burnam	0
Adelia Abbas	0
Adelia U Villagomez	0

**Total** **72**

**Employee name** **Will be layed off**

Abbey Schindler	0
Abe J Macleod	0
Abe Morales	0
Abe X Paro	0
Abram Q Keffer	0
Abram S Manrique	0
Adalberto W Creek	1
Adam B Katzer	0
Adelaide L Harrop	1
Adele M Burnam	0
Adelia Abbas	0
Adelia U Villagomez	0

**Total** **117**

**Those are the set of  
employees that  
would either need  
to be promoted or  
retired**

Navigation

Home

Action

Detail

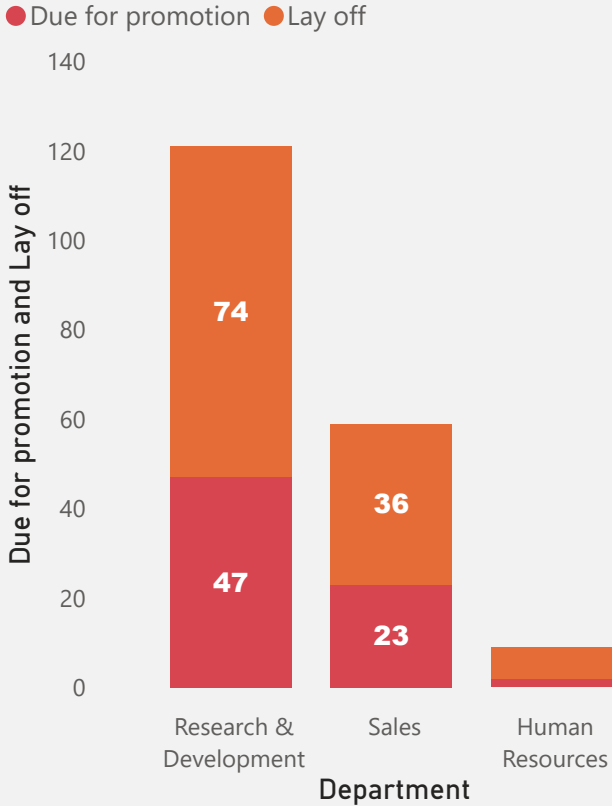
HR Dashboard  
Full Insight

Total Employees  
1,470

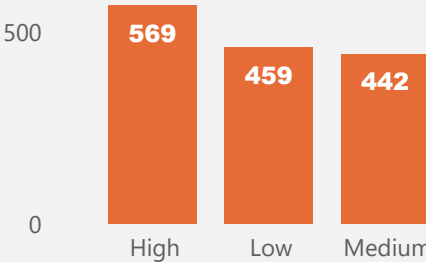
Male  
882  
60%

Female  
588  
40%

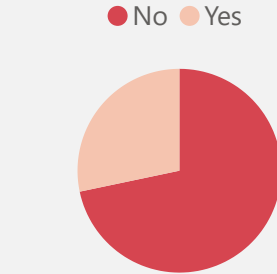
Due for promotion and Lay off by Department



Total Emp by Job satisfaction



Total Emp by OverTime



High Rating  
84.63%

Low Rating  
15.37%

JobRole	Total Emp	Due for promotion	Will be layed off
Sales Executive	326	16	20
Research Scientist	292	3	5
Laboratory Technician	259	3	5
Manufacturing Director	145	4	9
Healthcare Representative	131	16	13
Manager	102	22	44
Total	1,470	72	117