

Riyadh Hospital Admissions Dataset (2020–2024)

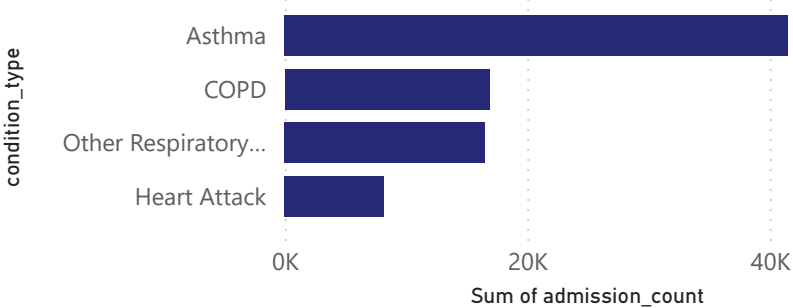
Ask a question about your data

Try one of these to get started

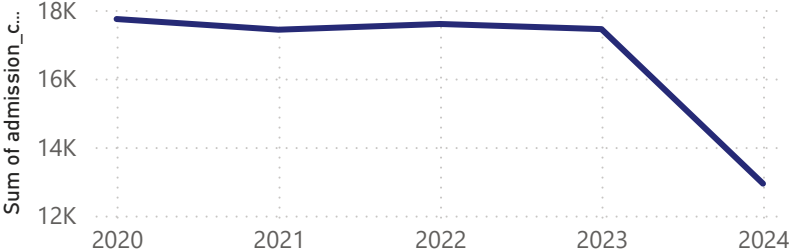
total hour

count time buckets

Sum of admission_count by condition_type



Sum of admission_count by Year



Sum of admission_count

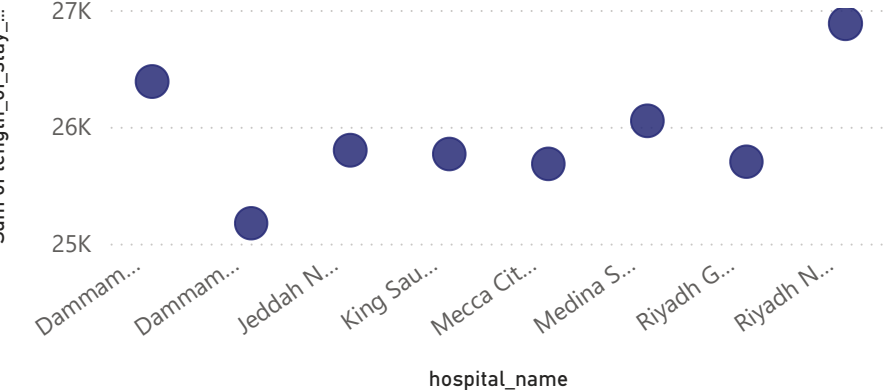
83K

Count of Weekday

41.544K

Riyadh National Hospital	
10738	10873698
Sum of admission_count	Sum of Year
Jeddah National Hospital	
10500	10420978
Sum of admission_count	Sum of Year
Dammam Central Hospital	
10495	10687705
Sum of admission_count	Sum of Year

Sum of length_of_stay_avg and Sum of admission_count by hospital_name

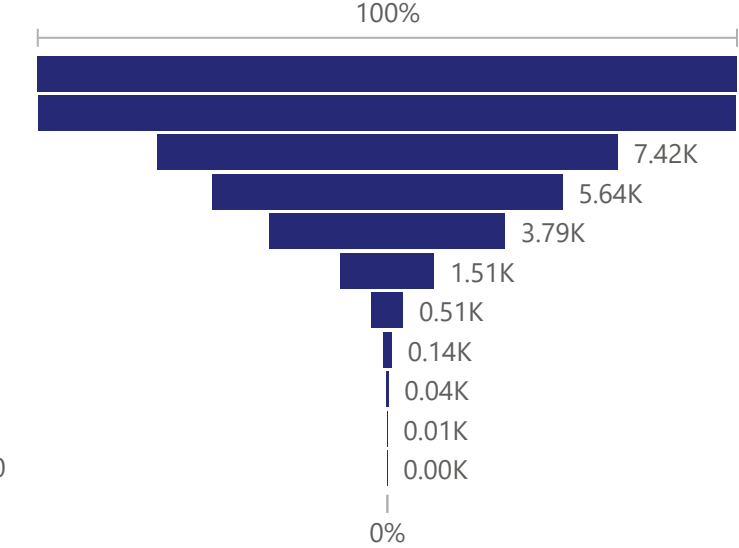


Sum of length_of_stay_avg

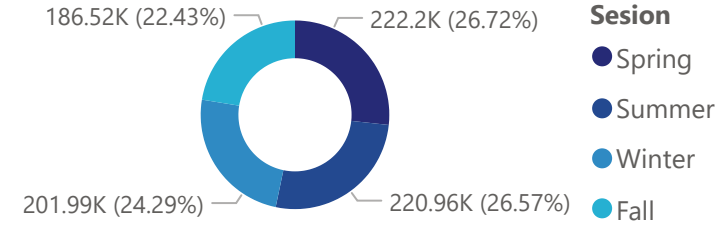
207.45K

Time Bucket	Weekday	Total
Morning	58971	58971
Night	24157	24157
Total	83128	83128

Count of Time Bucket by admission_count



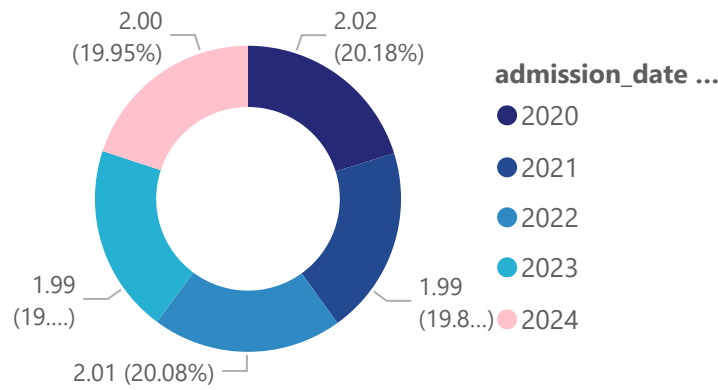
Sum of daily_medication_dosage by Sesion



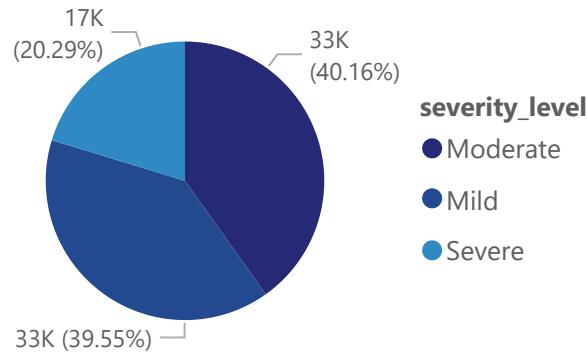
Sum of admission_count by hospital_name

Riyadh National Hos...	Medina Specialist H...	Riyadh Gen...
Jeddah National Ho...	Mecca City Hospital	Dammam G...
Dammam Central H...	King Saud Hospital	

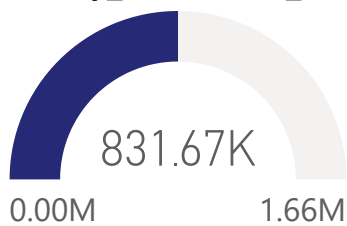
Average of admission_count by Year



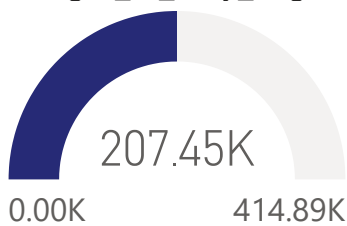
Sum of admission_count by severity_level



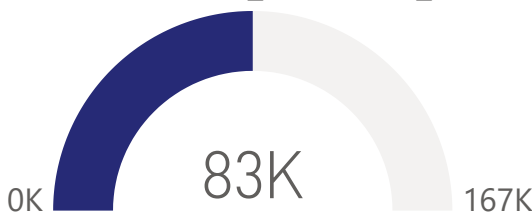
Sum of daily_medication_dosage



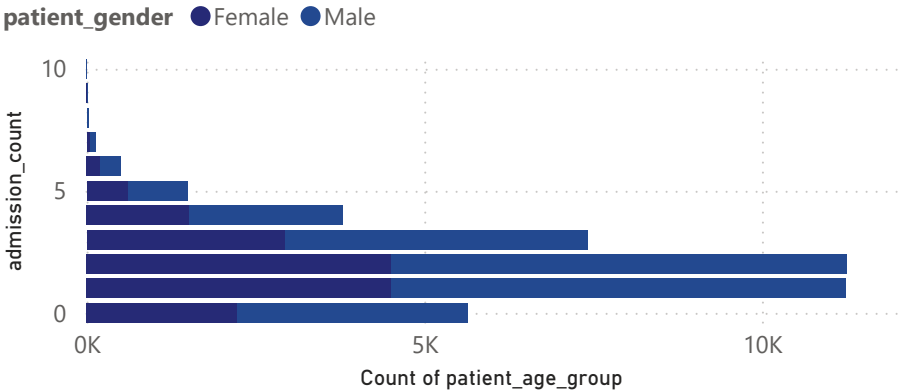
Sum of length_of_stay_avg



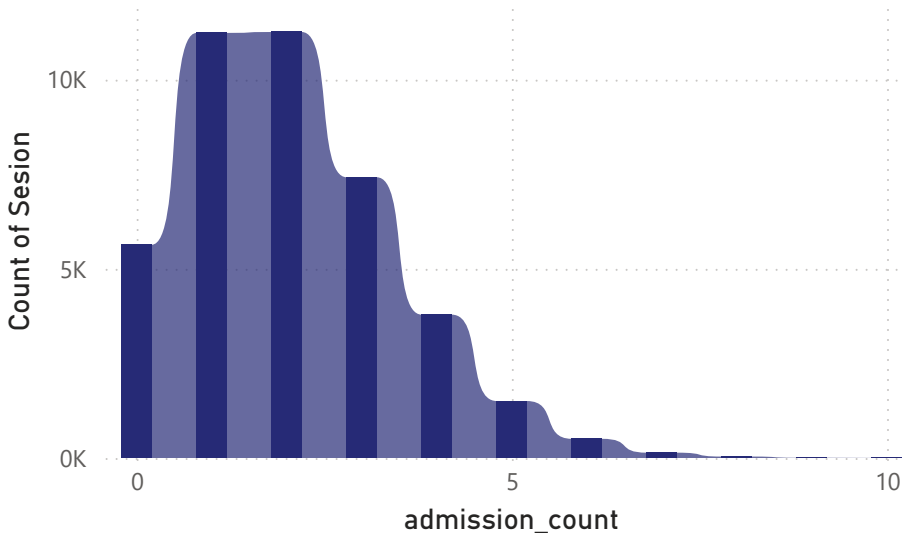
Sum of comorbid_conditions_count




Count of patient_age_group by admission_count and patient_gender




Count of Sesion by admission_count



condition_type



Sesion



Year



Weekday

