

Sales Dashboard



12.70K
Sum of Sales



944.99
Max of Profit



5.95
Sum of Discount



1
Count of Region

Year

2019

2020

2021

2022








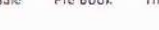



Ship Mode

First Class

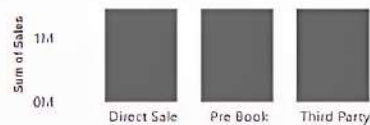
Same Day

Second
Class

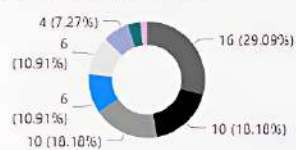
Standard
Class



Sum of Sales by Category



Count of Region by Quantity



Count of Ship Date by Quarter



Sales Dashboard

Year

2019202020212022



503.17K
Sum of Sales



8.40K
Max of Profit



562.74
Sum of Discount



1
Count of Region

Ship Made


First ClassSame DaySecond ClassStandard Class



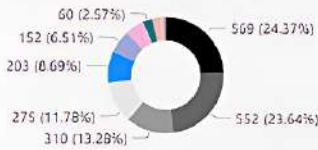
Region

CentralEastSouthWest


Sum of Sales by Category



Count of Region by Quantity



Count of Ship Date by Quarter



Sales Dashboard I



739.81K
Sum of Sales



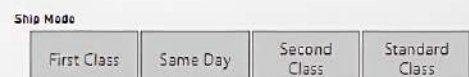
6.72K
Max of Profit




354.40
Sum of Discount



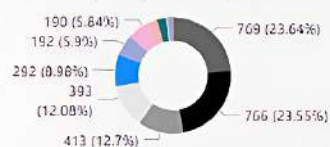
1
Count of Region



Sum of Sales by Category



Count of Region by Quantity



Count of Ship Date by Quarter



Sales Dashboard I

Year

2019

2020

2021

2022



105.19K
Sum of Sales



636.00
Max of Profit



53.25
Sum of Discount



1

Count of Region

Region

Central

East

South

West

Ship Mode

First Class

Same Day

Second Class

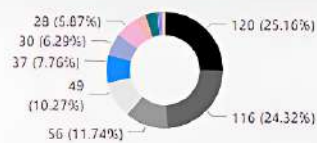
Standard Class



Sum of Sales by Category



Count of Region by Quantity



Count of Ship Date by Quarter



Sales Dashboard



191.63K
Sum of Sales



1.64K
Max of Profit



92.75
Sum of Discount



1

Count of Region


Region



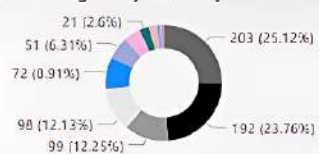
Ship Mode



Sum of Sales by Category



Count of Region by Quantity



Count of Ship Date by Quarter




Sales Dashboard |


Year

2019202020212022

>

739.81K

Sum of Sales

6.72K

Max of Profit

354.40

Sum of Discount

1

Count of Region

Region


CentralEastSouthWest

Ship Mode

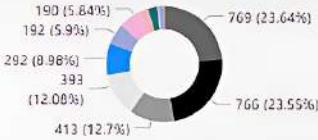
First ClassSame DaySecond ClassStandard Class



Sum of Sales by Category



Count of Region by Quantity



Count of Ship Date by Quarter



Sales Dashboard I

Year

2019	2020	2021	2022
------	------	------	------

 31.16K
Sum of Sales

 2.80K
Max of Profit

 12.60
Sum of Discount

 1
Count of Region

Region

Central	East	South	West
---------	------	-------	------

Ship Mode

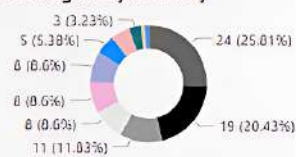
First Class	Same Day	Second Class	Standard Class
-------------	----------	--------------	----------------



Sum of Sales by Category



Count of Region by Quantity



Count of Ship Date by Quarter



Sales Dashboard



191.63K
Sum of Sales



1.64K
Max of Profit



92.75
Sum of Discount



1

Count of Region

Region

Control

East

South

West

Ship Mode

First Class


Same Day

Second Class

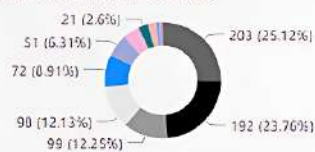
Standard Class



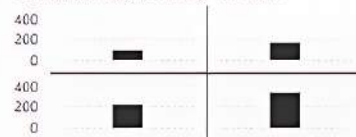
Sum of Sales by Category



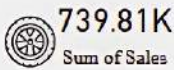
Count of Region by Quantity




Count of Ship Date by Quarter



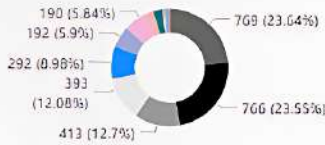
Sales Dashboard



Sum of Sales by Category



Count of Region by Quantity



Count of Ship Date by Quarter

