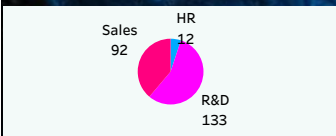


KPI

Employee Count	Attrition count	Attrition Rate	Active Employees	Avg. Age
1,470	237	16.12%	1,233	\$37

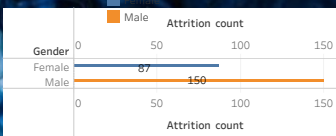
Department wise attrition



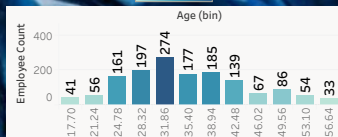
Job satisfaction rating

Job Role	2	1	3	4	Grand..
Healthc..	19	26	43	43	131
Human..	19	26	43	43	131
Laborat..	45	50	75	80	250
Manager	32	21	49	33	135
Manufa..	32	21	49	33	135
Research..	15	54	27	65	161
Sales	53	54	90	65	262
Sales M..	24	33	91	115	263
Grand T	280	289	442	459	1 470

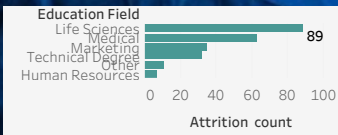
Attrition By Gender



No of employees by age



Education Field wise attrition



Attrition Rate By Gender For Different Age Group

