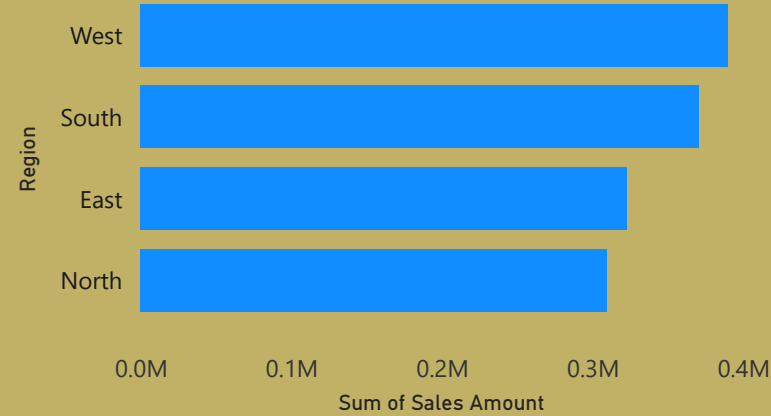


# Sales Dashboard Project

made by Nikhil Kumar

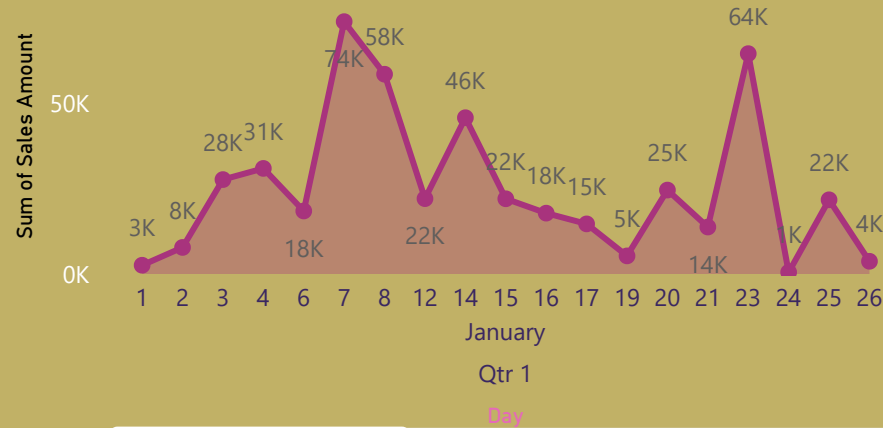
Sum of Sales Amount by Region



Region, Category 

All 

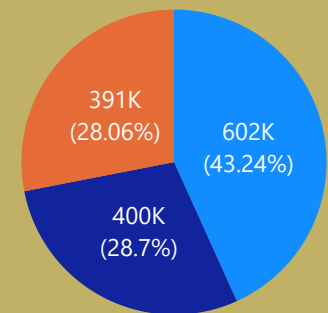
Sum of Sales Amount by Quarter, Month and Day



Sum of Total Sales by Sales vs Target KPI

139321200

Sum of Sales Amount by Category



Category  Furniture  Clothing  Electronics

**Report on**  
**‘DATA SCIENCE’**

Submitted to

Raffles University, Neemrana

In Partial Fulfillment of the requirement for the award of the degree of

**Bachelor of Computer Applications**

IN

COMPUTER SCIENCE & ENGINEERING



**SUBMITTED BY:**  
Yash Saini

**SUBMITTED TO:**  
MR. Dr. Rajendra Khatana

**RAFFLES UNIVERSITY, NEEMRANA**

**ALWAR, RAJASTHAN –301705**

