

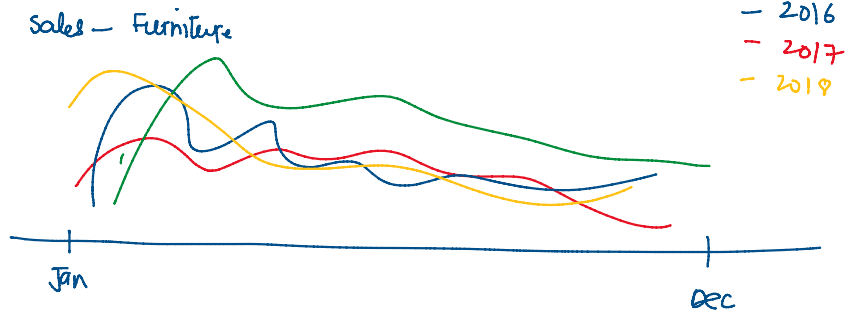
# Day#01 - Assignment

29 December 2023 16:57

Data Source: Sample Superstore.csv

## A. Line Plot Task

1. Extract OrderMonth and Order Year from the column 'Order Date'
2. Plot the line plot for each category by Sales & Profit



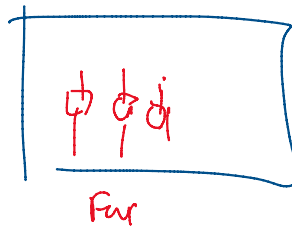
3. Plot the line plot for each category by Profit

## B. Top lines and bottom lines by (Sales & Profit):

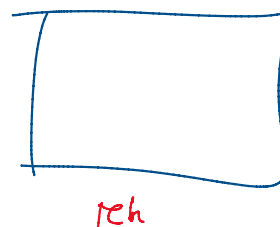
1. Overall Top products & Bottom products
2. By Category -- Subcategory - Top products & Bottom products
3. By Region - Top products & Bottom products

## C. Plot the box plot by


- a. Category
- b. Sub-Category for each category



Fur



Tech



Office