



## SALES DASHBOARD

AMAZON SALES

Sale T...

Payme...



Year

2021

2022

M...

Jan

Feb

Mar

Apr

May

Jun

TOTAL SALES

\$26,197,800



TOTAL PROFIT

-\$46,115,721

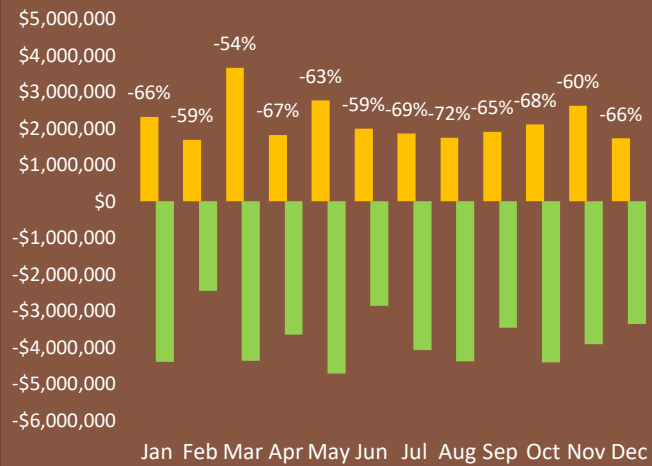


PROFIT PERCENTAGE

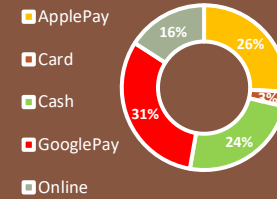
-64%



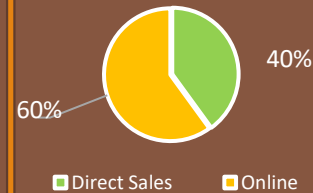
MONTHLY



PAYMENT TYPE



SALE TYPE



TOP PRODUCT

USB SMART TELEVISION

\$8,642,206



\$2,000,000.00  
\$1,500,000.00  
\$1,000,000.00  
\$500,000.00  
\$0.00

DAILY



1 2 3 4 5 6 7 8 9 10 11 12 13 14 15 16 17 18 19 20 21 22 23 24 25 26 27 28 29 30 31