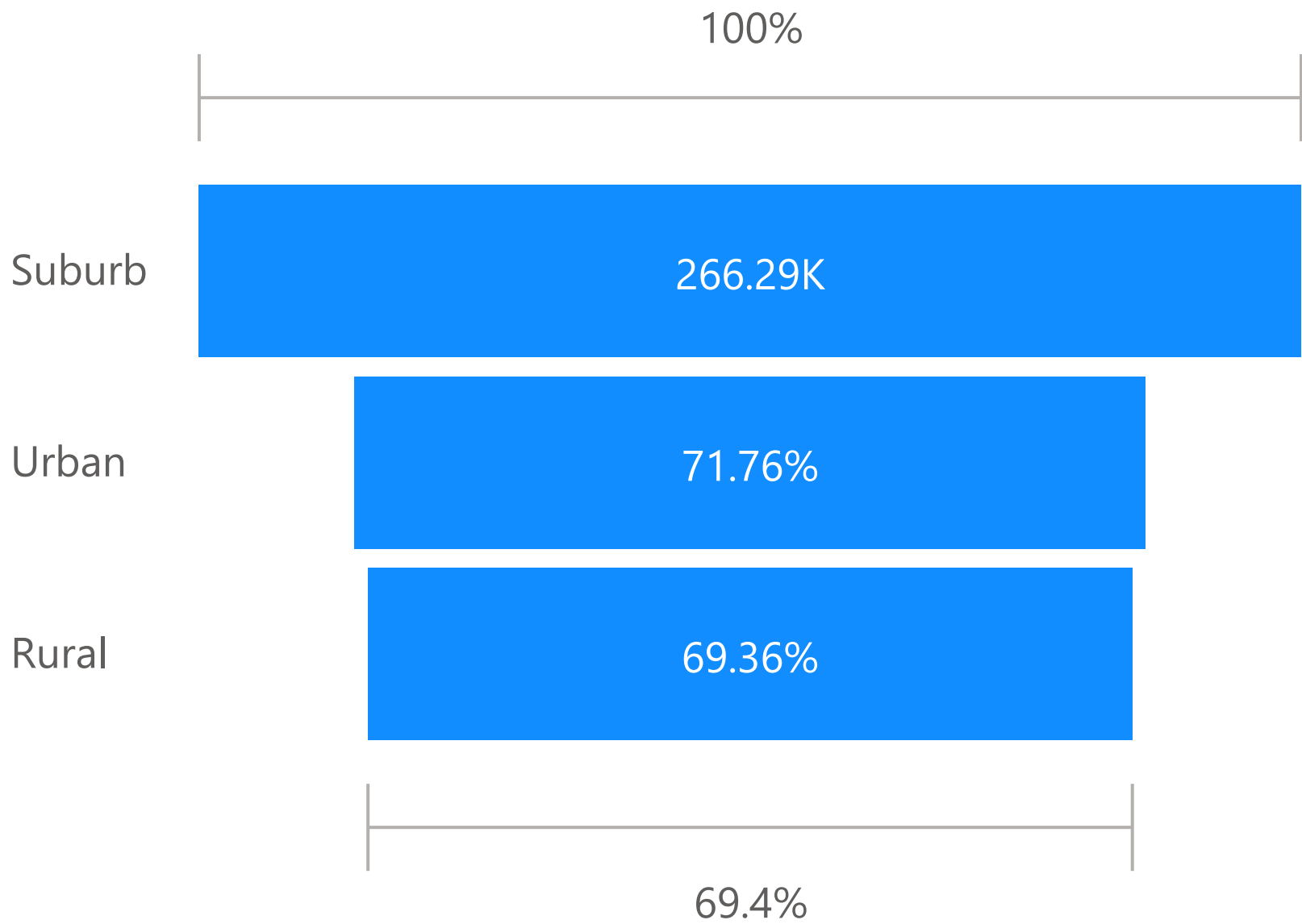


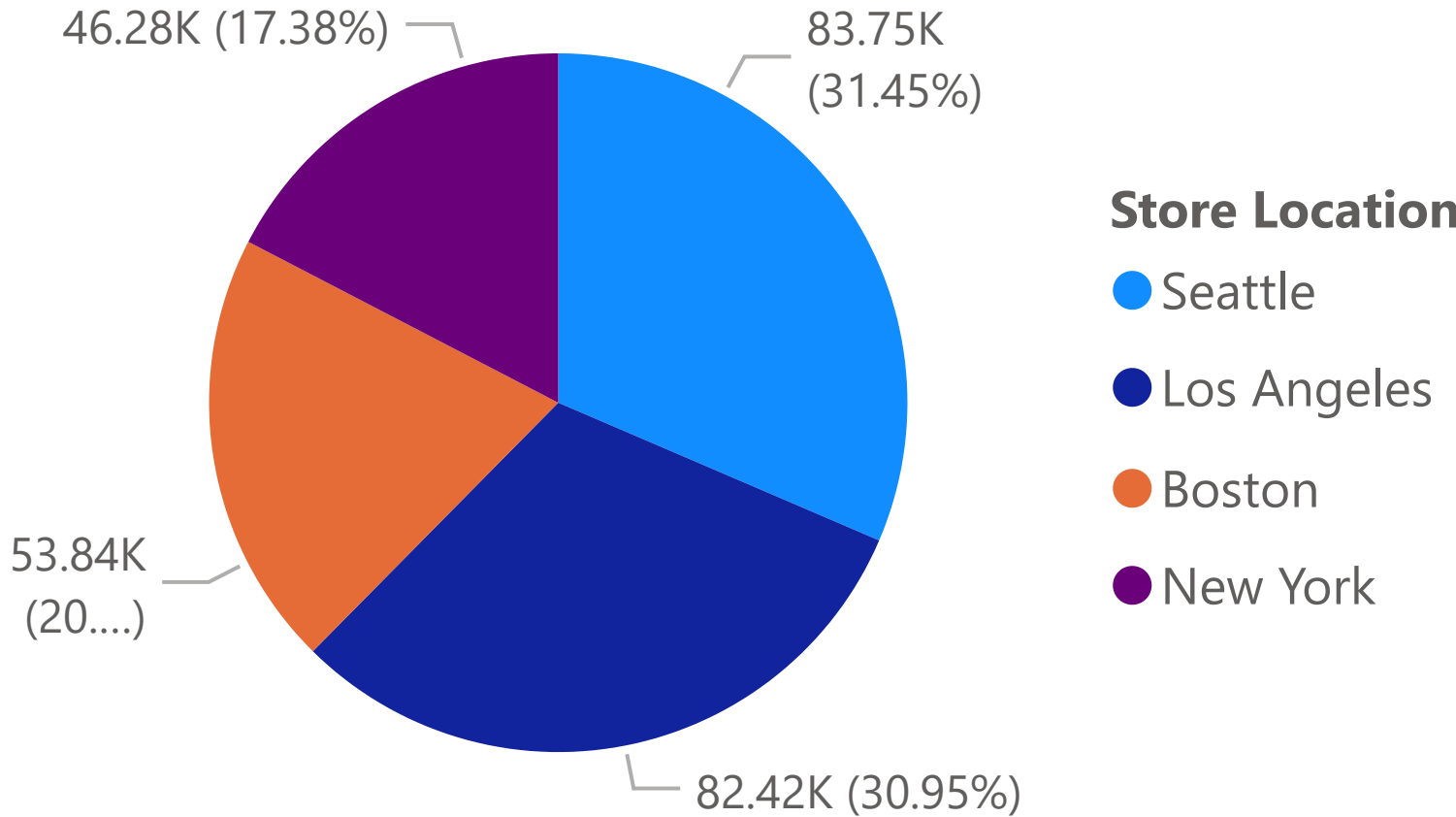
Store Location	Store Setting	Sum of Total Amount of Purchases
Boston	Rural	42,016.81
Boston	Suburb	53,835.98
Boston	Urban	50,595.51
Los Angeles	Rural	30,009.48
Los Angeles	Suburb	82,419.92
Los Angeles	Urban	54,964.79
New York	Rural	69,444.55
New York	Suburb	46,284.58
New York	Urban	51,948.32
Seattle	Rural	43,228.34
Seattle	Suburb	83,749.20
Seattle	Urban	33,586.53
Total		642,084.01

Sum of Total Amount of Purchases by Store Setting



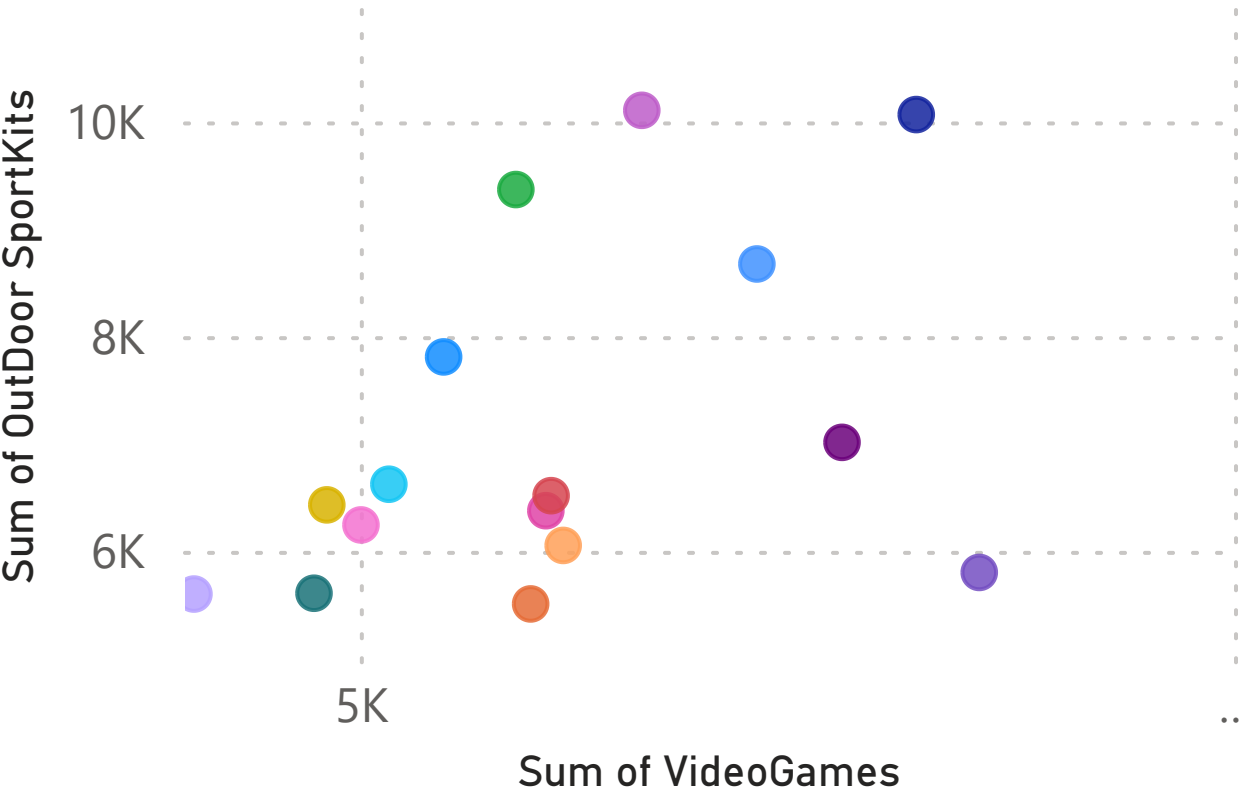
Store Setting	Rural	Sum of Total Amount of Purchases	Sum of OutDoc
Age			
7		12,473.10	
8		9,103.71	
9		11,777.35	
10		8,133.20	
11		17,702.28	
12		9,819.78	
13		12,494.63	
14		15,144.33	
15		12,487.34	
16		15,818.39	
17		2,485.63	
18		13,350.96	
Total		184,699.18	

Sum of Total Amount of Purchases by Store Location and Store Setting



Sum of VideoGames and Sum of OutDoor SportKits by Age

Age 7 8 9 10 11 12 13 14 15 ▶



ALL ROWS
16

FILTERED
0

SELECTED
0

CHART

Grid

Scatter

Density

Column

Bar

Treemap

Strips

Stacks

COLUMN MAPPING

Y Axis

Age

< 9.14

9.14 – 11.3

11.3 – 13.4

13.4 – 15.6

15.6 – 17.7

17.7 – 19.9

≥ 19.9