

1. The first part of the report is a description of the project and its objectives. This section is followed by a discussion of the methods used in the study. The results of the study are then presented in the next section, followed by a conclusion and a list of references.

2. The second part of the report is a description of the project and its objectives. This section is followed by a discussion of the methods used in the study. The results of the study are then presented in the next section, followed by a conclusion and a list of references.


3. The third part of the report is a description of the project and its objectives. This section is followed by a discussion of the methods used in the study. The results of the study are then presented in the next section, followed by a conclusion and a list of references.



H S


1. Objects

- a. Trees and vines
- b. Different types and shapes



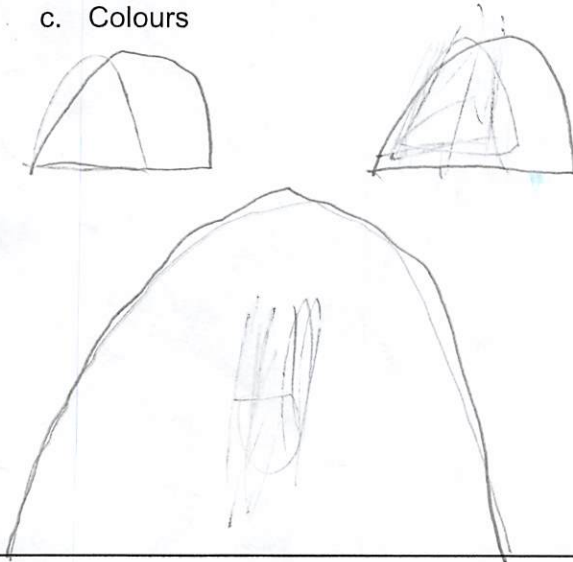
2. Characters

- a. girl/boy
- b. Facial features (eyes, hair, nose)
- c. Clothes (outfit/costume)




3. Background


- a. Jungles, mountains, space, oceans
- b. Objects within them
- c. Colours



4. Logo Image

- a. Shape
- b. colour











It is

in

