

Version guitare

Chansonnier pour le camp

Barasingha

2020

Barassolutions

1 Bibliothèque d'accords

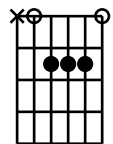
INSERER TEXTE D'INTRO (MAX UNE PAGE AVANT ACCORDS)

Notations Dans tout ce chansonnier, les notes suivent la dénomination anglaise; ci-dessous une liste des équivalents français.

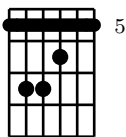
Do	Ré	Mi	Fa	Sol	La	Si
C	D	E	F	G	A	B

Note Pour tous les accords ci-dessous, la guitare est accordée de manière standard (EADGBE). Pour certains accords, une alternative est proposée et indiquée par **(alt)**.

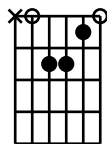
1.1 Accords de A (La)



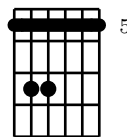
A



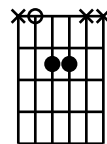
A(alt)



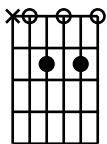
Am



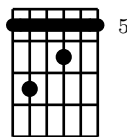
Am(alt)



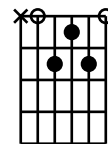
A⁵



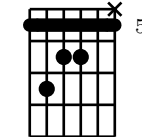
A⁷



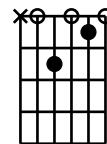
A⁷(alt)



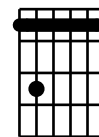
Amaj⁷



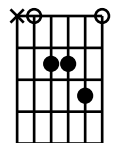
Amaj⁷(alt)



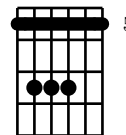
Am⁷



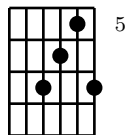
Am⁷(alt)



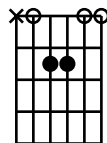
Asus⁴



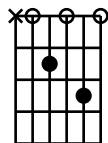
Asus⁴(alt)



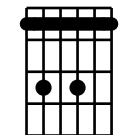
Aadd⁹



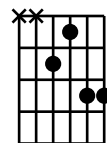
Asus²



A⁷sus⁴



A⁷sus⁴(alt)

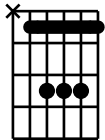


A⁷#⁹

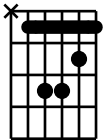


A⁹

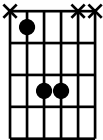
1.2 Accords de B (Si)



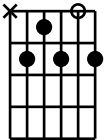
B



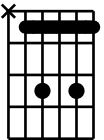
Bm



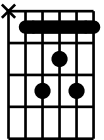
B⁵



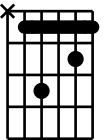
B⁷



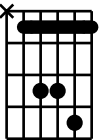
B⁷(alt)



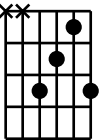
Bmaj⁷



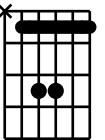
Bm⁷



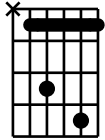
Bsus⁴



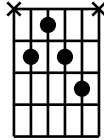
Badd⁹



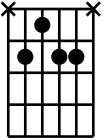
Bsus²



B⁷sus⁴

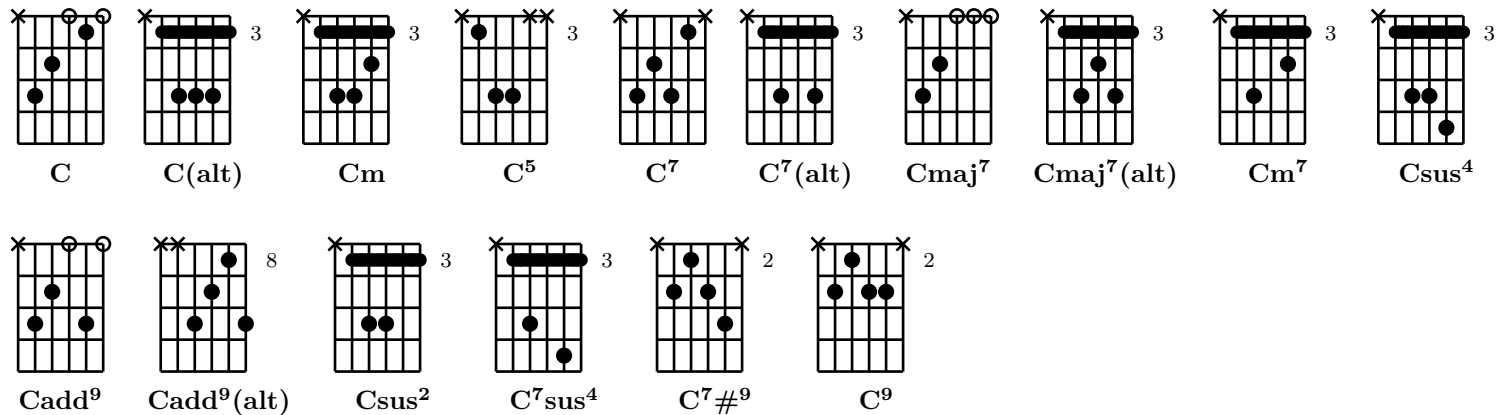


B⁷#⁹



B⁹

1.3 Accords de C (Do)



1.4 Accords de D (Ré)

Diagram 1: D (Notes: D2, F#2, A2, D3, F#3, A3)

Diagram 2: D(alt) (Notes: D2, F#2, A2, D3, F#3, A3, with bends on D2, F#2, and A2)

Diagram 3: Dm (Notes: D2, F2, A2, D3, F3, A3)

Diagram 4: Dm(alt) (Notes: D2, F2, A2, D3, F3, A3, with bends on D2, F2, and A2)

Diagram 5: D⁵ (Notes: D2, F#2, A2, D3, F#3, A3, with bends on D2, F#2, and A2)

Diagram 6: D⁷ (Notes: D2, F#2, A2, D3, F#3, A3, with bends on D2, F#2, and A2)

Diagram 7: D⁷(alt) (Notes: D2, F#2, A2, D3, F#3, A3, with bends on D2, F#2, and A2)

Diagram 8: Dmaj⁷ (Notes: D2, F#2, A2, D3, F#3, A3, with bends on D2, F#2, and A2)

Diagram 9: Dmaj⁷(alt) (Notes: D2, F#2, A2, D3, F#3, A3, with bends on D2, F#2, and A2)

Diagram 10: Dm⁷ (Notes: D2, F2, A2, D3, F3, A3, with bends on D2, F2, and A2)

Diagram 11: Dm⁷(alt) (Notes: D2, F2, A2, D3, F3, A3, with bends on D2, F2, and A2)

Diagram 12: Dsus⁴ (Notes: D2, F#2, A2, D3, F#3, A3, with bends on D2, F#2, and A2)

Diagram 13: Dsus⁴(alt) (Notes: D2, F#2, A2, D3, F#3, A3, with bends on D2, F#2, and A2)

Diagram 14: Dadd⁹ (Notes: D2, F#2, A2, D3, F#3, A3, with bends on D2, F#2, and A2)

Diagram 15: Dsus² (Notes: D2, F#2, A2, D3, F#3, A3, with bends on D2, F#2, and A2)

Diagram 16: Dsus²(alt) (Notes: D2, F#2, A2, D3, F#3, A3, with bends on D2, F#2, and A2)

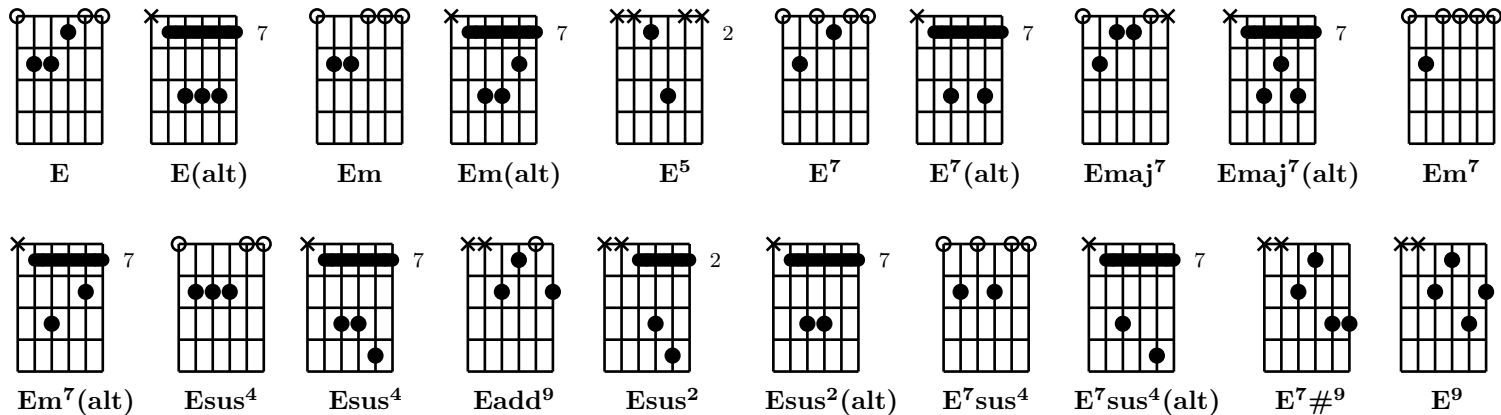
Diagram 17: D⁷sus⁴ (Notes: D2, F#2, A2, D3, F#3, A3, with bends on D2, F#2, and A2)

Diagram 18: D⁷sus⁴(alt) (Notes: D2, F#2, A2, D3, F#3, A3, with bends on D2, F#2, and A2)

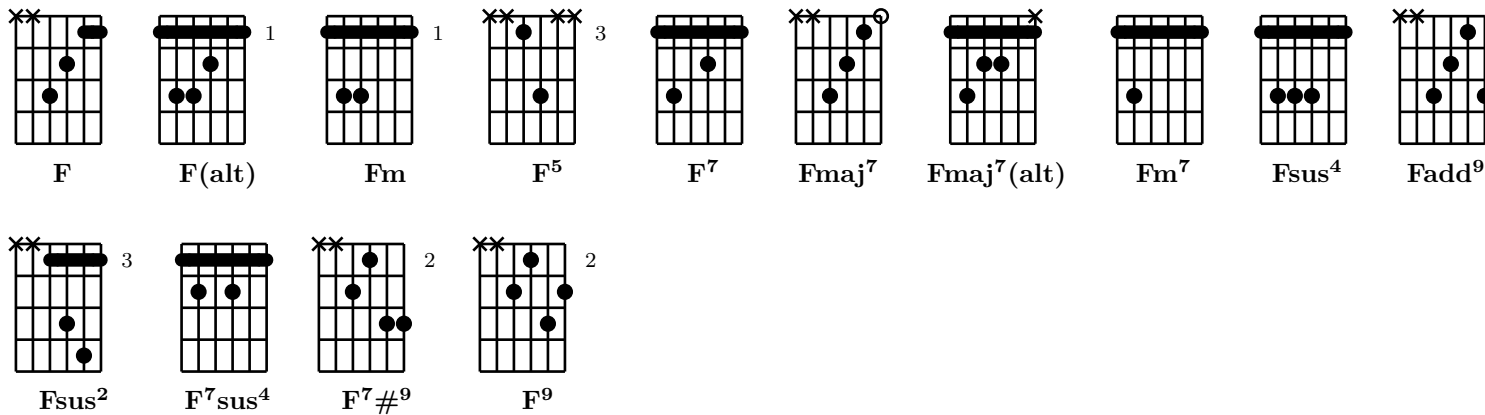
Diagram 19: D⁷#⁹ (Notes: D2, F#2, A2, D3, F#3, A3, with bends on D2, F#2, and A2)

Diagram 20: D⁹ (Notes: D2, F#2, A2, D3, F#3, A3, with bends on D2, F#2, and A2)

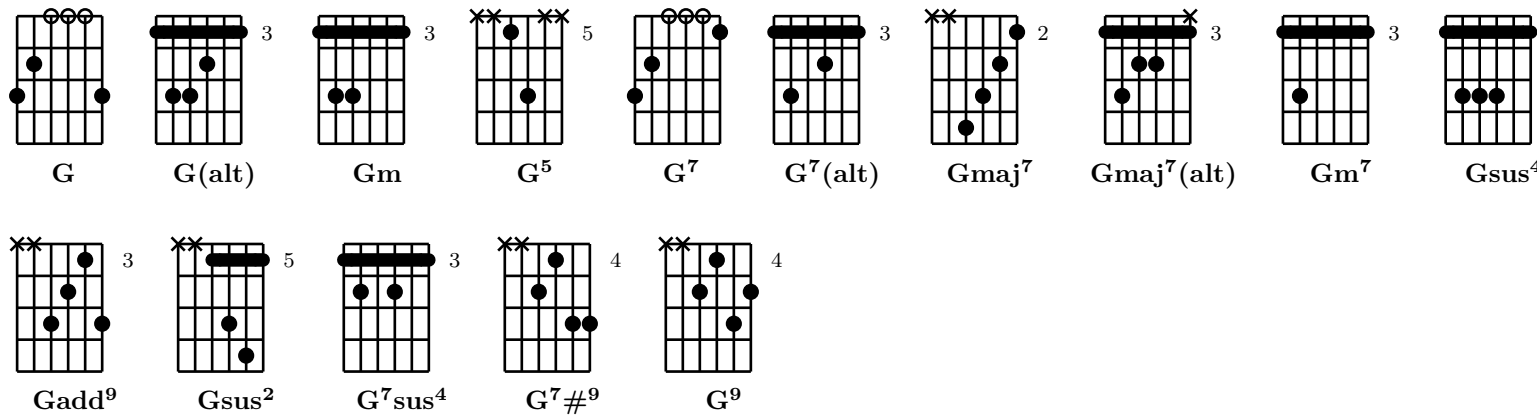
1.5 Accords de E (Mi)



1.6 Accords de F (Fa)



1.7 Accords de G (Sol)



2 Musique

1

Intro: *C Cmaj7 F* (×2)

1. *C Cmaj7 F*
Imagine there's no heaven
C Cmaj7 F
It's easy if you try
C Cmaj7 F
No hell below us
C Cmaj7 F
Above us only sky
2. *F Am/E Dm7 F/C*
Imagine all the people
G C/G G7
Living for to - day a-hah
3. *C Cmaj7 F*
Imagine there's no countries
C Cmaj7 F
It isn't hard to do
C Cmaj7 F
Nothing to kill or die for
C Cmaj7 F
And no religion too

Imagine

John Lennon

4. *F Am/E Dm7 F/C*
Imagine all the people
G C/G G7
Living life in peace - you-hou-ou-ou
-
- F G C Cmaj7 E E7*
You may say I'm a dreamer
F G C Cmaj7 E E7
But I'm not the only one
F G C Cmaj7 E E7
I hope some day you'll join us
F G C
And the world will be as one
 5. *C Cmaj7 F*
Imagine no pos - sessions
C Cmaj7 F
I wonder if you can
C Cmaj7 F
No need for greed or hunger
C Cmaj7 F
A brotherhood of man

6. *F* *Am/E* *Dm7* *F/C*
 Imagine all the people
G *C/G* *G7*
 Sharing all the world - you-hou-ou-ou

F *G* *C* *Cmaj7* *E* *E7*
 You may say I'm a dreamer
F *G* *C* *Cmaj7* *E* *E7*
 But I'm not the only one
F *G* *C* *Cmaj7* *E* *E7*
 I hope some day you'll join us
F *G* *C*
 And the world will be as one

2

1. *Em* *D*
 C'est un fameux trois-mâts fin comme un oiseau
Em *D*
 Hissez haut! Santiano!
Am *D* *Bm*
 Dix huit noeuds quatre cent tonneaux
Em *Bm* *Em*
 Je suis fier d'y être matelot

Em *D*
 Tiens bon la vague et tiens bon le vent
Em *D*
 Hissez haut! Santiano!
Am *D* *Bm*
 Si Dieu veut, toujours droit devant
Em *Bm* *Em*
 (Nous irons jusqu'à San Francisco)

2. *Em* *D*
 Je pars pour de longs mois en laissant Margot
Em *D*
 Hissez haut, Santiano
Am *D* *Bm*
 D'y penser j'avais le coeur gros
Em *Bm* *Em*
 En doublant les feux de Saint-Malo

Santiano

Hugues Aufray

3. *Em* *D*
 On prétend que là-bas l'argent coule à flots
Em *D*
 Hissez haut Santiano
Am *D* *Bm*
 On trouve l'or au fond des ruisseaux
Em *Bm* *Em*
 J'en ramènerai plusieurs lingots

4. *Em* *D*
 Un jour je reviendrai chargé de cadeaux
Em *D*
 Hissez haut Santiano
Am *D* *Bm*
 Au pays j'irai voir Margot
Em *Bm* *Em*
 A son doigt je passerai l'anneau

Outro : *Em D Em D Am D Bm Em Bm Em*

(répéter en diminuant)

Can't Help Falling in Love

Elvis Presley

Capo II

Vous pouvez jouer ce morceau en arpège pour coller au piano original (6 notes par accord)

Intro: C G Am C G (quid du G??)

1. *C Em Am*
Wise men say, "Only fools rush in"

But I can't help falling in love with you

Shall I stay, would it be a sin?

If I can't help falling in love with you

Like the river flows

Shortly to the sea (surely ?)

Darling, so we go (so it goes ?)

Some things were meant to be (are meant ?)

2. Take my hand, take my whole life too

'Cause I can't help falling in love with you

3. Take my hand, take my whole life too

'Cause I can't help falling in love with you

'Cause I can't help falling in love with you

But I can't help falling in love with you

3 Index des chants anglais

[Index not yet generated.]