




Image	Part #	V6.5ST18DLED22
	Part # Description (Label Title)	Vintage 6.5W DIM LED ST18 2200K
	On display (Y/N)	Y
	Wattage	6.5W
	Replaces/Equiv.	60W INC.
	Lumens delivered	650
	CCT	2200K
	CRI	≥80
	Beam Angle	OMNI
	Size	
	Color	SUPER WARM 2200K
	Dimming Features	DIMMABLE
	T24	n/a
	DLC/Energy */LDL (Estimated Date/Y/N)	n/a
	IP Rating	n/a
	Material	Glass w/coating
	Other Special Features and Benefits	
	Note on Stock Date/Availability	July/Aug

Image	Part #	V6.5G30DLED22
	Part # Description (Label Title)	Vintage 6.5W DIM LED G30 2200K
	On display (Y/N)	Y
	Wattage	6.5W
	Replaces/Equiv.	60W INC.
	Lumens delivered	650
	CCT	2200K
	CRI	≥80
	Beam Angle	OMNI
	Size	
	Color	SUPER WARM 2200K
	Dimming Features	DIMMABLE
	T24	n/a
	DLC/Energy */LDL (Estimated Date/Y/N)	n/a
	IP Rating	n/a
	Material	Glass w/coating
	Other Special Features and Benefits	
	Note on Stock Date/Availability	July/Aug

Image	Part #	V4.5T14DLED22
	Part # Description (Label Title)	Vintage 4.5W DIM LED T14 2200K
	On display (Y/N)	Y
	Wattage	4.5W
	Replaces/Equiv.	40W INC.
	Lumens delivered	450
	CCT	2200K
	CRI	≥80
	Beam Angle	OMNI
	Size	
	Color	SUPER WARM 2200K
	Dimming Features	DIMMABLE
	T24	n/a
	DLC/Energy */LDL (Estimated Date/Y/N)	n/a
	IP Rating	n/a
	Material	Glass w/coating
	Other Special Features and Benefits	
	Note on Stock Date/Availability	July/Aug


Image	Part #	V2.5B11DLED22E
	Part # Description (Label Title)	Vintage 2.5W DIM LED B11 2200K
	On display (Y/N)	Y
	Wattage	2.5W
	Replaces/Equiv.	25W INC
	Lumens delivered	250
	CCT	2200K
	CRI	≥80
	Beam Angle	OMNI
	Size	
	Color	SUPER WARM 2200K
	Dimming Features	DIMMABLE
	T24	n/a
	DLC/Energy */LDL (Estimated Date/Y/N)	n/a
	IP Rating	n/a
	Material	Glass w/coating
	Other Special Features and Benefits	
	Note on Stock Date/Availability	July/Aug





Image	Part #	V4.5A19DLED22
	Part # Description (Label Title)	Vintage 4.5W DIM LED A19 2200K
	On display (Y/N)	Y
	Wattage	4.5W
	Replaces/Equiv.	40W INC
	Lumens delivered	450
	CCT	2200K
	CRI	≥80
	Beam Angle	OMNI
	Size	
	Color	SUPER WARM 2200K
	Dimming Features	DIMMABLE
	T24	n/a
	DLC/Energy */LDL (Estimated Date/Y/N)	n/a
	IP Rating	n/a
	Material	Glass w/coating
	Other Special Features and Benefits	
	Note on Stock Date/Availability	July/Aug

Image	Part #	SB6.5A19DLED27
	Part # Description (Label Title)	Silver Bowl 6.5W A19 DIM LED 2700K
	On display (Y/N)	Y
	Wattage	6.5W
	Replaces/Equiv.	60W INC.
	Lumens delivered	750
	CCT	2700K
	CRI	≥80
	Beam Angle	OMNI
	Size	
	Color	2700K
	Dimming Features	DIMMABLE
	T24	n/a
	DLC/Energy */LDL (Estimated Date/Y/N)	n/a
	IP Rating	n/a
	Material	Glass w/coating
	Other Special Features and Benefits	
	Note on Stock Date/Availability	July/Aug