

Ultimate WhatsApp Spam

Disclaimer

I made it just for fun and as a bit of challenge to myself. I am not responsible what the user does with it. Use it on your own risk. My suggestion is DO NOT test it randomly. You wanna have fun with it? have fun with those people who are ok and allow you to do that. Even though I would like it functional that people can use it whenever they want. However, updates are needed when WhatsApp updates. I do not promise any support or maintenance as I have many other things to take care of.

Overview

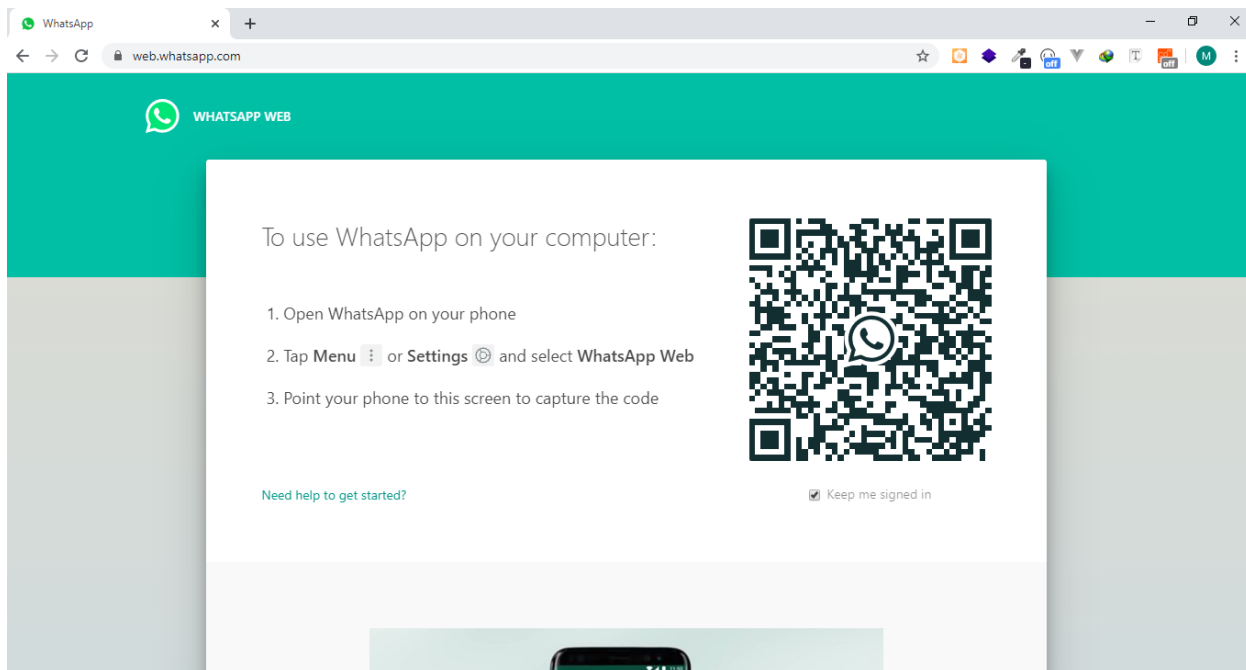
First, let's make it clear that it only works on Whatsapp Web. Open the whatsapp web, Access the developer tools on your browser. You have to paste the code in Console in and press "Enter". This will create a form on your Whatsapp, Use that form to send the message.

Features

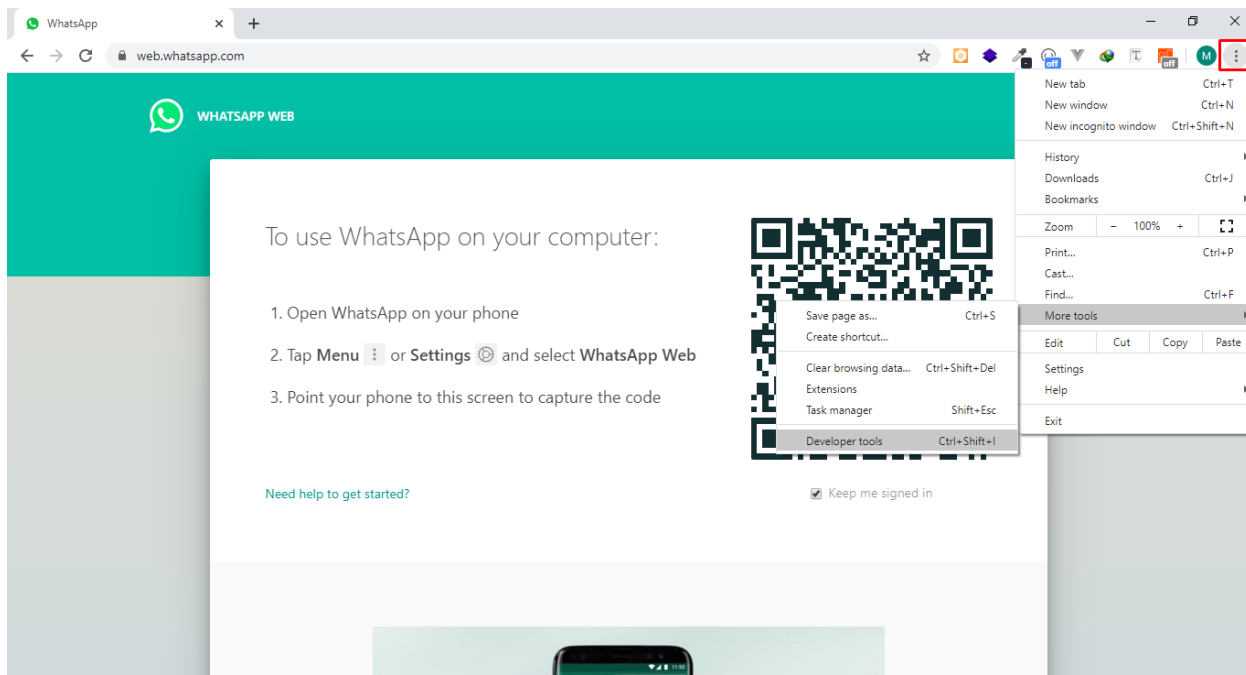
- Send Multiple messages with ease
- Mention People
- Mention People even Privately

Run the Script

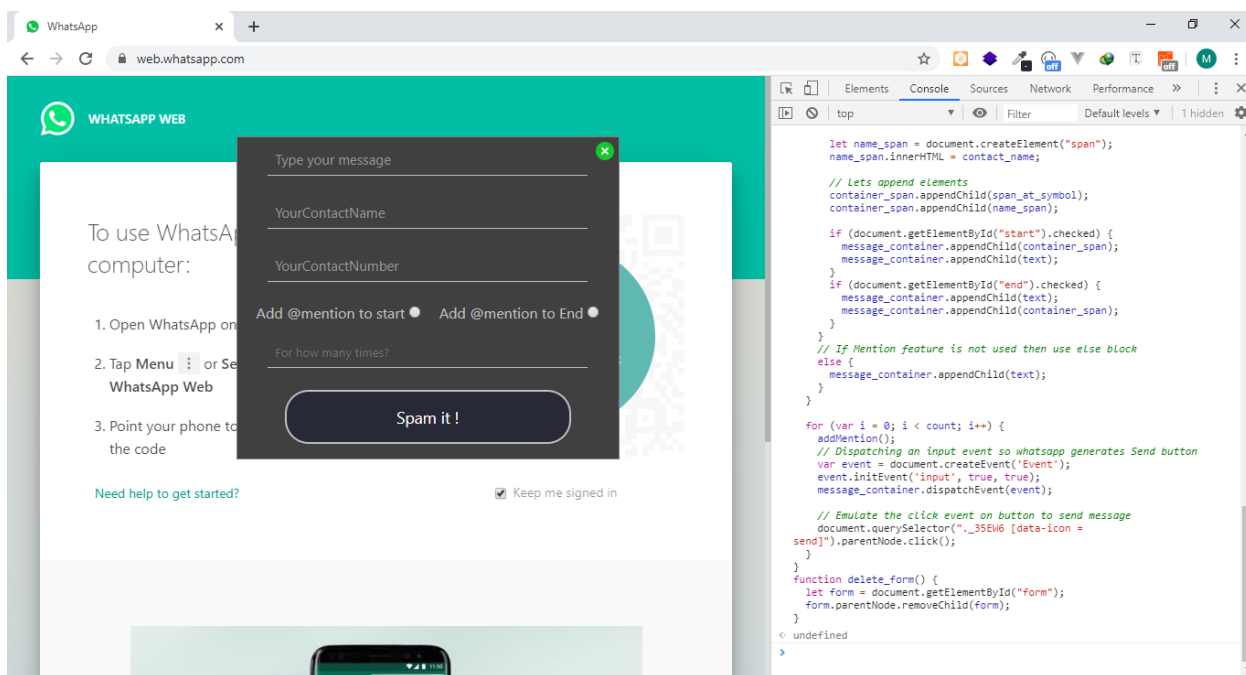
Open [Whatsapp Web](https://web.whatsapp.com).



Open Developer tools. You can press **Ctrl+Shift+I** on Google Chrome to Open Developer tools.



Open the Console in Developer Tools. Paste the Code in Console and You will see a form appearing as in below ScreenShot.



How to Fill Form

1. In first field **Type Your message** , Type whatever you want to send. If you want to send **Hi** then just type that.

Example: Hi

2. In second field **"YourContactName"** is Optional. If you want to Mention someone, fill this field with the name of the contact. If you provide wrong name, WhatsApp will automatically correct it based on the value of 3rd Input/Form field.

Example: John Doe

3. In third field **"YourContactNumber"** is Optional. If you want to Mention someone, fill this field with the Phone Number of the contact. Please Use the following Format.
CountryCode+RestOfPhoneNumber.

Example for India: 91XXXXXXXXXX

Please Do not add + before Country code.

Make Sure that there are no spaces in Phone Number if You are Copy Pasting it.

4. Fourth Radio Button/Rounded Button is also Optional. Use it if You are Mentioning Someone. **"Add @mention to start"** will mention the Person at the start of message.

Example: @John Doe Hi

5. Fifth Radio Button/Rounded Button is also Optional. Use it if You are Mentioning Someone. **"Add @mention to end"** will mention the Person at the end of message.

Example: Hi @John Doe

6. Sixth Field **"For how many times"** requires a positive number. This will send the message for as many times as the value of this field.

Example: 50

This will send your message for 50 times.

Close the Form

If you are done OR You don't want to see the form for a while, Click on the green background **X** button to close the form.

Changelog		
Release Date	Version	Changelog
April 25, 2020	v 1.0.0	Simple Spam script. Edit the code to send your text message for as many times as you want.

April 30, 2020	v 2.0.0	Added the ability to mention someone in v1.0 Script Code
May 01, 2020	v 3.0.0	Added a nice form so you don't have to edit the code. Just paste the code in Console, Fill out form and hit "Spam it !" to Spam. Optimized the Script, You can send a higher number of messages with minimal freeze time of Browser.
May 02, 2020	v 3.0.1	Updated Style of Form. Made it Silver and Beautiful
May 09, 2020	v 3.0.2	Added a Delete Button to Form. You no longer have to refresh the page to get rid of form. Updated some Styles.
May 12, 2020	v 3.1.0	Added the ability to mention Users of any Country.
June 10, 2020	v 4.0.0	Added Sticker Spam. Optimizations and Refactoring. Minimized the Code.
March 07, 2022	V 5.0.0	Refactored entire Codebase to make it easier to maintain and enhance. Sticker Spam ability removed since it was not working properly. It is planned for future.

Known Issues

--	--

