

Trading Plus Application Quick User Guide

This awesome application was made to help you to take the good decision for your trading operations

- Installation guide
- Settings
- Process
- Licence

**By using this software you accept the terms of the contract binding with the developer's application. For more information please refer to the license section*

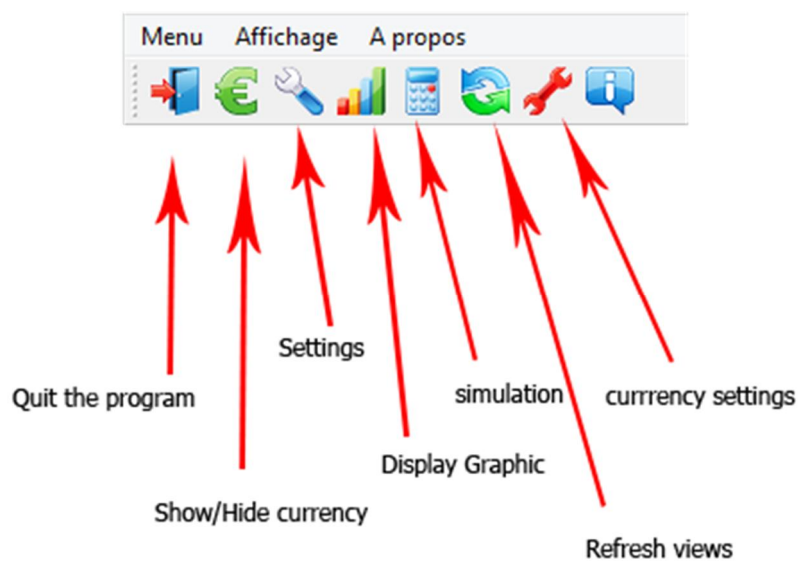
1. INSTALLATION

You do not have to install anything.

This software is just an executable file that you can launch by double clicking on it.

SETTINGS

You can change parameters you want like the pairs id of wich couple of currencies you want to backup or display.



Currency Settings

In this dialog box you can check the currencies couple you want to backup in your database. You can also change the database name and its location.

The 'Options' dialog box contains the following elements:

- Nom de la base de données :** A text input field.
- Chemin :** A text input field.
- Currency Pairs List:**
 - ☒ EUR/USD
 - ☒ EUR/CHF
 - ☐ EUR/GBP
 - ☐ EUR/JPY
 - ☐ USD/CAD
 - ☐ USD/CHF
 - ☐ GBP/USD
 - ☐ USD/JPY
 - ☐ AUD/USD
 - ☐ AUD/JPY
 - ☐ NZD/USD
 - ☐ GBP/JPY
- Buttons:** 'OK' and 'Cancel' at the bottom right.

Annotations with red arrows:

- An arrow points to the 'Nom de la base de données' field with the text: "If you want change the database name or location, it's here".
- An arrow points to the 'EUR/USD' checkbox with the text: "Check those you want to display and backup".

MAINPAGE DISPLAY

On the main page of the application, you can choose what currency pairs you want to display. If you want to sort them by date, you must check the checkbox called "Date Option" and then Choose the start and the end date you need.

The main page displays a table of currency transactions and a sidebar for filtering.

	Nom	Achat	Vente	Var%	Heure	Date
1	EUR/USD	1,0743	1,0745	-0.33%	10:54:18	09.04.2015
2	EUR/USD	1,0741	1,0743			9.04.2015
3	EUR/USD	1,074	1,0742			9.04.2015
4	EUR/USD	1,074	1,0742	-0.36%	10:53:15	09.04.2015
5	EUR/USD	1,078	1,0781	+0.00		
6	EUR/USD	1,078	1,0781	+0.00		
7	EUR/USD	1,078	1,0782	+0.01		
8	EUR/USD	1,078	1,0782	+0.01	9:00:48	09.04.2015





Annotations with red arrows:

- An arrow points to the 'EUR/USD' dropdown in the sidebar with the text: "Choose the currency you wanted to display".
- An arrow points to the 'Début' and 'Fin' date pickers in the sidebar with the text: "Choose the start and end date to filter by date".

Other sidebar elements:

- ☐ Option date
- Début: 01/01/2000
- Fin: 01/01/2000
- Validator button

PROCESS

- First launch the application by a double click on the Projet3_TRADING.exe file.
- The last settings are automaticly loaded form the ini file.
- Click on the currency setting button  to change the currency pairs you wanted to save.
- Select the currency you wanted to display select it in the drop down list.
- Click on the Graphic button  to display a graphic of the current currency.
- Click the simulation button  to make a simulation of custom transactions.
- When you finish just click on the close button 

LICENCE

This software is under the GNU General Public License

Permission is granted to whoever possesses a copy to run , copy, modify , distribute modified versions of the software.

"Distribute" software includes selling copies of it .

The software license , and the names of the authors , can not be modified or deleted.

If you distribute copies, you must redistribute the source code with the software , or commit to provide this code to whoever asks you.

Any project that would include an item under the GNU GPL license may be distributed under the GNU GPL THAT .