



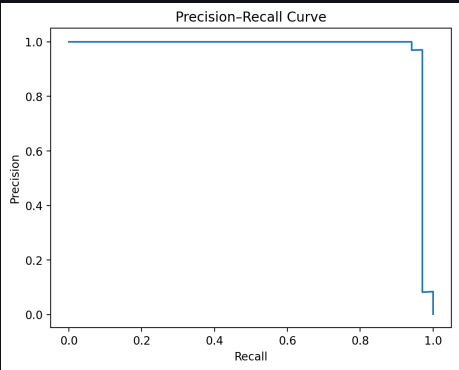
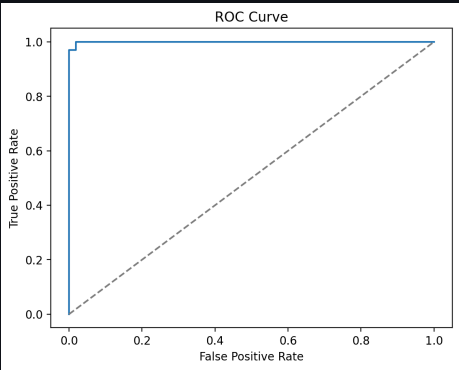
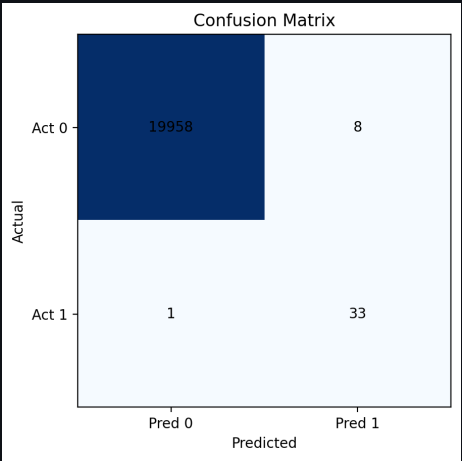
Fraud Risk Monitoring Dashboard

AUC	Fraud Rate (sample)	Sample Size	Model
0.9751	0.170%	20,000	Uploaded

☒ Use cost-optimal threshold (0.0145)

Precision	Recall	F1	Cost
0.805	0.971	0.880	224

Confusion Matrix & Curves



Simulate Alerts

Number of events to simulate

1000

- +

metrics.json
221.0B

xgb_pipeline.joblib (optional)

Drag and drop file here
Limit 200MB per file • JOBLIB

Browse files

xgb_pipeline.joblib
0.9MB

transactions_sample.csv (optional)

Drag and drop file here
Limit 200MB per file • CSV

Browse files

transactions_sample.csv
9.9MB

Or upload raw dataset (zip)

creditcard.csv.zip (optional)

Drag and drop file here
Limit 200MB per file • ZIP

Browse files

Run Simulation

Processed: 1,000 | Alerts: 3 | Missed frauds: 0

	amount	V1	V2	V3	V4	V5	V6	score	alert	is_fraud
10,650	6	-0.6152	1.9591	-1.8125	0.7532	0.7107	-1.0077	0	0	0
2,041	0.12	1.991	-0.4047	-0.5696	0.1516	-0.2995	0.1796	0	0	0
8,668	1.98	2.1247	-0.1156	-1.552	0.1324	0.4386	-0.3759	0	0	0
1,114	400	0.3841	-1.3864	0.6596	1.5361	-1.2349	0.3584	0	0	0
13,902	9.54	-0.1611	0.751	1.9625	0.7355	0.19	-0.4232	0	0	0
11,963	17.95	-0.8608	-0.8417	-0.2832	-2.5526	0.1921	-1.2986	0	0	0
11,072	87	0.9226	-0.7582	1.0362	0.2663	-0.8745	0.9273	0	0	0
3,002	9.03	-0.8998	1.2972	1.454	-0.1797	-0.1115	-0.9107	0	0	0
19,771	99.99	-0.3984	0.6367	-2.0809	-1.4223	2.4742	3.3829	0	0	0
8,115	423.33	0.394	-1.4691	0.4509	0.7188	-1.2412	-0.0269	0	0	0

Showing first 20 events; columns truncated for brevity.

Tip: Upload your trained artifacts to see your real model’s KPIs. If none are provided, the app can train a quick baseline from the Kaggle ZIP.