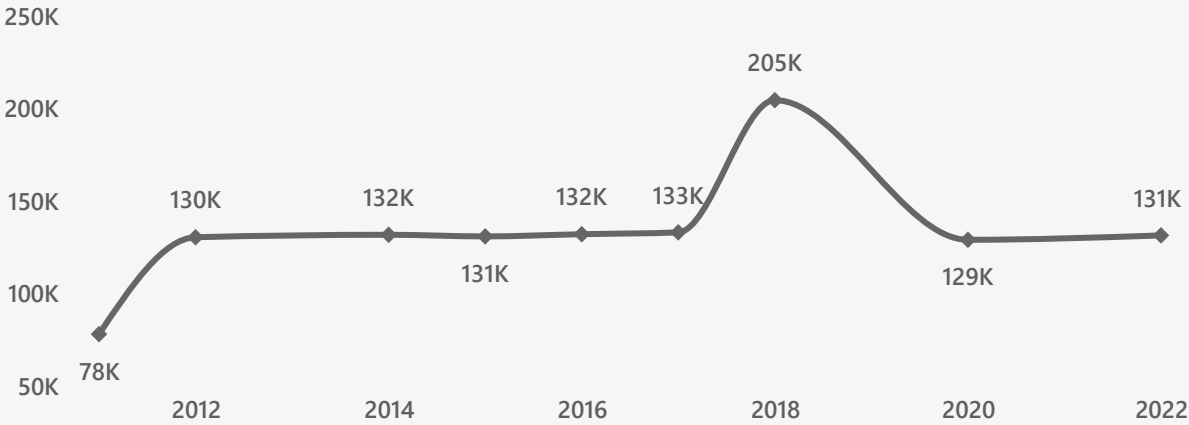
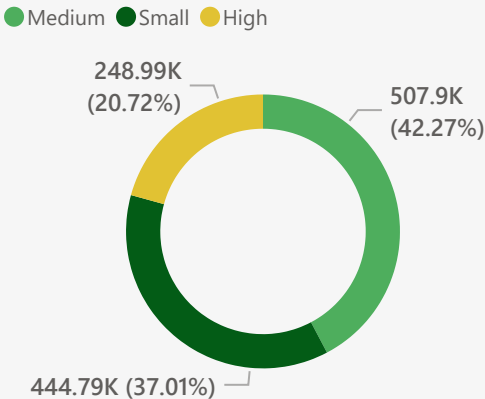


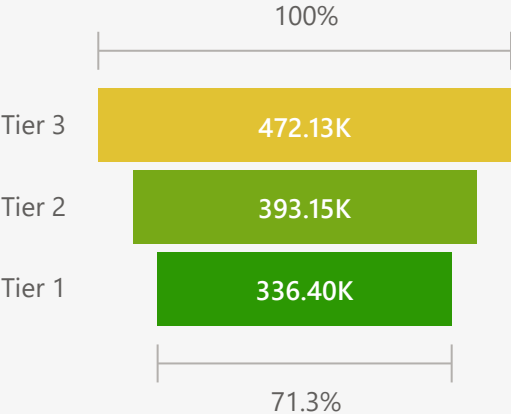
OUTLET ESTABLISHMENT



OUTLET SIZE



OUTLET LOCATION



Outlet Type	Total Sales	No. of Items	Avg Sales	Avg Rating	Item Visibility
Grocery Store	151.94K	1083	140	3.934	113.57
Supermarket Type1	787.55K	5577	141	3.917	338.65
Supermarket Type2	131.48K	928	142	3.934	56.62
Supermarket Type3	130.71K	935	140	3.914	54.80

1.20M

Total Sales



141

Avg Sales



9K

No. of Items



3.921

Avg Rating



blinkit

India's Last minute App

Filter Panel

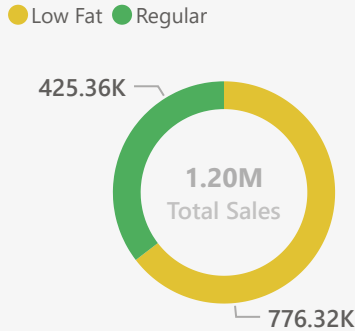
Outlet Location Type
All

Outlet Size
All

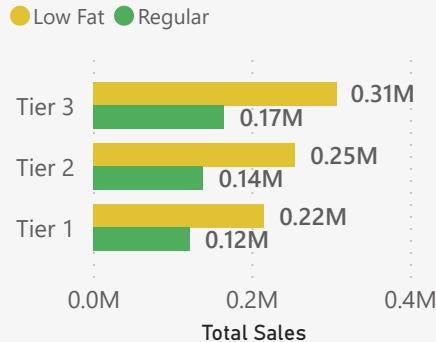
Item Type
All

Clear

FAT CONTENT



FAT BY OUTLET



ITEM TYPE

