



## E-Commerce Website Report

### **Module: PWB**

By: Moonien Murugen & Madarbakus Hussain

To: Mr. Aditya Santokhee

Date: 17/05/21

## INTRODUCTION

As we all know how the covid pandemic has been affecting humans all around the world, we have come up with the idea of promoting safety due to rapid growth of the virus expanding in many countries.

This has been a good opportunity to developers to put in good use their apprenticeship. The idea is simple; it is to create an e-commerce website so as to be able to sell products concerning pandemic-related problems.

## 1. To start with the register page

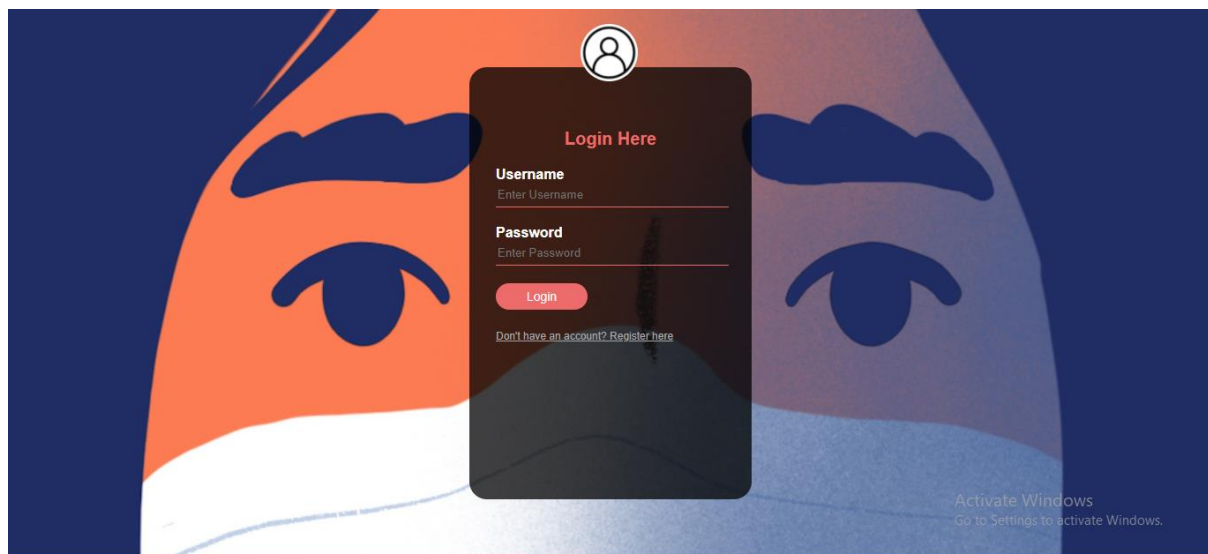


The image shows a registration form titled "Register Here" with a user icon at the top. The form is overlaid on a stylized background of a face with orange and blue features. The form fields are as follows:

- First Name**: Enter First name
- Last Name**: Enter Last name
- Email address**: Enter email address
- Username**: Enter Username
- Password**: Enter Password
- Confirm Password**: Confirm Password

At the bottom of the form is a red "Register" button and a link: "Already have an account? Login here".

## 2. Login page



The image shows a login form titled "Login Here" with a user icon at the top. The form is overlaid on the same stylized face background as the registration page. The form fields are as follows:

- Username**: Enter Username
- Password**: Enter Password

At the bottom of the form is a red "Login" button and a link: "Don't have an account? Register here".

At the bottom right of the page, there is a watermark: "Activate Windows Go to Settings to activate Windows."

These are the Sign up and the login form. The user need to register first before accessing any page on the website. The form gives all its respective errors message for example if the password does not match or username already exists on the database.

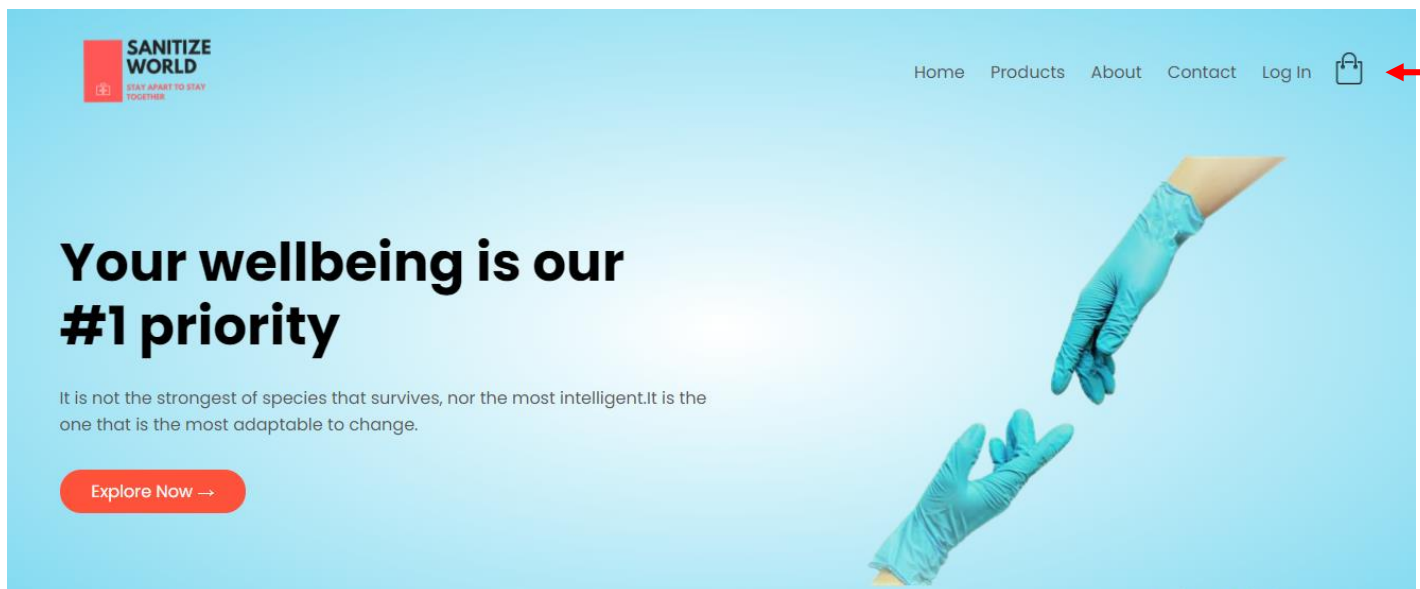
3. The users has been registered in the database with password encrypted.

Options			ID	firstname	lastname	email	username	password			
	Edit		Copy		Delete	0	iven	moonien	ivenmoonienxd@gmail.com	iven022	81dc9bdb52d04dc20036dbd8313ed055
	Edit		Copy		Delete	1	abc	def	abc@def.cc	madar	e10adc3949ba59abbe56e057f20f883e

- This code allows the password to appear encrypted

```
// Finally, register user if there are no errors in the form
if (count($errors) == 0) {
    $password = md5($password_1);//encrypt the password before saving in the database
```

4. This is the homepage known as *index.php*



- This is found in *header.php*

5. On the homepage, we may select a product to review it

### Featured Products



WAPIKE Black Face Masks, 100  
Pcs Black Disposable Face  
Masks  
★★★★★  
Rs 1750



500 units Remask Air Pack  
★★★★★  
Rs 9050



YIBER Disposable Protective  
Coverall  
★★★★★  
Rs 1050



GAUKE Nitrile Disposable  
Gloves, Medium, 3 Mil, 100 pcs,  
Latex-Free  
★★★★★  
Rs 1150

Outcome:



[Home](#) [Products](#) [About](#) [Contact](#) [Account](#)



500  
UNITS

[Home](#) / [masks](#)

## 500 units Remask Air Pack

Rs 9050

1

Add to cart

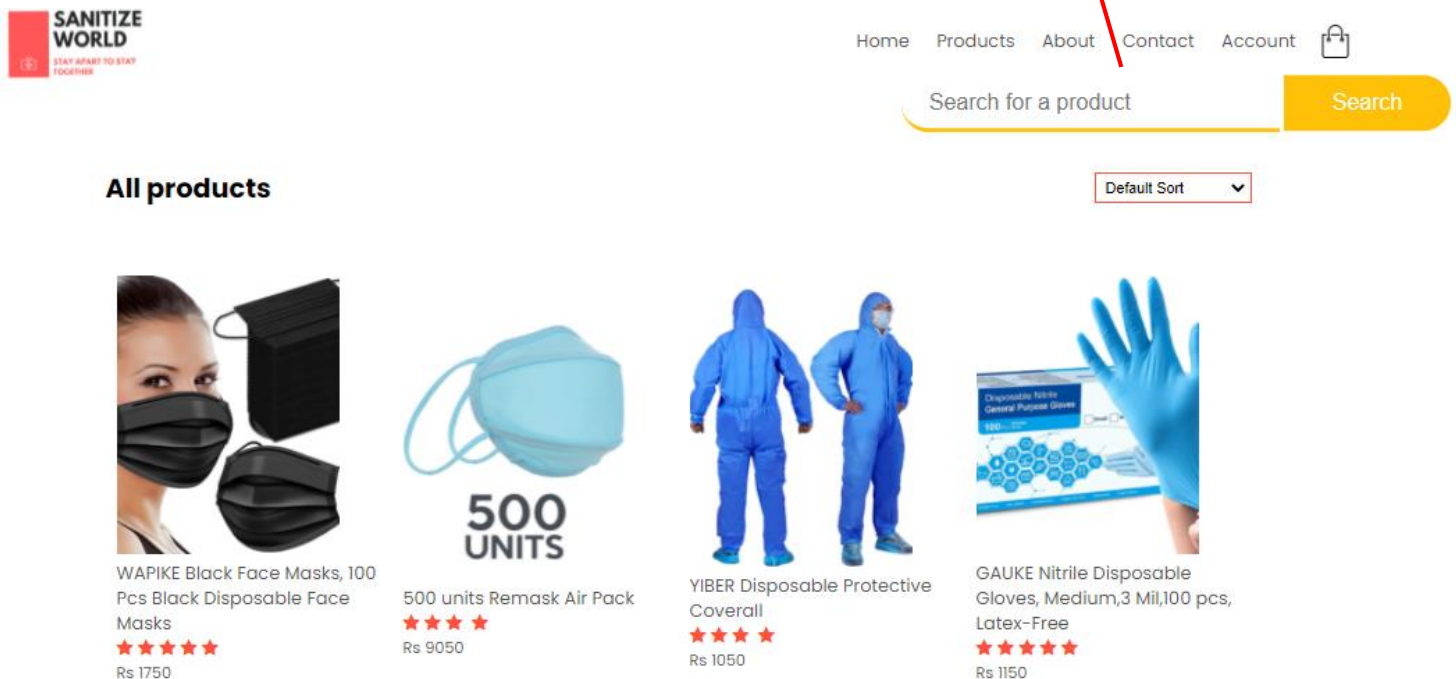
### Product Details

Dense knit polyester with durable hydrophobic treatment (165 g/m<sup>2</sup>) Double sided viscose/polyester absorbent and antibacterial (210 g/m<sup>2</sup>) Higher protection level with nose bridge for perfect fit, Soft elastic ear loops for comfort and ease of wearing

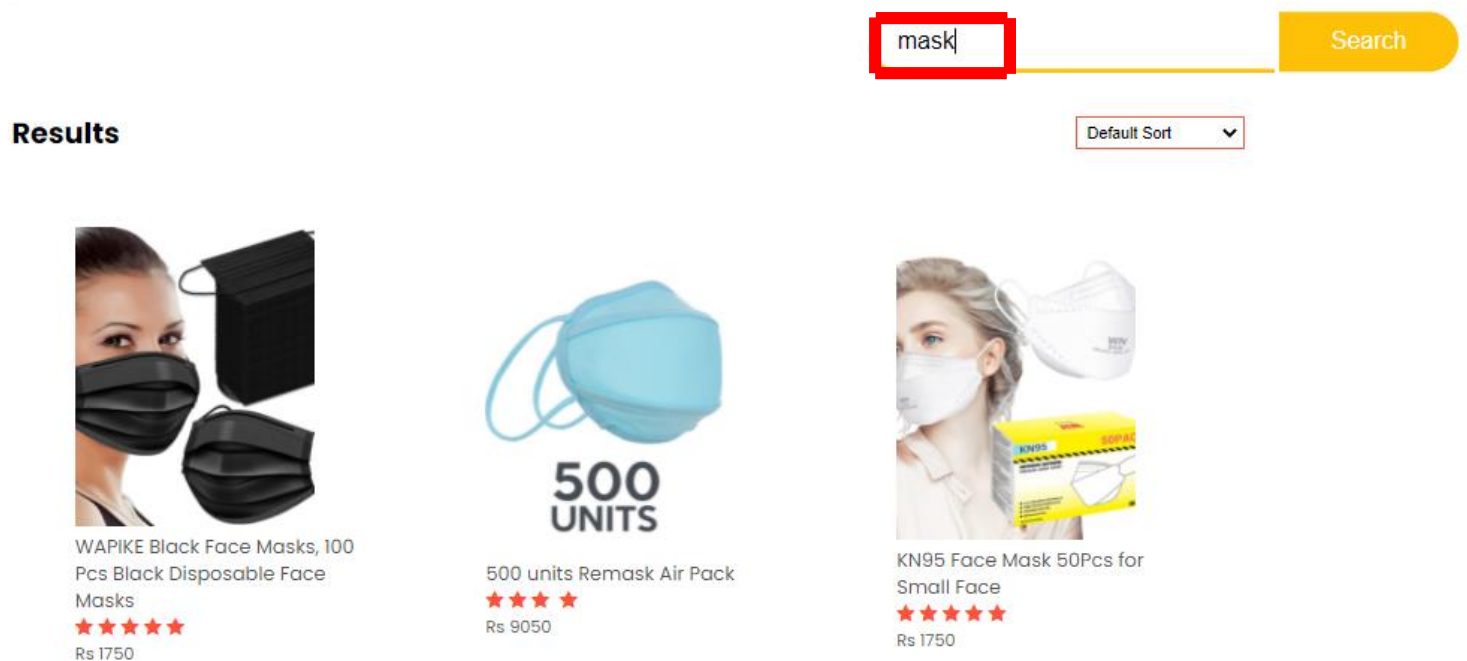
Activate Wi  
[Go to Settings](#)

6. Here on our product page (*product.php*), we have all the items displayed in this page.

A search bar has been added



7. Search bar checked, when inserting keyword 'mask' it searches in all products from the database and find only related products to keyword.



Home / masks

# 500 units Remask Air Pack

Rs 9050

1

Add to cart


8. On clicking on add to cart, at the top of the page on the website it is shown as below.

Product succeslly added ✓

Proceed to checkout →

Go to products page →


9. It is then displayed like this(*cart.php*)

Product	Quantity	Subtotal
 500 units Remask Air Pack Categorie: masks <a href="#">Remove</a>	<input type="text" value="1"/>	9050
Subtotal		9050
<p>Proceed to checkout → Clear Items →</p>		




10. Checkout is then performed on *checkout\_confirm.php*


**Billing Address**

 Full Name


John M. Doe

 Email

john@example.com

 Address

542 W. 15th Street

 City

New York

State

NY

Zip

10001

Zip

10001

☒ Shipping address same as billing

Continue to checkout

**Cart**

500 units Remask Air Pack

Rs 27150

Total

Activate Windows  
Go to Settings to activate Windows.

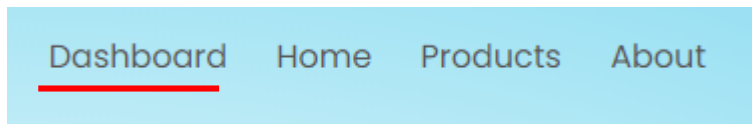
27150



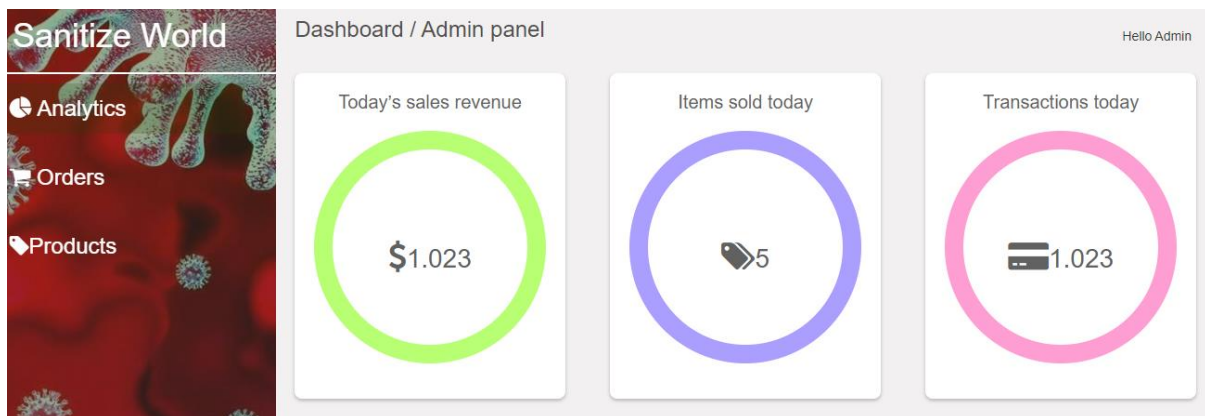
On admin end, it allows the admin to verify data.

In order to let the admin have access to its part on the website where only him/her may have access, he/she must login in on the website with USERNAME: iven022 , PASSWORD: 1234

We allowed one of us to be the admin.



This is a plus for the admin to perform its activity.



**Links:**

<https://www.youtube.com/channel/UCtVM2RthR4aC6o7dzySmExA>

<https://www.youtube.com/watch?v=XNyO6HC9EFY>

<https://www.campcodes.com/projects/php/126/ecommerce/>

<https://www.youtube.com/watch?v=yQimoqo0-7g&t=5s>