

# Credit Card Transaction Report

Q4

Q3

Q2

Q1

week\_start\_date

All

Revenue

57M

Int Ern

8M

Trans Amt

46M

Tot Ct

667K

F

M

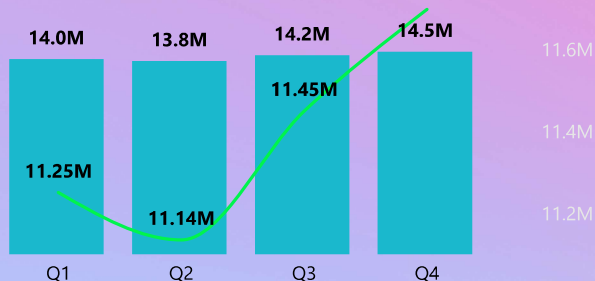
Low

Med

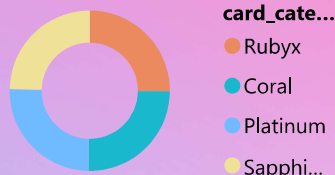
High

## QTR Revenue and Total\_trans\_amt by qtr

Sum of Revenue Sum of total\_trans\_amt

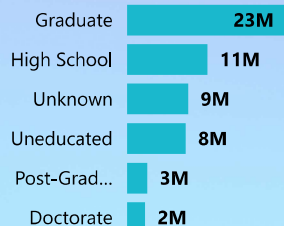


## Average of client\_num by card\_category

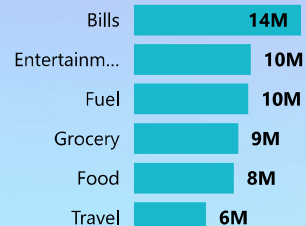


card_category	Sum of Revenue	Sum of total_trans_amt	Sum of interest_earned
Coral	5659109	4647596	821923
Platinum	47188612	37840749	6614173
Rubyx	2533682	2091362	384755
Sapphiro	1135608	953314	161629
Total	56517011	45533021	7982480

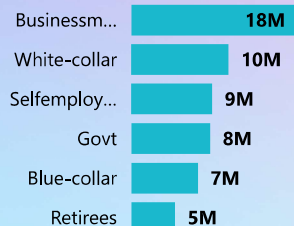
## Sum of Revenue by education\_level




## Sum of Revenue by exp\_type



## Sum of Revenue by customer\_job



## Sum of Revenue by use\_chip



## Sum of Revenue by card\_category

