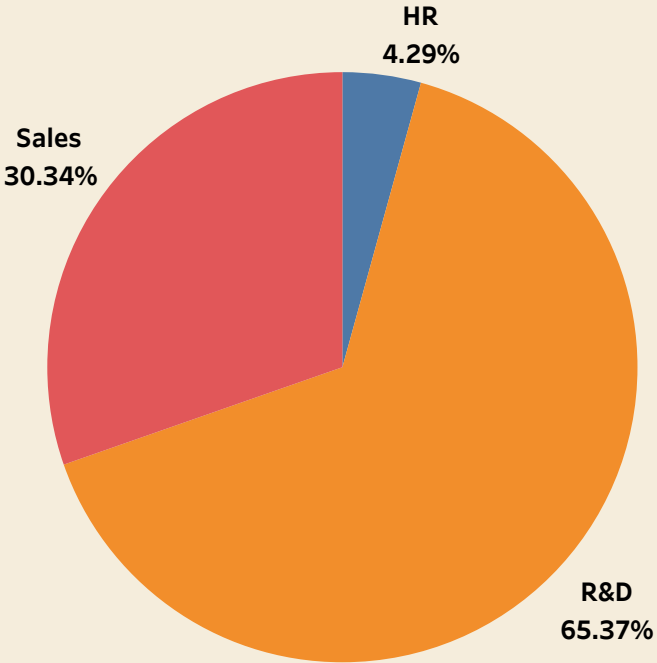



Story 1

R&D Department has the highest no.of attrition rate i.e.65.37% as compared to other departments	The highest no.of employees i.e. are employed at the age of 33	Employees are expected to be satisfied in sales Executive position	Most of the attrition occurs in the field of lif..
---	--	--	--

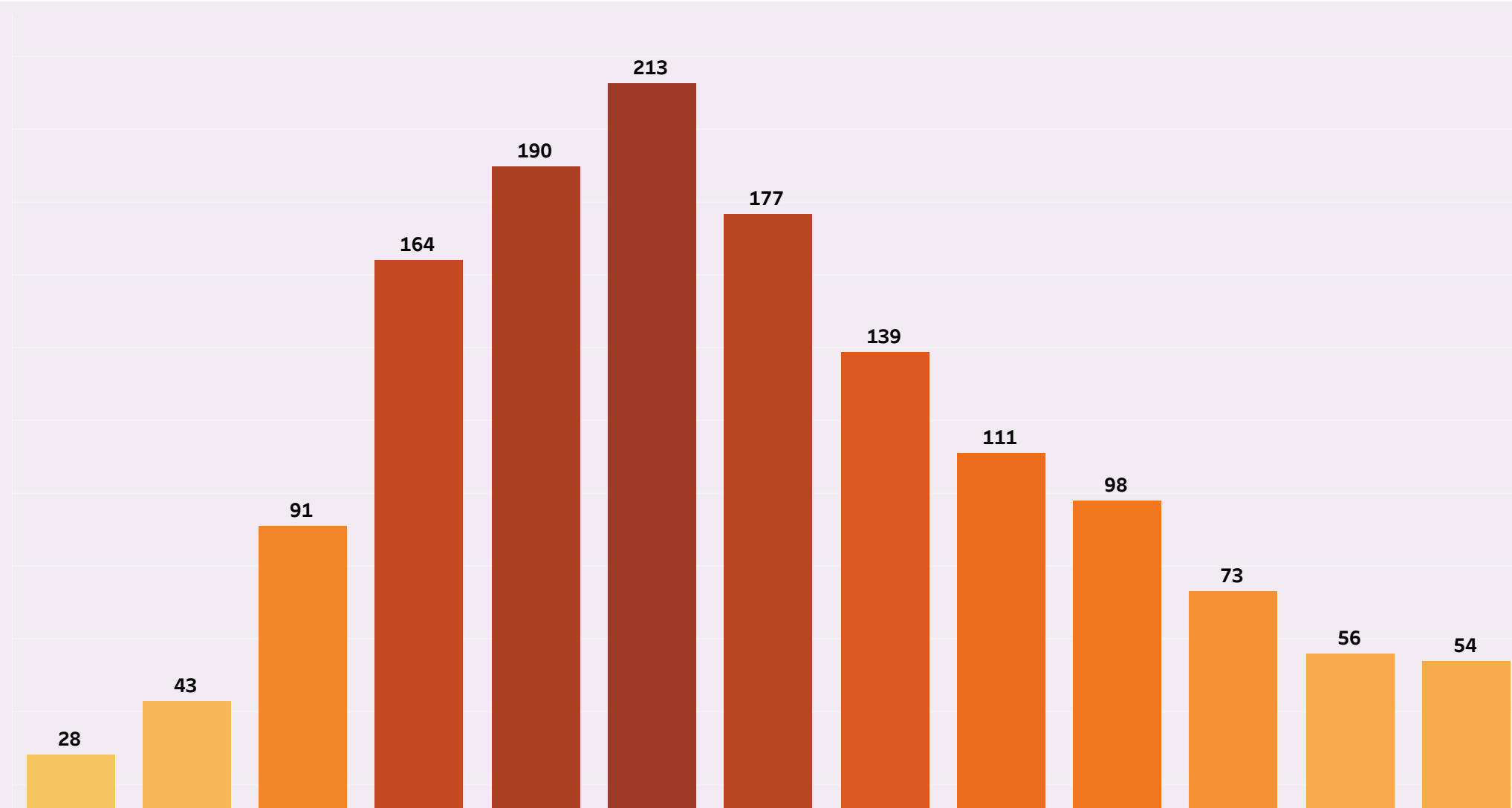


Most of the attrition occurs in the field of life sci..




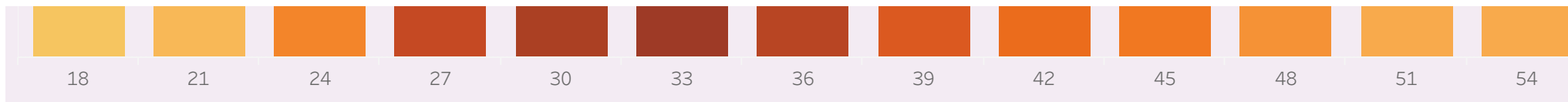
Story 1

R&D Department has the highest no.of attrition rate i.e.65.37% as compared to other departments	The highest no.of employees i.e. are employed at the age of 33	Employees are expected to be satisfied in sales Executive position	Most of the attrition occurs in the field of lif..
---	--	--	--



Most of the
attrition occurs in
the field of life sci..








Story 1

R&D Department has the highest no.of attrition rate i.e.65.37% as compared to other departments	The highest no.of employees i.e. are employed at the age of 33	Employees are expected to be satisfied in sales Executive position	Most of the attrition occurs in the field of lif..
---	--	--	--

	1	2	3	4	Grand
Healthcare Representative	26	19	43	43	
Human Resources	10	16	13	13	
Laboratory Technician	56	48	75	80	
Manager	21	21	27	33	
Manufacturing Director	26	32	49	38	
Research Director	15	16	27	22	
Research Scientist	54	53	90	95	
Sales Executive	69	54	91	112	
Sales Representative	12	21	27	23	

Most of the attrition occurs in the field of life sci..



Healthcare Representative	289	280	442	459	
---------------------------	-----	-----	-----	-----	--

1,470

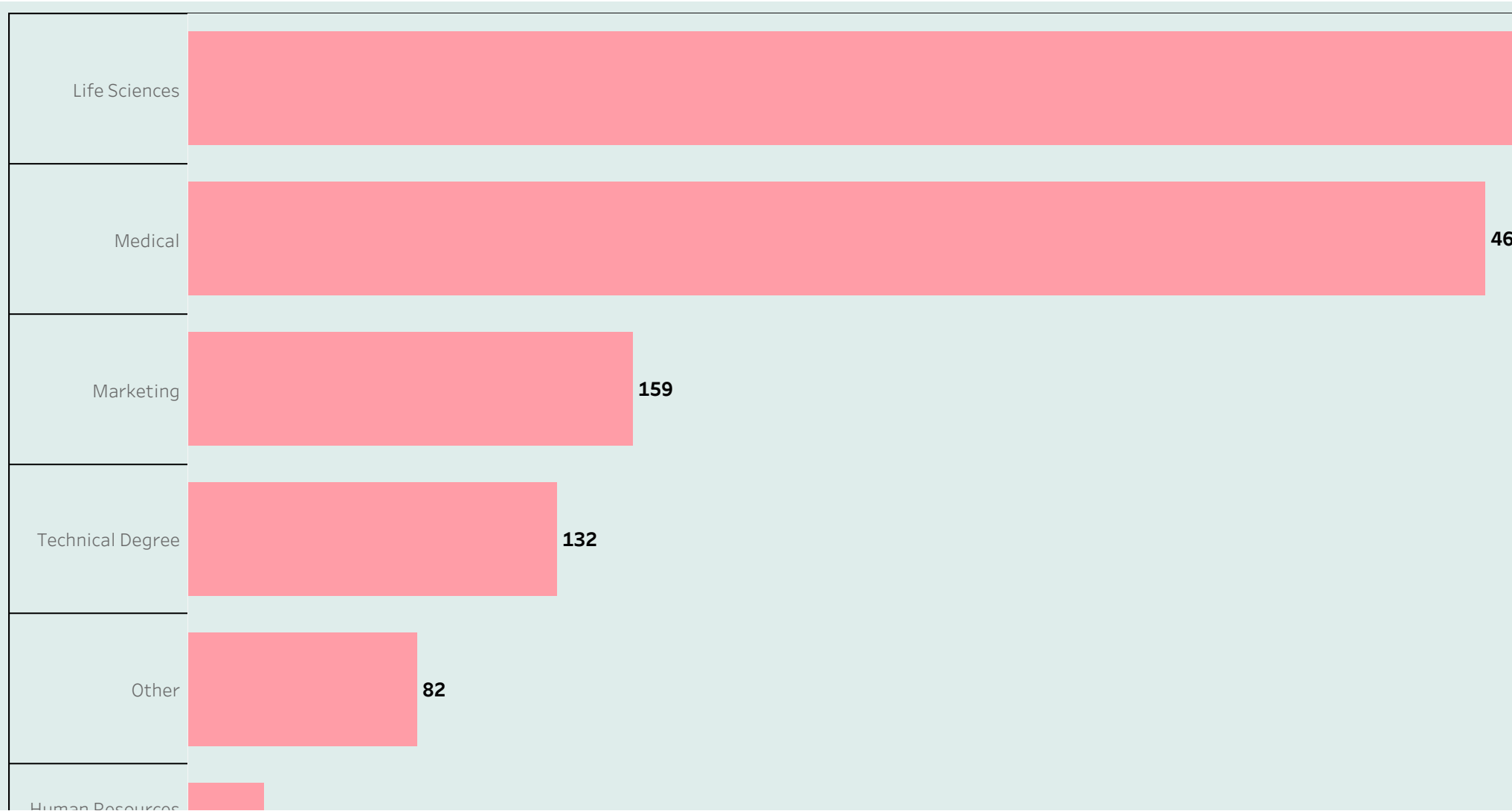
Story 1

R&D Department has the highest no.of attrition rate i.e.65.37% as compared to other departments

The highest no.of employees i.e. are employed at the age of 33

Employees are expected to be satisfied in sales Executive position

Most of the attrition occurs in the field of lif..



Most of the attrition occurs in the field of life sci..



