

PORTFOLIO

ASSIGNMENT OF CSE111

(ORIENTATION TO COMPUTING-1)

COMPUTER SCIENCE AND ENGINEERING

Submitted by

Name: Madhav Bhandari

Registration number: 12514120

Roll No.: 69

Section:K25FD

Submitted to : Dr. Sushil Lekhi



L LOVELY
P ROFESSIONAL
U NIVERSITY

LOVELY PROFESSIONAL UNIVERSITY

DECLARATION

I, Madhav Bhandari, a student of Bachelor of Technology under CSE discipline at Lovely Professional University, Punjab, hereby declare that all the information furnished in this project report is based on my own work and is genuine.

Madhav Bhandari

Registration Number:12514120

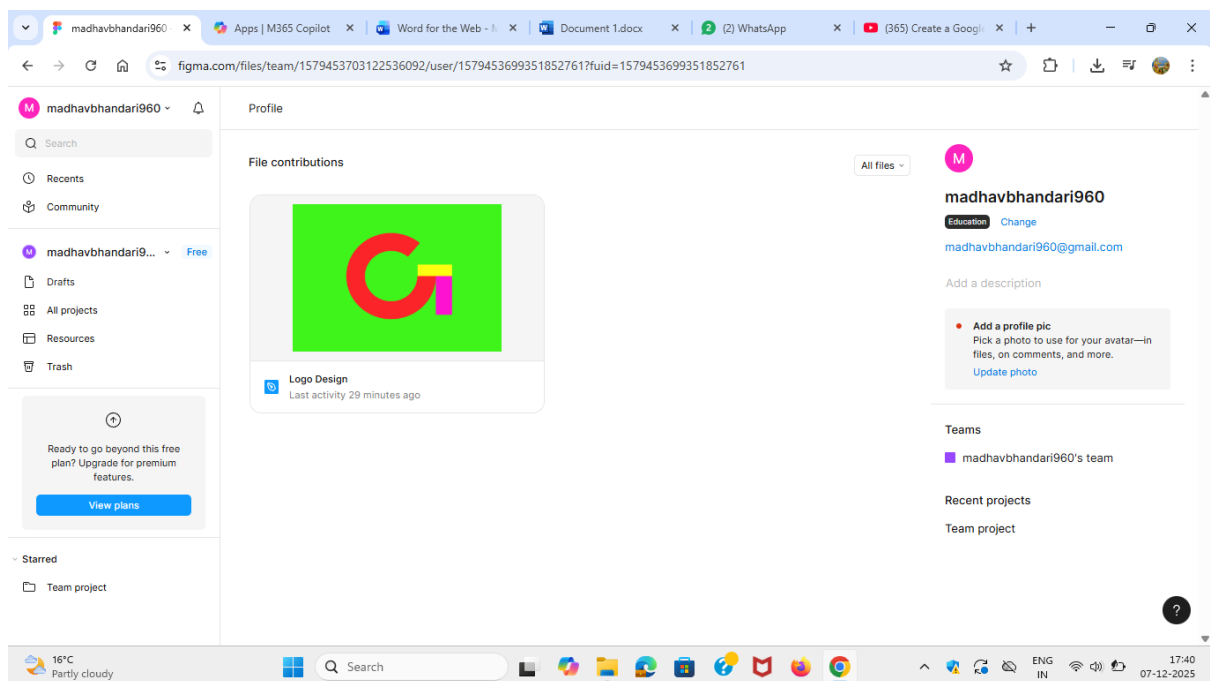
Platforms for profile Creation	Link To student Profile	Screenshot
Figma	https://www.figma.com/files/team/1579453703122536092/user/1579453699351852761?fuid=1579453699351852761 PROJECT WORK	1
Quora	https://www.quora.com/profile/MadhavBhandari	2
StackOverflow	https://stackoverflow.com/users/32013100/madhavbhandari	3
Hacker Rank	https://www.hackerrank.com/profile/madhavbhandari91	4
Hacker Earth	https://www.hackerearth.com/@madhavbhandari960/	5
Geeks For Geeks	https://www.geeksforgeeks.org/profile/madhavbhaicny	6
LinkedIn	https://www.linkedin.com/in/madhav-bhandari-a59016384/	7
GitHub	https://github.com/Madhav319	8
Git		9
CV	https://www.canva.com/design/DAG61SYHplU/kfNldg6S1lH9Ey1Y-QGw5Q/edit?referrer=cv-landing-page	10
MOOC's Done	https://www.mygreatlearning.com/academy/learn-for-free/courses/python-fundamentals-for-beginners	11
Technical Mooc	https://learn.upgrad.com/course/1373	12

Registr ation		


1. FIGMA

Profile:

Figma internal profile with project

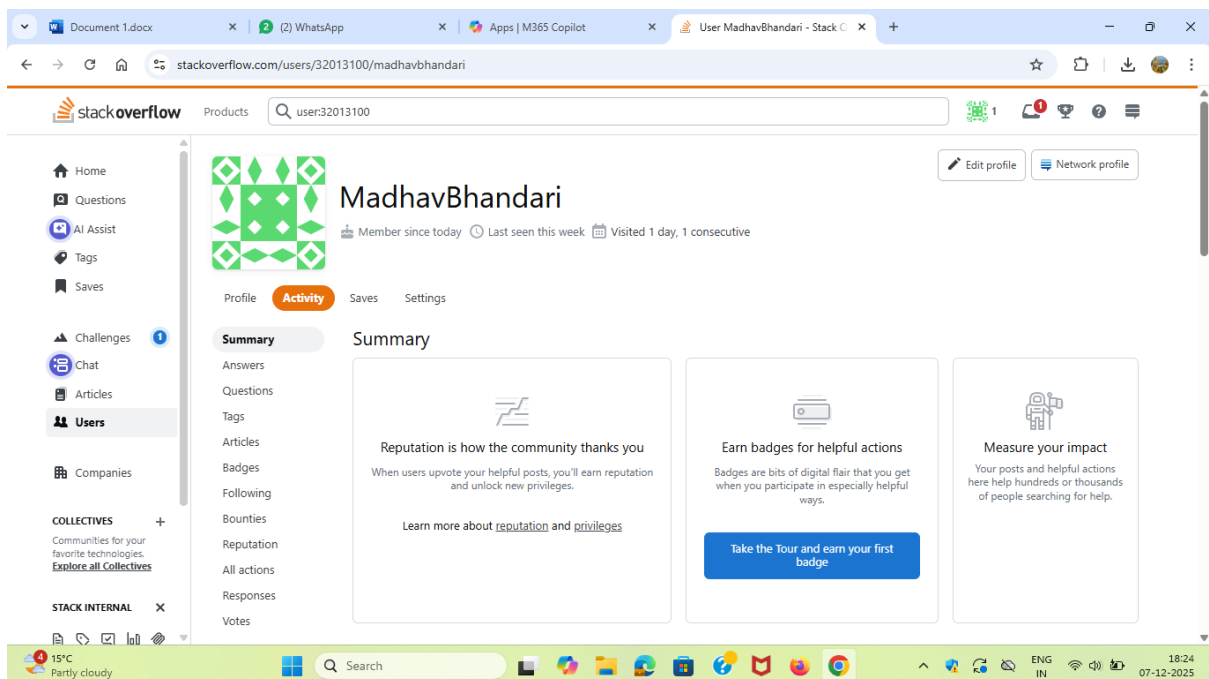


Accomplishment:



2. STACKOVERFLOW :

PROFILE AND ACCOMPLISHMENT:



3.QUORA:

PROFILE :

Document 1.docx

(2) WhatsApp

Apps | M365 Copilot

Quora

MadhavBhandari - Quora


quora.com/profile/MadhavBhandari

Quora

Search Quora

Try Quora+

Add question




MadhavBhandari
Add profile credential
0 followers · 0 following

Write a description about yourself

Profile 0 Answers 0 Questions 0 Posts 0 Followers Following Edits Activity

Profile

Search content


You haven't shared, answered or posted anything yet.

Credentials & Highlights


Add employment credential

Add education credential

Add location credential

Joined December 2025

Knows about


You haven't added any topics yet.

Add topics

15°C
Partly cloudy

Search

ENG
IN

18:28
07-12-2025

Accomplishment:

Raised a question and got a badge:



1
bronze badge

 Informed

4h ago

1 Question

Score

Activity

Report

Views

0 votes 0 answers 13 views

Git command is not returning any value in makefile

linux

bash

git

shell

makefile

asked 16 mins ago

4.Hacker Rank:

Profile:

The screenshot shows a web browser window with multiple tabs open, including 'Document 1.docx', '(2) WhatsApp', 'Apps | M365 Copilot', and 'Madhav Bhandari - madhavbha'. The address bar shows the URL 'hackerrank.com/profile/madhavbhandari91'. The HackerRank website header includes the logo, navigation links 'Prepare', 'Certify', and 'Compete', a search bar, and user icons. The profile page for 'Madhav Bhandari' (username @madhavbhandari91) is displayed. It features a profile card with a placeholder image and a 'Complete your profile' section showing '0%' completion. Below this are sections for 'Personal Information' (email: madhavbhandari960@gmail.com, location: India), 'My Badges' (no badges yet), 'My Certifications' (no certificates yet), 'My Resume' (+ Add Resume), and 'Work Experience' (+ Add Work Experience). The Windows taskbar at the bottom shows the date as 07-12-2025 and time as 18:37.

HackerRank | Prepare Certify Compete

Search

Madhav Bhandari 🇮🇳
@madhavbhandari91

Complete your profile

Add your missing details →
This data will be helpful to auto-fill your job applications

0%

My Badges
You have not unlocked any badges yet. [Get Badges](#)

My Certifications
You have not earned any certificates yet. [Get Certified](#)

My Resume
Add your resume here [+ Add Resume](#)

Work Experience
Add your work experience here [+ Add Work Experience](#)

15°C Partly cloudy

Search

ENG IN

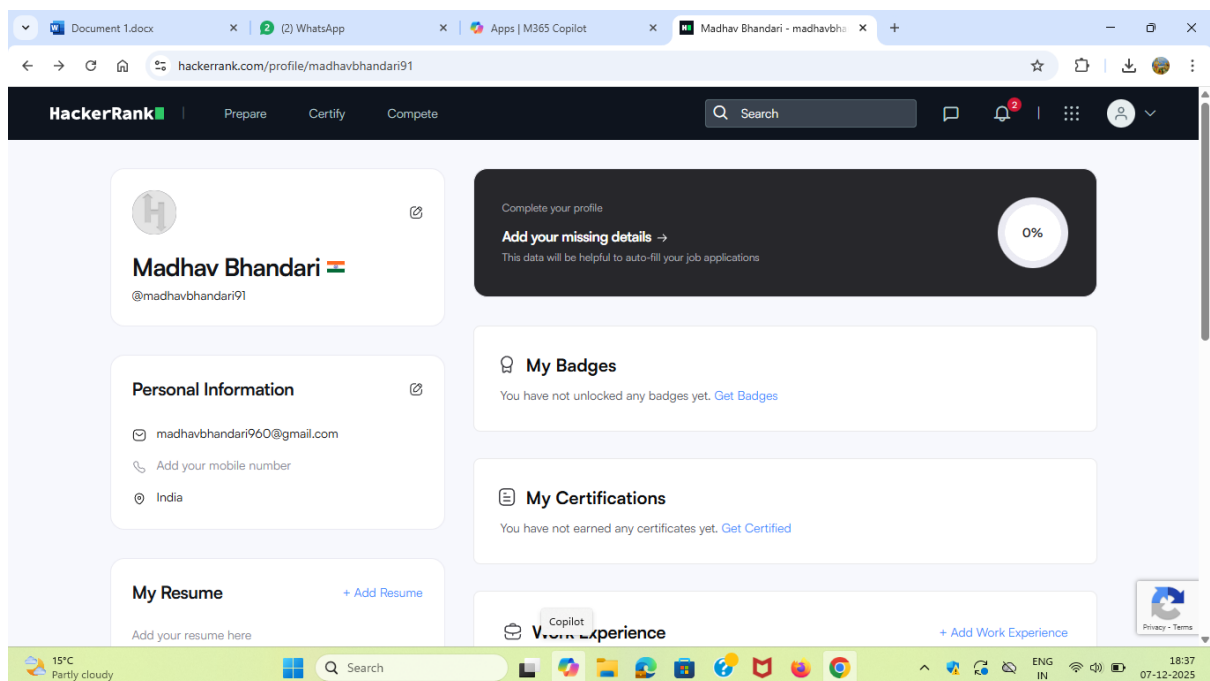
18:37
07-12-2025

Accomplishment:

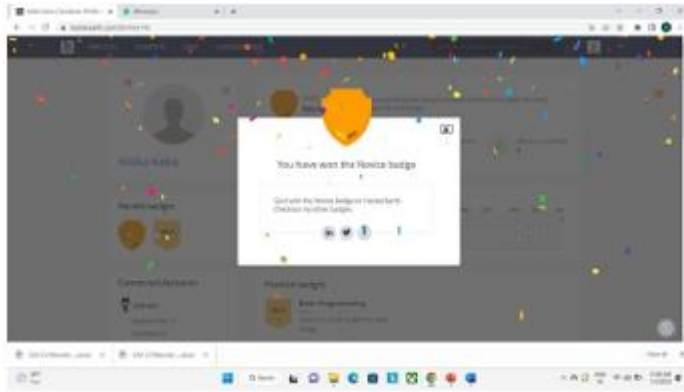


5.Hacker Earth:

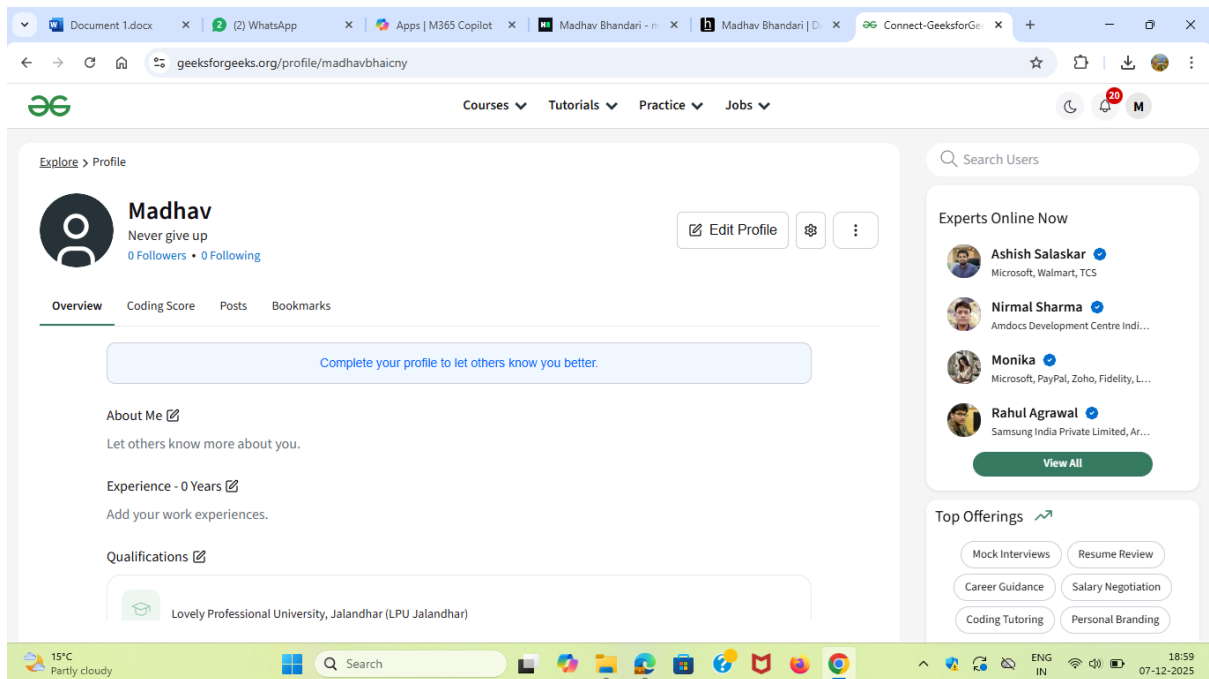
PROFILE:



ACCOMPLISHMENT:



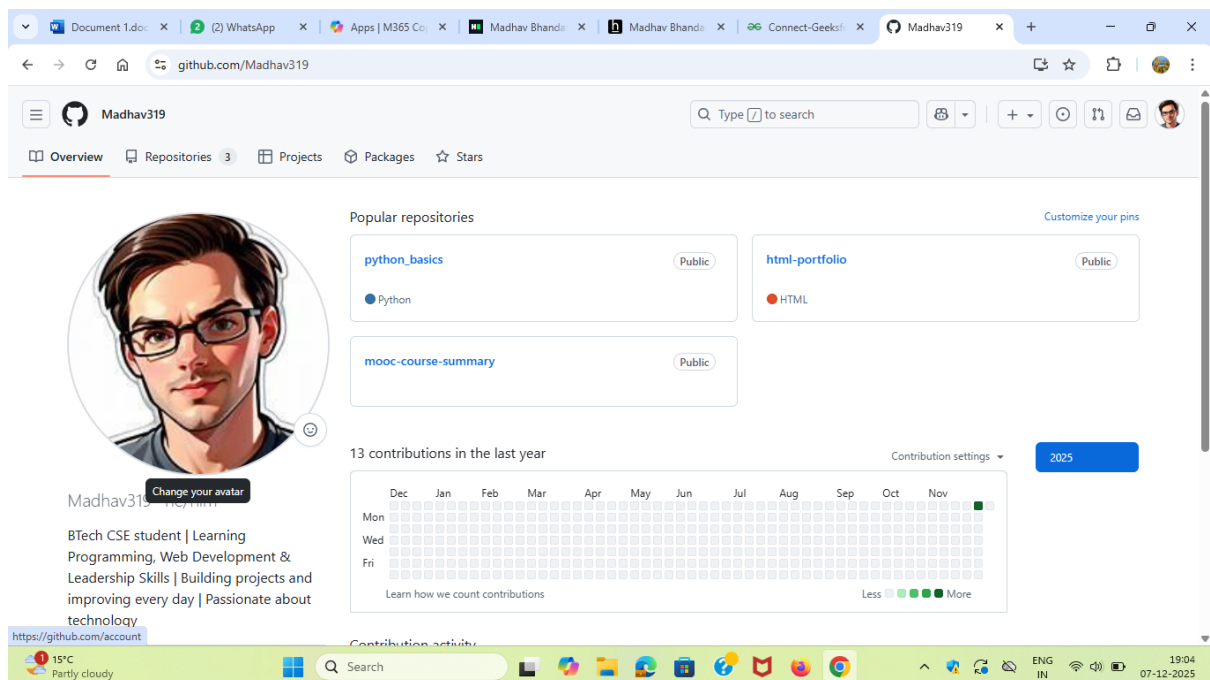
6.GEEKS FOR GEEKS: PROFILE:



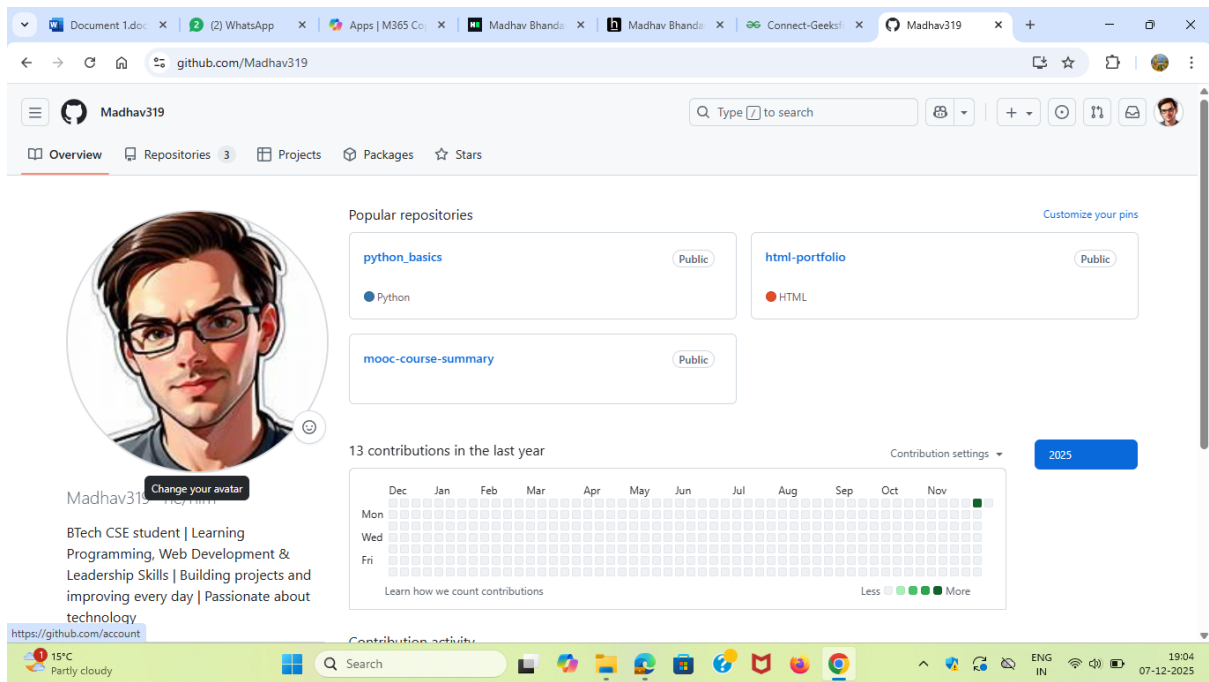
ACCOMPLISHMENT:



7.GITHUB: PROFILE:



ACCOMPLISHMENT:



8.GIT:

ACCOMPLISHMENT:

Created a repository and committed a file a in it.

```
Madhav@C:\Users\Madhav> git init
Initialized empty Git repository in C:\Users\Madhav\.git\

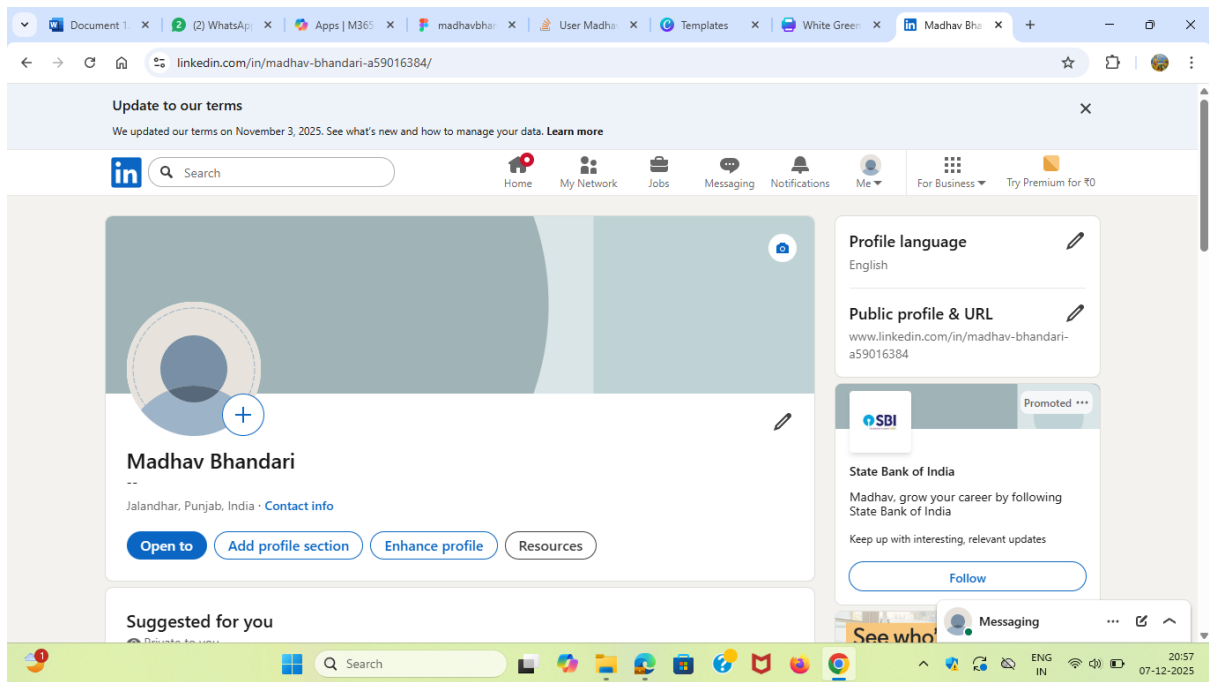
Madhav@C:\Users\Madhav> echo a > a.txt
Madhav@C:\Users\Madhav> git add a.txt
Madhav@C:\Users\Madhav> git commit -m "Initial commit"
[main (root-commit) 1b1a1a1] 1 file changed, 1 insertion(+)
 create file mode 100644
 commit a.txt
```

9.CV:



10.LINKEDIN

PROFILE AND ACCOMPLISHMENT:



11.MOOCs Completed



12. TECHNICAL MOOC REGISTRATION LINK

<https://learn.upgrad.com/course/1373>

