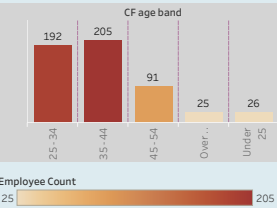


HR DASHBOARD

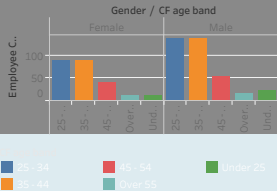
KPI

Employee Count	attrition count	ATTRITION RATE	ACTIVE EMPLOYEE	Avg. Age
1,470	237	16.2%	1,233	#####

NO OF EMPLOYEE BY AGE GROUP



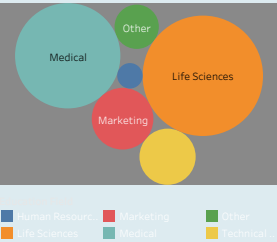
ATTRITION RATE BY GENDER FOR DIFFERENT AGE GROUP



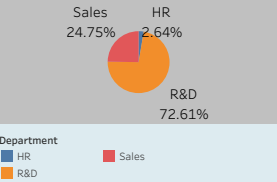
JOB SATISFACTION RATING



EDUCATION FIELD WISE ATTRITION



EMPLOYEE COUNT WISE ATTRITION



ATTRITION BY GENDER

