

FLIPKART MOBILE SALES ANALYSIS

752

TOTAL NO.OF PRODUCTS

2350

MINIMUM SELLING PRICE

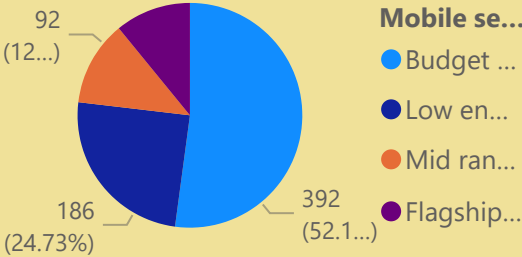
24.94K

AVERAGE SELLING PRICE

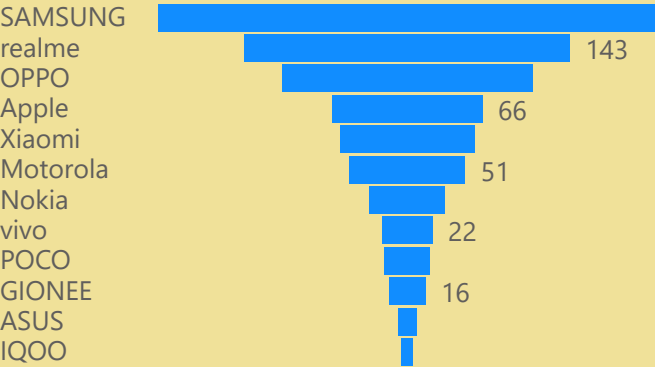
158K

HIGHEST SELLING PRICE

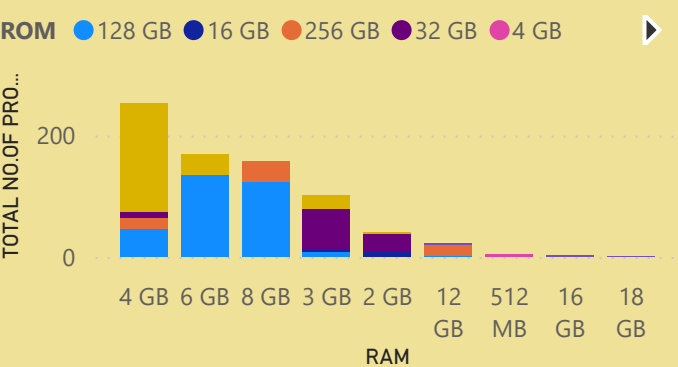
TOTAL NO.OF PRODUCTS by Mobile segment



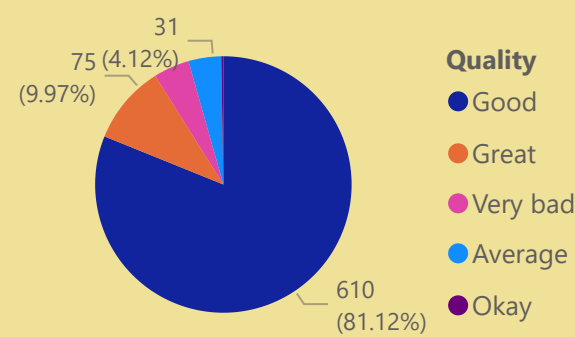
TOTAL NO.OF PRODUCTS by Brand



TOTAL NO.OF PRODUCTS by RAM and ROM



TOTAL NO.OF PRODUCTS by Quality



Brand	Budget mobiles	Flagship mobiles	Low end mobiles	Mid range mobiles	Total
Apple		43		23	66
ASUS	1	3		4	8
GIONEE			16		16
IQOO				5	5
Motorola	24	4	23		51
Nokia	14		19		33
OPPO	71		25	14	110
POCO	9		11		20
realme	80		57	6	143
SAMSUNG	135	31	24	29	219
vivo	16			6	22
Total	392	82	186	92	752

Brand	Average	Good	Great	Okay	Very bad	Total
Apple			66			66
ASUS		6			2	8
GIONEE	6	8		2		16
IQOO		5				5
Motorola	4	45			2	51
Nokia	13	20				33
OPPO		106			4	110
POCO		20				20
realme		125			18	143
SAMSUNG	8	198	9		4	219
vivo		22				22
Total	31	610	75	2	34	752

MINIMUM SELLING PRICE by Brand

