



Ecommerce Sales Report

Total Profit

1.47M

Total Quantity

178K

Year

Select all

2011

2012

2013

2014

Total Sales

12.64M

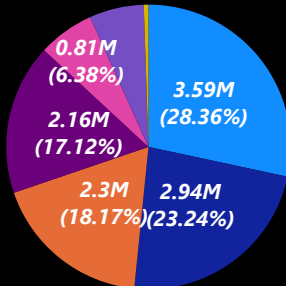
Total Shipping Cost

1.35M

Sales by Market

Market

- APAC
- EU
- US
- LATAM
- EMEA
- Africa



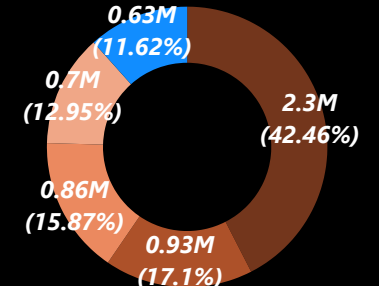
Regionwise Sales



Sales by Country

Country

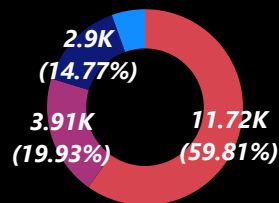
- United States
- Australia
- France
- China
- Germany



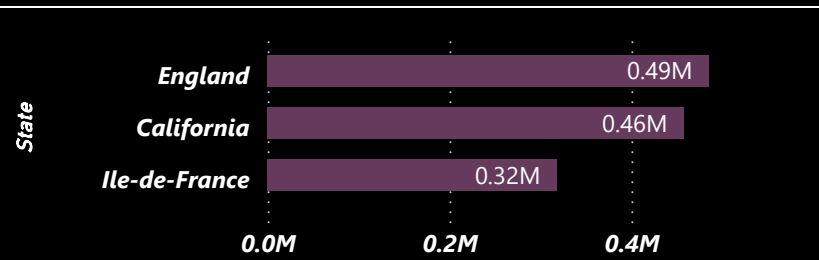
Percentage of Shipping based on ship mode

Country

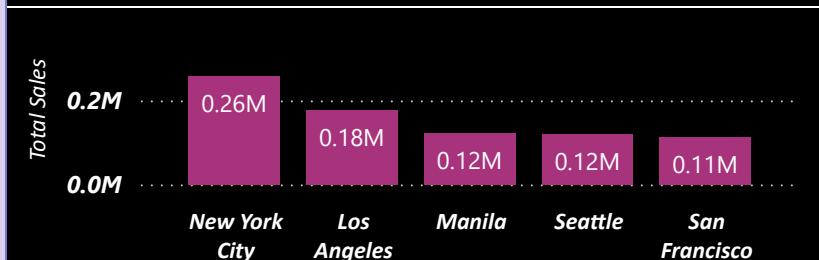
- Standard Class
- Second Class
- First Class
- Same Day



Top 5 States by Sales



Top 5 Cities by Sales



Next

Market	Sum of Sales
Africa	7,83,773.21
APAC	35,85,744.13
Canada	66,928.17
EMEA	8,06,161.31
EU	29,38,089.06
LATAM	21,64,605.17
US	22,97,200.86
Total	1,26,42,501.91

Region	Sum of Sales
Africa	7,83,773.21
Canada	66,928.17
Caribbean	3,24,280.86
Central	28,22,302.52
Total	1,26,42,501.91

City	Sum of Sales
Aachen	3,803.15
Aalen	979.70
Aalst	387.33
Aba	1,064.12
Abadan	1,354.95
Abakaliki	34.33
Abbeville	217.83
Abbotsford	295.74
Abeokuta	106.76
Aberdeen	1,573.35
Abha	1,603.50
Abidjan	16,191.72
Abilene	1.39
Abreu e Lima	928.26
Abu Kabir	486.54
Total	1,26,42,501.91

Country
Afghanistan
Albania
Algeria
Angola
Argentina
Armenia
Australia
Austria
Azerbaijan
Bahrain
Bangladesh
Barbados
Belarus
Belgium
Benin
Total

State	Sum of Sales
Abia	1,064.12
Abruzzi	6,723.75
Abuja Capital Territory	38.02
Aceh	337.51
Acre	701.98
Ad Dawhah	6,049.80
Adamaoua	774.09
Adamawa	186.11
Adana	5,463.72
Adiyaman	502.50
Afyonkarahisar	43.10
Aichi	1,596.72
'Ajman	209.99
Aksaray	110.20
Akwa Ibom	281.40
Total	1,26,42,501.91

