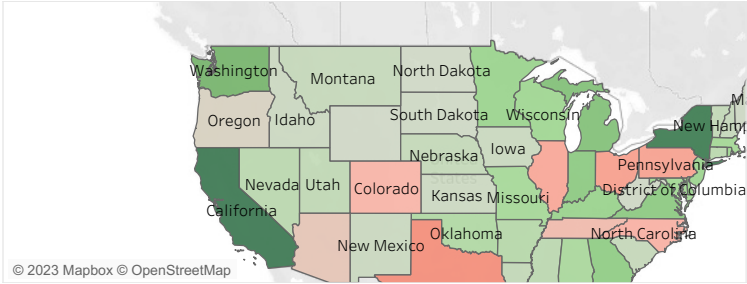
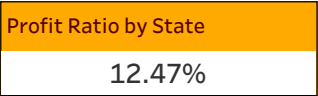
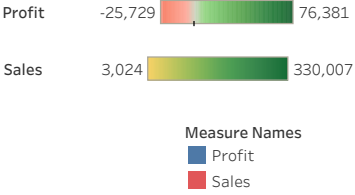


Superstore Data Sales and Profit Analysis by State



Discount	
Category	
Furniture	368.9
Office Supplies	947.8
Technology	244.4



Category	Sub-Catego..		
Technology	Phones	3,289	3,289
	Machines		
	Accessories	2,976	
	Copiers		234
Furniture	Chairs	2,356	2,356
	Tables		
	Bookcases		3,563
	Furnishings		
Office Supplies	Storage	3,158	
	Binders		5,974
	Appliances	1,729	
	Paper		5,178
	Supplies		647
	Art	3,000	3,000
	Envelopes		
	Labels	1,400	1,400
	Fasteners		

